# IN THE UNITED STATES DISTRICT COURT FOR THE NORTHERN DISTRICT OF ILLINOIS EASTERN DIVISION

THE UNIVERSITY OF ILLINOIS FOUNDATION.

Plaintiff and
Counterclaim Defendant.

- v 
BLONDER-TONGUE LABORATORIES, INC.,

Defendant and
Counterclaimant.

- v 
JFD ELECTRONICS CORPORATION,

Counterclaim Defendant.

BRIEF OF DEFENDANT AND COUNTERCLAIMANT, BLONDER-TONGUE LABORATORIES, INC., IN SUPPORT OF COUNTS I, II AND III OF ITS COUNTERCLAIM

# INDEX

			Page
INT	RODUCTION - THE PARTIES AND ISSUES		1
	RODUCTORY SUMMARY OF THE ACTS OF UNFAIR PETITION AND ANTITRUST VIOLATION		3
1.	THE JFD ADVERTISING CAMPAIGN	•	6
	The LPV Was Not Developed By The University; And JFD Knew This	•	8
	The Advertised LPV-11 And Related Antennas Were Not Covered By the Patents Listed Thereunder And JFD Knew This Fact		11
	The Log Periodic Formula Was Not The Monopoly of JFD or The University, And JFD Knew This	•	12
	False Technical Claims	•	13
	Summary As to JFD Advertising Campaign	٠.,	15
2.	THE JFD-FOUNDATION LITIGATION AND NEWS RELEASE CAMPAIGN		16
•	Summary As To The Litigation Campaign	•	21
3.	THE JFD PATENT MIS-MARKING CAMPAIGN		22
4.	THE PROCURING OF THE MAYES AND CARREL PATENT	•	22
5.	JFD CAMPAIGN TO RAID KEY BT PERSONNEL	•	26
6.	THE JFD CAMPAIGN TO FORCE CUSTOMERS TO PURCHASE FROM JFD	•	30
	The Foundation Is Not A Mere Licensor	•	33
	Summary Of The Law	• •	37
	Unfair Competition		38

Mr. Isaac S. Blonder Blonder-Tongue Laboratories, Inc. 9 Alling Street Newark, New Jersey 07102

Dear Ike:

Trust you received a copy of our reply brief in the University of Illinois-JFD appeal.

The hearing before the Court of Appeals in Chicago will be on April 10th. Do you wish to attend?

We hope to get to Newark next week and will call re a suitable day. Meantime, in answer to your letter of March 17, we might wish to consider a modification of the employee agreement, particularly in view of the relatively new New Jersey trade secret criminal statute which we have previously discussed, and which is one of many items we should review.

Cordially, RINES AND RINES

RHR/MN

cc: B.H.Tongue

Robert H. Rines



# BLONDER TONGUE LABORATORIES INC.

9 ALLING STREET, NEWARK, NEW JERSEY 07102 • (201) 622-8151

March 17, 1969

Robert Rines, Esquire Rines and Rines 10 Post Office Square Boston, Mass. 02109

Dear Bob;

After you have read the enclosed article, please let me know if you think we should change our employee's employment agreement.

Sincerely,


Isaac S. Blonder

ISB/jg Enc. RECEIVED

MAR 1 8 1969

RINES AND RINES

NO. TEN POST OFFICE SQUARE, BOSTON



Front Blooder

technical man

Increased legislative protection and favorable court judgments are not sufficient to keep trade secrets from being misappropriated Corporate programs that include early legal consultation be instituted to prevent such transgressions

Charles M. C

The present scientific and technical world is one of complexity, magnitude, and rapid growth. In the face of such soaring progress, one subject has grown increasingly important and yet has remained somewhat of a mystery to people in the scientific and engineering communitythat of "trade secrets." Although, as a general rule, these people have some working knowledge and familiarity with the patent laws, there is nevertheless an overall lack of understanding regarding the rights, obligations, and liabilities arising from the laws as applied to trade secrets. With the fluidity of the employment market and the rise in litigation concerning this area, it is therefore mperative that members of the community gain an inderstanding of these concepts. This article is intended to bridge some of the gap between trade secrets and the technical man.

What is a "trade secret"? Unfortunately, this is not a term that can be readily and explicitly defined. In broad terms, a trade secret has been defined by the courts as any business method, manufacturing process, formula, pattern, device, invention, improvement, design, or compilation of information that is used in a company's business and provides a competitive advantage. Novelty and inventionprerequisites for patent protection—are not necessary elements for a trade secret. On the other hand, a trade secret may be a patentable item. If it is patented, however, it can no longer be considered a trade secret, since secrecy is an essential element of this term. Moreover, ideas, processes, devices, etc., that are generally known to the public or within an industry cannot qualify as trade secrets. Thus, secrecy forms the dividing line between a trade secret and information or material in the public domain; and such a

IEEE spectrum february 1969

division cannot be bridged by merely disclosing the secret to employees or others in confidence.

Although people in the scientific and technical community have some working knowledge or familiarity with the patent laws, it may be helpful to review briefly the purpose and scope of our patent system so that a clear understanding exists as to the differences between seeking patent protection and maintaining a trade secret. The Constitution of the United States gives Congress the power to enact laws relating to patents in article 1, section 8, which reads: "Congress shall have power . . . to promote the progress of science and useful arts, by securing, for limited times to authors and inventors, the exclusive right to their respective writings and discoveries."

A patent only grants the applicant the right to exclude others from making, using, or selling the patented invention. The rights granted by a patent are given by the government in exchange for public disclosure. Such public disclosure is intended to promote the progress of "science and useful arts."

On the other hand, the one purpose of a trade secret is secrecy, and thus nondisclosure. It follows that trade secrets are not intended to promote the progress of science and useful arts, and that the patent system evolved as a motivation for public disclosure as opposed to maintenance of a trade secret.


Because a trade secret may be a patentable item, a difficult decision must often be made as to whether an item should be maintained as a trade secret or should be patented. This is particularly true regarding manufacturing processes or formulas because of the difficulty of policing patents relative thereto. This policing problem must be balanced against the possibility that the trade secret will be broken legally. If another party should independently stumble upon a trade secret, such a party is free to use or disclose the secret. For example, a trade secret may relate to the ingredients used in a product, and another party may legally break the trade secret by ascertaining the ingredients through chemical analysis.

The period of protection must also be carefully weighed in such a decision. Under the patent laws, the recipient of a patent is granted the right to a monopoly for a period of 17 years. On the other hand, a trade secret is effective as long as it is maintained a secret. It is apparent that trade secrets are playing a greater and greater role in our present technological society.

A classic example of the importance of trade secrets may be found in the closely guarded formula and process for Coca-Cola. This is one of the most well-protected secrets in existence today and has undoubtedly played an important part in the prosperity of the Coca-Cola Company. Hundreds of thousands of dollars have been spent by others in an attempt to legally break this secret—with no success. If the formula and process for Coke had been patented, they would be in the public domain today. However, because they have been maintained as trade secrets, the Coca-Cola Company has continued to maintain its competitive advantage.

#### Laws

In general, the protection granted trade secrets has arisen out of common law and equity, not out of statutory provisions. The basis, apart from breach of contract when a contractual relationship exists, has been in the form of an abuse of confidence or an impropriety relating to procurement. In the technological area, a confidential or fiduciary



relationship that exists between the technical man and his employer parallels that, for example, of the attorney-client relationship. The development of the law of trade secrets has resulted from a balancing of two conflicting elements: (1) protecting the owner of information, which is obtained through ingenuity, employee effort, and the employer's expenditure of time and money, and (2) favoring free competition by allowing an employee to use skills learned during an employment for the benefit of himself and society in general. The trade secrets law seeks to enforce increasingly high standards of fairness and commercial morality.

In recent times, various laws relating to trade secrets have been enacted or proposed. A number of states have enacted or modified criminal statutes relating to the wrongful taking or appropriation of property so that such types of corporation property as trade secrets are included. These states now include Arkansas, California, Colorado, Illinois, Maine, Massachusetts, Nebraska, New Hampshire, New Jersey, Pennsylvania, and Tennessee.

An indication of the typical scope of protection granted under such laws may be seen by referring to the law in Illinois. The term "property" is defined in section 15-1, article 15, chapter 38 (Criminal Law and Procedure), of the Illinois Revised Statutes as follows:

As used in this Part C, "property" means anything of value. Property includes real estate, money, commercial instruments, admission or transportation tickets, written instruments representing or embodying rights concerning anything of value, labor or services, or otherwise of value to the owner; things growing on, affixed to any building; electricity, gas and water; birds, animals and fish, which ordinarily are kept in a

state of confinement; food and drink; samples, cultures, micro-organisms, specimens, records, recordings, documents, blueprints, drawings, maps, and whole or partial copies, descriptions, photographs, prototypes or models thereof, or any other articles, materials, devices, subtances and whole or partial copies, descriptions, photographs, prototypes, or models thereof which constitute, represent, evidence, reflect or record a secret scientific, technical, merchandising, production or management information, design, process, procedure, formula, invention, or improvement. [Italics mine.]

The penalty in Illinois for theft of such property is broken into several categories. If the value does not exceed \$150, a convicted person (for his first conviction) can be fined up to \$500 or imprisoned in a penal institution other than the penitentiary up to one year, or both. For subsequent convictions, he can be imprisoned in the penitentiary from one to five years.

If the property value exceeds \$150, the convicted person can be imprisoned in the penitentiary from one to ten years. Whether this statute and other similar statutes will be limited in scope to "tangible property" is open to judicial interpretation. It is believed, however, that in most instances it has been the legislative intent to cover trade secrets per se. Moreover, it is apparent that the legislatures of various states have put teeth into the law regarding corporate property such as trade secrets in an effort to stop their everincreasing misappropriation.

Since these statutes are relatively new, it is too early to determine their effectiveness and general desirability or undesirability. Strong interest has been expressed, however, in the protection of research and development through the implementation and enforcement of such criminal statutes. On the other hand, concern has also been expressed regarding the negative effects that might arise out of these statutes. These effects include, for example, the restraint of free flow of employment. Members of the legal profession are watching this area closely to permit the proper evaluation of the effectiveness of the statutes.

From time to time, attempts have also been made to promote federal legislation providing criminal sanctions for the interstate or foreign transportation of wrongfully appropriated trade secrets. One such attempt arose several years ago under the National Stolen Property Act after the indictment of seven people by a federal grand jury in a case involving a breach of a confidential relationship. As a result, a bill was introduced in the House of Representatives, but failed to pass. To date, there exists no such federal legislation.

In the case just cited (American Cyanamid Company vs. Fox, 1963), Fox, a former employee of Cyanamid, was convicted of masterminding a conspiracy to unlawfully appropriate pharmaceutical trade secrets of the Lederle Laboratories Division of American Cyanamid and sell them to companies in Italy and in other countries that do not provide pharmaceutical patent protection. The Act under which the indictments were granted only covered theft of "tangible goods" and, interestingly enough, was primarily aimed at cattle rustling!

# hts and obligations

The rights and obligations of the technical man in relation to both his former and his present employer will now be explored. The technical man is generally free to use all of his general skill, knowledge, and experience to successfully complete a job, even if this ability were acquired while working for a former employer. He cannot be denied this right. Conversely, the technical man is under a confidential-relationship obligation to his former employer not to use, disclose, or induce others to use his former employer's trade secrets. He may even be enjoined from using, disclosing, or inducing others to use such trade secrets. At the same time, the technical man is under a similar obligation to his present employer not to use, disclose, or induce others to use in any unauthorized manner the trade secrets of his present employer.

Additionally, there is an obligation to the technical man's present employer not to disclose trade secrets of former employers, nor to induce his present employer to use such trade secrets.

In many instances, a fine distinction exists between what constitutes a trade secret and what constitutes general skill, knowledge, and experience. Such situations can often lead to litigation. This problem is amplified by the fluidity of today's technical labor force, which has resulted in an interplay of technical employees between competitors. Even though the burden is on the employer to prove that a trade secret does, in fact, exist and that an employee has breached a confidential relationship, the employee should not toss caution to the winds. Rather, when changing positions, he should take care to fulfill his confidential-relationship obligations while working within his general skill, knowledge, and experience. When questions or doubt arise, corporate legal counsel should be sought regarding clarification and guidance.

It is clearly established in law that an injunction may be obtained to stop misappropriation of trade secrets. As a general rule, though, there is no way of obtaining an injunction against unauthorized disclosure of trade secrets before such a disclosure occurs. An exception does arise when the court is convinced by the evidence and surrounding circumstances that an intent to misappropriate exists. This generally occurs when one company has made a major breakthrough and another company hopes to exploit the breakthrough by hiring away key employees.

A landmark case, which took place in 1963, involved the B. F. Goodrich Company, International Latex Corporation, and a chemical engineer (B. F. Goodrich Company vs. Wohlgemuth). The engineer was employed by B. F. Goodrich and had progressed to the position of manager of the pressurized space-suit department. He possessed full knowledge of many of the secrets and confidential facts relating to the Goodrich-developed space suit. In 1962, International Latex received a \$1 500 000 contract for Apollo moon-flight space suits and hired the engineer away from Goodrich with a 30 percent pay increase. Goodrich then sought an injunction to prevent him from assisting in the development of space suits for International Latex. An injunction was grafited on the basis that International Latex was attempting to gain his valuable experience in this highly specialized field, and that if he were permitted to work on space suits for International Latex, he would have an opportunity to disclose the confidential information of Goodrich.

Thus, the injunction was granted on the premise that it was the only way to prevent Goodrich from suffering irreparable injury. The court pointed out that the decision could have been based on the general rules of equity (implied



relationship), but an adequate basis was already provided by the fact that the engineer had signed a confidential information-nondisclosure agreement.

A similar case in 1964 involved the E. I. du Pont de Nemours & Company and American Potash and Chemical Corporation. In that instance, American Potash advertised for a chemical engineer with titanium-oxide experience and thereafter hired an engineer who had handled du Pont's titanium-oxide production for ten years. Du Pont succeeded in enjoining him from working for American Potash in its titanium-oxide facility on the basis that disclosure of du Pont's secrets was inevitable if he were allowed to work in this capacity.

One thing should be made clear regarding cases where injunctions are granted. Injunctions only preclude engineers involved from working in specific areas and disclosing confidential information. Such engineers are not prevented from working for the new companies, but merely required to be placed in areas where they are not associated with the product that has been associated with the injunction.

In an earlier landmark case, Carter Products, Inc., et al. vs. Colgate-Palmolive Company et al. (1955), the court extended the legal obligation of the new employer in tradesecret cases beyond the realm of simply inducing a breach of confidential relationship by an employee (for example, by hiring a key engineer as in the B. F. Goodrich and du Pontases).

The court maintained that a third party (new employer) who used another's (former employer's) trade secrets, ob tained through a breach of confidential relationship (by an employee), either with actual knowledge of such a breach of with knowledge of facts from which the breach can be reasonably inferred, is as liable as the party who makes the breach. Carter, with the aid of a consulting firm, had d veloped the first pressurized shaving cream—Rise. Su sequently, a chemist who had worked on Rise applied for and received a job with Colgate-Palmolive without actually being sought out. Although Colgate alleged that they advised him not to "spill" any secrets, they asked him to develop a product like Rise. He apparently recreated the Rise formula from memory and created a product that outsold Rise on the market. While Colgate's words complied with the trade-secret laws, their actions did not. The court held that Colgate knew or must have known by exercise of fair business principles that the precise character

of the chemist's work for Carter was, in all likelihood, covered by an agreement not to disclose trade secrets. Carter received \$5 104 000 in damages from Colgate. From this case, it is readily apparent that the new employer, as well as the employee, has a legal obligation to the former employer.

### Precautions of the employer

To balance the scales of justice, the trade-secret laws do impose certain obligations on the employer regarding trade secrets.

The employer must take positive steps in an effort to protect his secrets and prevent their unauthorized disclosure or misappropriation. The employer has the obligation to apprise and somehow make technical personnel aware of the sensitive areas involving confidential information. This awareness may be created by the surrounding circumstances, e.g., posted notices and signs or appropriate security precautions.

As a further precaution, the employer would be wise to require employees to execute an appropriate nondisclosure or confidential-relationship agreement. When the employer has complied with these obligations, he then may be entitled to appropriate relief for unauthorized use or misappropriation in the form of an injunction or damages or both.

Although a confidential relationship between a technical man and his employer regarding trade secrets may arise by implication as well as contractually, more and more companies are covering this matter in an employee agreement, Quite often, this is incorporated with an invention assignment agreement to form a combined "Patent and Confidential Information Agreement." The need for an express contractual relationship in this area has been heightened by court decisions that have watered down the scope of protection granted under an implied relationship. For example, in 1960, the court in Pennsylvania (Wexler vs. Greenberg) held that, in the absence of an express written contract, an agreement not to disclose would only be implied (1) if it could be established that the employer had confided a trade secret to the employee, or (2) if the employee had developed a trade secret under the supervision of and with the assistance of the employer under an explicit research project.

In view of the present tenure of the law, the tendency in employee agreements is to cover the trade-secrets of the employee's former employer as well as the trade secrets of the new employer. Typical clauses employed are as follows:

- (a) I agree not to use or reveal to any unauthorized person, either directly or indirectly unless authorized by (name of employer), any information of (name of employer) relating to its inventions, improvements, designs, processes, trade secrets, procedures, and, in general, any of its business affairs of a secret or confidential nature.
- (b) I agree not to disclose to (name of employer), or to induce (name of employer) to use any information of others relating to their inventions, improvements, designs, processes, trade secrets, procedures, and, in general, any of their business affairs of a secret or confidential nature unless such information is in the public domain or unless authorized to disclose such information

Additionally, various companies have supplemented the employee agreement with a "Trade Secret Policy," which

is designed to advise employees of the possible consequences of unauthorized disclosure or use of company trade secrets and to set forth precautions or steps aimed at preventing trade secrets from falling into the hands of unauthorized persons. Typical steps to be included are as

. Conduct a security check on all new employees.

- 2. Carefully control visitors.
- 3. Require clearance for all speeches and papers.
- Place confidential markings on all documents considered to be confidential.
- 5. Limit access to confidential material.
- Have waste paper generated by employees dealing with confidential material destroyed.
- Require employees to secure confidential material in their absence.
- Conduct an "exit" interview with employees who are leaving to remind them of their obligations regarding trade secrets.

Some companies have gone so far as to include in the employee agreement a restriction on employment with a competitor subsequent to termination. Such provisions have been upheld if they were reasonable in the length of time and geographic area covered by the restriction. Of course, great care is required in drafting such a provision, which requires sound legal advice and consideration.

## Recovery for breach

Now that it has been established that the new employer as well as the employee may be liable for breach of a confidential relationship between the employee and a former employer, the recovery aspect for such breach will be explored.

Generally speaking, the scope of recovery for trade-secret cases is quite similar to the scope of recovery in patent-infringement actions. As previously mentioned, an injunction may be obtained to stop unauthorized use of a trade secret. Additionally, under the certain specialized circumstances just set forth, an individual can be enjoined from working in a specialized area for a new employer if it is apparent that unauthorized disclosure is imminent.

There are four possible types of general awards that may be granted to the prevailing party in actions relating to trade secrets:

- 1. Damages, profits, or a resonable royalty
- 2. Punitive damages
- 3. Costs
- 4. Attorney's fees

As a general rule, the wronged party may recover either the other party's profits or his own damages (e.g., his profits if he had made the lost sales), but not both. When willful acts of unauthorized use of a trade secret occur, the courts have also granted punitive damages, i.e., additional damages to punish the willful wrongdoer. The additional allowance of costs for litigation are normally limited to those permitted by statute and are usually granted only in extreme cases. When circumstances justify it (e.g., in cases involving willful and wanton breach of ā confidential relationship regarding trade secrets), attorney's fees may also be granted.

s indicated by the Carter-Colgate case, an employer who knowingly misappropriates another's trade secret, or who must have known of the misappropriation by exercise of fair business principles, may be held liable for damages. The former employee who breached the confidential relationship is jointly and severally liable for the damages. To seek retribution solely from the former employee is usually valueless because he rarely has sufficient property upon which to levy an execution.

#### Role of attorney

It should be apparent that the attorney can play an extremely important role in protecting both the employer and employees from misappropriation of the trade secrets of others. He is in a position to counsel both and to guide them away from the pitfalls of knowing or inadvertent misappropriation. Obviously, the implementation of both a trade-secret policy and a confidential-information employee agreement are helpful tools in this area. However, the attorney can only help if he is consulted.

Accordingly, if any doubt or question arises regarding a potential trade-secret problem, the legal staff should be consulted immediately.

#### Conclusion

As a standing rule, the technical man should exercise due caution to insure that he does not disclose to unauthorized persons or in any other way misappropriate the trade secrets of his employer or former employers. If doubt or question exists regarding a potential trade-secret problem, he should consult the corporate legal people. In turn, each corporation should take the necessary steps to insure the safeguard of its own trade secrets and to prevent misappropriation of the trade secrets of others.

If a person is in a position to guide corporate policy, he should see that steps are taken to protect the company in these areas. The potential consequences of the technical man or corporation failing to take the necessary precautionary steps are too great to underestimate and care should constantly be exercised.


Consultation with the legal staff before a problem appears is advised. If you wait until the problem exists, it may be too late.

Based on a paper presented at the 1968 National Electronics Conference, Chicago, Ill., Dec. 9-11.

Charles M. Carter is currently general patent counsel and assistant secretary of Warwick Electronics Inc. in Chicago, III. Receiving the bachelor of electrical engineering degree from Rensselaer Polytechnic Institute in 1957, he was employed for 2½ years as a sales engineer before returning to school to study law. He was given the American Jurisprudence Award for excellence in criminal law while attending night law school, and received the Juris-Doctor degree from DePaul University Law School in 1963. A licensed lawyer in the State of Illinois, he is also registered to practice law before the U.S. Patent Office. He has been associated with the patent profession for the past nine years, and his experience has included private law firm practice as well as corporate practice. Mr. Carter is a member of the



Illinois State Bar Association, the American Bar Association, the Bar Association of the Seventh Federal Circuit, the American Patent Law Association, and the Patent Law Association of Chicago. At present, Mr. Carter is also serving as a member of the Committee on Unfair Competition of the American Patent Law Associa-



**FIGURE 1.** Contemporary LC device is shown on the left and newer RC audio oscillator, which will eventually replace the LC unit in Touch-Tone telephones, is shown in the small rectangular area in the center of the device at right.

# Computer tuning of hybrid audio oscillators

The need for greater electronic sophistication in smaller packages is causing industry to develop new manufacturing and quality control techniques, including a computerized method of tuning a unique hybrid thin-film audio oscillator

Frederick H. Hintzman, Jr. Western Electric Company

A hybrid tantalum thin-film and beam-lead silicon device will be incorporated in the Bell System's Touch-Tone telephones of the future. This RC multifrequency audio oscillator will replace the LC device presently used in the Touch-Tone keyboards. The tuning process for the RC device requires that the tantalum thin-film resistors be custom adjusted to calculated values; and a tuning system driven by a small process-control computer has been designed to fulfill this function.

The dial incorporated in Bell System Touch-Tone telephones contains two audio oscillators to perform the dialing function. At present, the oscillators use *LC* circuits, as shown on the left in Fig. 1; however, the *LC* device is

scheduled to be replaced by an RC device, which is the small rectangular area mounted near the center of the flexible printed circuit shown at right.

Both devices shown contain two multifrequency audio oscillators, each capable of generating four different frequencies. These oscillators, and the associated switching, are used to generate appropriate frequencies (a unique pair for each button on the dial) for dial-switching information.

Each RC oscillator contains a de-coupled amplifier, a twin-T feedback network, and a buffer stage for connection to the telephone line<sup>1</sup> (Fig. 2). The tantalum thin-figure portion of the device consists of two substrates, one containing thin-film capacitors and the other containing the resistors.

Your telephone conversation with Mr. Kandoian brought immediate results. He called me yesterday afternoon, and I am sending him copies of the patents in suit for preliminary consideration of the subject matter of the litigation. Barring unforeseeable complications or conflicts of interest, he indicated he would be most interested in having the experience of testifying as our expert witness, and we shall be most interested in exploring the possibility further with him. Many thanks.

J.F.P.

RECEIVED

JUL 2 4 1967

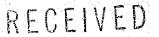
RINES AND RINES

MCNENNY, FARRINGTON, PEARNE & GORDON
920 MIDLAND BUILDING

CLEVELAND, OHIO 44115







JUL 2 4 1967

RINES AND RINES

NO TENROPETT H. Rines, Esq.

10 Post Office Square
Boston 9, Massachusetts

W WE WE WE WE WE



AXEL A. HOFGREN
ERNEST A. WEGNER
JOHN REX ALLEN
WILLIAM J. STELLMAN
JOHN B. McCORD
BRADFORD WILES
JAMES C. WOOD
STANLEY C. DALTON
RICHARD S. PHILLIPS
LLOYD W. MASON
TED E. KILLINGSWORTH
CHARLES L. ROWE
JAMES R. SWEENEY
W. E. RECKTENWALD
J. R. STAPLETON

WILLIAM R. McNAIR JOHN P. MILNAMOW DILLIS V. ALLEN W. A. VAN SANTEN, JR. JOHN R. HOFFMAN

# HOFGREN, WEGNER, ALLEN, STELLMAN & MCCORD

TELEPHONE FINANCIAL 6-1630 AREA CODE 312

20 NORTH WACKER DRIVE CHICAGO 60606

September 6, 1967 Cm.

Mr. Robert H. Rines Rines and Rines No. Ten Post Office Square Boston, Massachusetts 02109

RE: UIF v. BT v. JFD

Dear Bob:

I enclose a copy of the motion by the Foundation to postpone the trial until after October 17. I will let you know what happens.

Very truly yours,

Richard S. Phillips

RSP:iag

\* Enclosure

RECEIVED

SEP 8 1967

RINES AND RINES NO. TEN POST STATE STATE STATES

AXEL A. HOFGREN
ERNEST A. WEGNER
JOHN REX. ALLEN
WILLIAM J. STELLMAN
JOHN B. McCORD
BRADFORD WILES
JAMES C. WOOD
STANLEY C. DALTON
RICHARD S. PHILLIPS
LLOYD W. MASON
TED E. KILLINGSWORTH
CHARLES L. ROWE
JAMES R. SWEENEY
W. E. RECKTENWALD
J. R. STAPLETON

W. E. RECKTENWALD
J. R. STAPLETON
WILLIAM R. McNAIR
JOHN P. MILNAMOW
DILLIS V. ALLEN
W. A. VAN SANTEN, JR.
JOHN R. HOFFMAN

# HOFGREN, WEGNER, ALLEN, STELLMAN & MCCORD

TELEPHONE
FINANCIAL 6-1630

20 NORTH WACKER DRIVE

August 17, 1967

# VIA AIR MAIL

Mr. Robert H. Rines Rines and Rines No. Ten Post Office Square Boston, Massachusetts 02109

RE: UIF v. BT v. JFD

Dear Bob:

We have a notice that your case will be called second on Judge Hoffman's civil calendar on Tuesday,

September 12. The notice says, "Counsel are notified to be ready for trial in these cases:"

We are attempting to determine the nature of Judge Hoffman's criminal calendar and will then check with counsel in the first case on the list, which is another patent case, to find out whether there is a chance of their settling, and if not how long they expect the trial to be.

If you have other specific trial commitments in September and October, let me know what they are promptly.

Very truly yours,

Richard S. Phillips

RSP: 1ag

RECEIVED

AUG 18 1967

RINES AND RINES NO. TEN POST OFFICE SQUARE, BOSTON

AXEL A. HOFGREN
ERNEST A. WEGNER
JOHN REX ALLEN
WILLIAM J. STELLMAN
JOHN B. McCORD
BRADFORD WILES
JAMES C. WOOD
STANLEY G. DALTON
RICHARD S. PHILLIPS
LLOYD W. MASON
TED E. KILLINGSWORTH
CHARLES L. ROWE
JAMES R. SWEENEY
W. E. RECKTENWALD
J. R. STAPLETON

WILLIAM R. McNAIR
JOHN P. MILNAMOW
DILLIS V. ALLEN
W. A. VAN SANTEN, JR.
JOHN R. HOFFMAN

# HOFGREN. WEGNER, ALLEN, STELLMAN & MCCORD

TELEPHONE
FINANCIAL 6-1630
AREA CODE 312

20 NORTH WACKER DRIVE CHICAGO 60606

August 21, 1967

Mr. Robert H. Rines Rines and Rines No. Ten Post Office Square Boston, Massachusetts 02109

RE: UIF v. BT v. JFD

Dear Bob:

\* I enclose a copy of a recent decision by the 7th Gircuit Court of Appeals dismissing an action by the Foundation against Channel Master for want of proper venue.

Very truly yours,

Diek

Richard S. Phillips

RSP: lag

\* Enclosure

cc: Mr. John F. Pearne (\*)

RECEIVED
AUG 22 1967
RINES AND RINES
NO. TEN POOT OFFICE PROMIES, BOOTON

# In the

# United States Court of Appeals

# For the Seventh Circuit

No. 15997 September Term, 1966

April Session, 1967

THE UNIVERSITY OF ILLINOIS FOUNDATION, an Illinois corporation,

Plaintiff-Appellant,

CHANNEL MASTER CORPORATION, a New York corporation,

Defendant-Appellee,

and
ELECTRONIC DISTRIBUTORS, INC.,
an Illinois corporation,

Defendant.

Appeal from the United States District Court for the Northern District of Illinois, Eastern Division.

August 9, 1967

Before Schnackenberg, Killey and Fairchild, Circuit Judges.

Schnackenberg, Circuit Judge. The University of Illinois Foundation, an Illinois corporation, plaintiff, has appealed herein from a final judgment of the district court dismissing Channel Master Corporation, a New York corporation, as a defendant in the above-entitled case, because of improper venue.

Plaintiff brought suit in the district court charging, inter alia, infringement of United States Letters Patent No. 3,210,767 by said defendant and Electronic Distributors, Inc., an Illinois corporation.

RECEIVED

AUG 22 1967

<sup>&</sup>lt;sup>1</sup>This defendant has not appeared in this appeal.

Plaintiff is the owner of the patent in suit. Channel Master is a manufacturer of television antennas, with its plant and home offices in Ellenville, New York, where it was served with a summons.

The statute directly involved herein is 28 U.S.C.A. § 1400 (b), which reads:

(b) Any civil action for patent infringement may be brought in the judicial district where the defendant resides, or where the defendant has committed acts of infringement and has a regular and established place of business.

Defendant has an employee, Joseph O. Nicolau, who resides in the Northern District of Illinois. It is a basic contention of plaintiff that venue was properly laid in that district because Channel Master has a regular and established place of business in that district. It specifically refers to Nicolau, who uses his home in that district as a base for his sales activities in promoting his employer's products. He regularly prepares reports at his home and transmits them to his employer's home office. He receives and initiates telephone calls at his home, the address and telephone number of which are listed on his employer's business card, and Channel Master reimburses him for car expenses, postage and telephone calls. He deducts on his income tax return a percentage of his own household expenses as business usage.

Plaintiff reasons that, as Nicolau "maintains control of a permanent establishment in the district for his employer, and systematically conducts a substantial portion of the employer's business in the district from this location, the employer has a regular and established place of business in the district."

Plaintiff relies on Knapp-Monarch Co. v. Casco Products Corp., 7 Cir., 342 F.2d 622 (1965), at 625, where plaintiff sued in the same district court as in the case at bar, charging patent infringement by defendant Casco Products Corporation, and E. A. Langenfeld Associates, Ltd. Casco, a Connecticut corporation, had its principal place of business there. Langenfeld was a manufacturer's representative for Casco's products in the Chicago area. It had an office in Chicago for which it paid the rent and other

expenses and was not reimbursed by Casco. Langenfeld solicited orders for Casco's products for a commission and forwarded them to Casco in Connecticut, whereupon Casco shipped the goods directly to the purchaser, who made payments directly to Casco. Samples of the accused irons were displayed in Langenfeld's office but were never demonstrated or used by it.

We said, at 624:

"\* \* \* Therefore, the matter of venue depends upon whether the defendant had a regular and established place of business within the district."

And at 625, we added:

"\* \* \* we hold that Casco's maintaining a sales representative in Chicago does not meet the statutory test. \* \* \*"

In affirming the orders of dismissal by the district court, we said at 626:

"\* \* \* The undisputed facts disclosed by these papers show that Langenfeld's activity was confined to solicitation of orders except for the sale of two irons to its employees; \* \* \*"

Thus it appears that Knapp-Monarch fails to justify plaintiff's reliance upon it.

In the case at bar Channel Master's sole activities in the district are sales promotion and solicitation by a single employee. All orders from customers in the district are accepted in New York. All shipments to customers are made from New York. All payments for goods are made to New York.

Undoubtedly Nicolau's duties are to promote the sale of Channel Master's products. The record shows that he visits about a dozen distributors in his territory and at times holds sales meetings with their personnel. On these visits he speaks of new products, assists in checking a distributor's inventory and suggests reordering goods which seem to be needed. He helps in seeking to expedite delivery of goods from the plant by making calls to the New York office, although there is no evidence that these activities concerned the antennas involved in the infringement charges in this case.

In short, Nicolau functions as the usual sales representative who cultivates the trade by being incidentally helpful to customers. He has no office and no space set aside solely for business use. His office coincides with his family bedroom at home where he has a typewriter and an adding machine, but no company records or files, no stock in trade, no displays, no samples, and no showroom. It is agreed that he conducted no demonstrations of the products. He uses his home telephone number and address, since Channel Master does not provide him any business quarters or pay any of the costs of his home. He has no business phone listing in the telephone directory nor any sign display of "Channel Master". He receives no business visitors there. He has no staff nor even secretarial help. Although plaintiff repeatedly characterizes him in its brief as a "key" man, the record shows he is simply an ordinary salesman doing business at home by phone calls and mail, and going out at times to solicit sales. As we said in *Knapp-Monarch*, supra, at 625, "\* \* solicitation of sales alone does not meet the \* \* \* [requirements of 28] U.S.C. 1400 (b)]". We hold that we cannot by any stretch of the imagination characterize Nicolau's family bedroom or even his entire home as "a regular and established place of business" of Channel Master in the Northern District of Illinois.

Nothing in Union Asbestos & Rubber Co. v. Evans Products Co., 7 Cir., 328 F.2d 949 (1964), cited by plaintiff, is inconsistent with the result which we now reach. Moreover, in Union Asbestos, we, at the outset, at page 950 called attention to these facts:

"Since defendant concedes that it has a regular and established place of business within the district, venue will lie if defendant, a non-resident of the district, has infringed plaintiff's patent by selling or using the accused device within the district.

"\* \* \* On one occasion Veague, defendant's Chicago sales manager, took \* \* \* prospective customers, to a Southern Pacific freight car, located within the district, which was equipped with the accused device. There he demonstrated the operation of the device, with the car both loaded and empty."

We therefore stated, at 951:

"\* \* We think the true rule in the case at bar is that the systematic and continuous solicitation plus the two demonstrations is sufficient to establish venue on the basis of plaintiff's allegation of selling."

At 952, we concluded:

"We hold that the two demonstrations of the accused device, added to the systematic and continuous solicitation of orders within the district, constitute, for venue purposes, a sufficient degree of selling to amount to 'infringing sales.'

"We do not reach plaintiff's broader proposition' that mere solicitation as part of a systematic and continuous sales effort is sufficient for venue purposes.

Therefore, for want of proper venue in the Northern District of Illinois, because Channel Master has no regular and established place of business in that district, the judgment from which this appeal was taken is affirmed.

JUDGMENT AFFIRMED.

A true Copy:

Teste:

Clerk of the United States Court of Appeals for the Seventh Circuit. a tome because

LAW OFFICES

AXEL A. HOFGREN
ERNEST A. WEGNER
JOHN REX ALLEN
WILLIAM J. STELLMAN
JOHN B. McCORD
BRADFORD WILES
JAMES C. WOOD
STANLEY C. DALTON
RICHARD S. PHILLIPS
LLOYD W. MASON
TED E. KILLINGSWORTH
CHARLES L. ROWE
JAMES R. SWEENEY
W. E. RECKTENWALD
J. R. STAPLETON

WILLIAM R. McNAIR JOHN P. M;LNAMOW DILLIS V. ALLEN W. A. VAN SANTEN, JR. JOHN R. HOFFMAN

# HOFGREN. WEGNER, ALLEN, STELLMAN & MCCORD

TELEPHONE
FINANCIAL 6-1630
AREA CODE 312

20 NORTH WACKER DRIVE

CHICAGO 60606 --

August 28, 1967 EN.

Mr. Robert H. Rines Rines and Rines No. Ten Post Office Square Boston, Massachusetts 02109

RE: UIF v. BT v. JFD

Dear Bob:

This confirms our telephone conversation regarding the above. Judge Hoffman's criminal calendar has one case set for call on September 11. The judge's clerk does not presently know whether it will go to trial, but we are advised third hand that both the Government and the defense attorneys are prepared to go ahead. They estimate the trial will take two weeks.

The civil case which will be called ahead of your case on September 12 will go to trial as far as the attorneys now know. It will also require approximately two weeks.

If both cases proceed on schedule, you will probably not be called until the middle of October. We will let you know if there is any change in this apparent schedule.

I plan to be gone from about September 12 to September 23. After that I will be happy to get together with you at any time you wish.

Very truly yours,

Diek

Richard S. Phillips

RSP: iag

FREIVED

AUG 30 1967

RINES AND RINES NO. TEN POST OFFICE EQUARE, BOSTON a to and then some

LAW OFFICES

AXEL A. HOFGREN
ERNEST A. WEGNER
JOHN REX ALLEN
WILLIAM J. STELLMAN
JOHN B. MCCORD
BRADFORD WILES
JAMES C. WOOD
STANLEY C. DALTON
RICHARD S. PHILLIPS
LLOYD W. MASON
TED E. KILLINGSWORTH
CHARLES L. ROWE
JAMES R. SWEENEY
W. E. RECKTENWALD
J. R. STAPLETON

WILLIAM R. MCNAIR JOHN P. MILNAMOW DILLIS V. ALLEN W. A. VAN SANTEN, JR. JOHN R. HOFFMAN

# HOFGREN, WEGNER, ALLEN, STELLMAN & MCCORD

TELEPHONE
FINANCIAL 6-1630
AREA CODE 312

20 NORTH WACKER DRIVE CHICAGO, 60,606

August 30, 1967

Mr. Robert H. Rines Rines and Rines No. Ten Post Office Square Boston, Massachusetts 02109

RE: UIF v. BT v. JFD

Dear Bob:

I had a call from Pete Mann who advised me that Bill Marshall is scheduled to be involved in a lawsuit in Baltimore starting about September 12. The trial will probably last about a month. Mann plans to present a motion to Judge Hoffman, possibly on September 8 if the judge is sitting that day, asking that your case be held until completion of Marshall's trial in Baltimore. Based on our date discussion last week, this seemed to fit both your and my schedules. Accordingly, I told Pete I would be glad to advise Judge Hoffman that we had no objection to the postponement. If you should have anything in late October or early November which might conflict, give me a call. If not, I will assume that this is satisfactory with you.

Very truly yours,

Richard S. Phillips

RSP: iag

RECEIVED
SEP 1 1967
RINES AND RINES
NO. 1537 2007 2017 2017

AXEL A. HOFGREN
ERNEST A. WEGNER
JOHN REX ALLEN
WIELIAM J. STELLMAN
JOHN B. MCCORD
BRADFORD WILES
JAMES C. WOOD
STANLEY C. DALTON
RICHARD S. PHILLIPS
LLOYD W. MASON
TED E. KILLINGSWORTH
CHARLES L. ROWE
JAMES R. SWEENEY
W. E. RECKTENWALD
J. R. STAPLETON

WILLIAM R. McNAIR JOHN P. MILNAMOW DILLIS V. ALLEN W. A. VAN SANTEN, JR. JOHN R. HOFFMAN

## HOFGREN, WEGNER, ALLEN, STELLMAN & MCCORD

TELEPHONE
FINANCIAL 6-1630
AREA CODE 312

20 NORTH WACKER DRIVE

September 11, 1967 Em

Mr. Robert H. Rines Rines and Rines No. Ten Post Office Square Boston, Massachusetts 02109

RE: UIF v. BT v. JFD

Dear Bob:

The University Foundation presented their motion for postponement of the trial date today. The motion papers got mixed up on the clerk's desk and he failed to call it this morning. As a result, we were exposed to two hours of argument of pretrial motions in a criminal case. I think the hassle in the criminal case had a beneficial effect on the judge as he granted the motion without hesitation and reset the trial for October 23. This was rather unusual for Judge Hoffman as he is generally extremely reluctant to grant a postponement. I think he realizes that the criminal case he is starting will last for some time.

This rescheduling should move you behind the private antitrust case that was ahead of you last spring. If you stay behind them, I doubt that you will go to trial before November. I will keep track of things and be in touch with you. If you have any other trial commitments which come up, let me know promptly.

Very truly yours,

Richard S. Phillips

RSP:iag

cc: Mr. I. S. Blonder

RECEIVED

SEP 1 3 1967

RINES AND RINES NO. TEN POOT GATECT COLORE, BOSTON AXEL A. HOFGREN
ERNEST A. WEGNER
JOHN REX ALLEN
WILLIAM J. STELLMAN
JOHN B. MCCORD
BRAGFORD WILES
JAMES C. WOOD
STANLEY C. DALTON
RICHARD S. PHILLIPS
LLOYD W. MASON
TED E. KILLINGSWORTH
CHARLES L. ROWE
JAMES R. SWEENEY
W. E. RECKTENWALD
J. R. STAPLETON

WILLIAM R MENAIR JOHN F MILNAMOW DILLIS V ALLEN W.A. VAN SANTEN JR JOHN R HOFFMAN

# HOFGREN, WEGNER, ALLEN, STELLMAN & MCCORD

TELEPHONE Financial 6-1630 area code 312

ZO NORTH WACKER DRIVE CHICAGO 60606

September 11, 1967

Miss Marjorie A. Johnson 3405 Twenty-First Street Rock Island, Illinois

RE: UIF v. BT v. JFD

Dear Miss Johnson:

The trial of the lawsuit against Blonder-Tongue has again been postponed. It is now tentatively scheduled for October 23. I rather doubt that it will get to trial before sometime in November. We will have a better idea about this the first week or so of October. I will let you know then what the anticipated schedule is.

Very truly yours,

Richard S. Phillips

RSP: iag

cc: Mr. Robert H. Rines 🗸

RECEIVED

" SEP 1 8 1967

RINES AND RUNES

MCNENNY, FARRINGTON, PEARNE & GORDON

ATTORNEYS AT LAW

F. O. RICHEY (1878-1964)

HAROLD F. MCNENNY

DONALD W. FARRINGTON

JOHN F. PEARNE

CHARLES B. GORDON

WILLIAM A. GAIL

RICHARD H. DICKINSON, JR.

THOMAS P SCHILLER

LYNN L. AUGSPURGER

920 MIDLAND BUILDING

CLEVELAND, OHIO 44115

September 12, 1967

TELEPHONE (216) 623-1040 CABLE ADDRESS RICHEY

PATENT AND TRADEMARK LAW

LLOYD L. EVANS

Robert H. Rines, Esq. 10 Post Office Square Boston 9, Massachusetts

Re: The Finney Company v. JFD et al.

RECEIVED SEP 1 3 1967

RINES AND RINES

Dear Bob:

Enclosed herewith are copies of the brief of the Foundation opposing our Motion for Summary Judgment in the above suit (including a Lawler affidavit as APPENDIX A) and a copy of our reply brief. The deposition I took of Finkel included about as great a volume of words as one can squeeze into a deposition lasting from 10:00 a.m. to 4:00 p.m. with time out for lunch. In some respects it was quite successful, and in other respects it was unproductive, but was quite worthwhile on the whole.

As to patent mismarking, Finkel's admissions as to facts and correspondence definitely established the fact of mismarking but probably fell short of establishing an intent to deceive the public, although it did establish a substantial delay in changing the original patent notices after the impropriety of those notices was brought to the attention of both JFD and the Foundation. Finkel's excuse for the mismarking was that he was responsible for the wording of the patent notices from the beginning and understood them to mean only that JFD was licensed by the Foundation under the enumerated patents and additional patents pending, not that the particular antennas with which such notices were used were covered by a particular patent or pending application.

I obtained admissions of the employment by JFD of the three former employees of Blonder-Tongue (with no objection from opposing counsel), but was unable to obtain an admission that JFD sought out those former Blonder-Tongue employees. Finkel stated that Blonder-Tongue's antenna department and sales program seemed to be falling apart, that the particular employees mentioned were unhappy with their futures with Blonder-Tongue for that reason, and that, in the case of Balash (the only one with which Finkel was directly involved), Balash asked for a job with JFD.

September 12, 1967

There is some interesting testimony on the ethics of the antenna business. Finkel stated flatly that there are no ethics in that business. Later he qualified his prior statement by saying that, at least, the ethics of JFD were higher than those of its competitors, including The Finney Company.

My efforts to obtain admissions from Finkel regarding violation of the Antitrust Laws were quite unproductive. Finkel simply denied specific acts of which I had other evidence and seemed sufficiently well coached on that subject to make much further examination appear futile. In retrospect, I think I stopped too quickly, however. I might have done better if I had had some additional time to prepare on that particular subject.

I ordered an extra copy of that deposition for your use for whatever value it may have and will send it to you as soon as it is received, probably in about three weeks.

As I believe I mentioned during dinner at the Newark Airport, I am working on a stipulation regarding the various patent notices used by JFD, the periods of time during which they were in use, and the authenticity of each of the very large number of pieces of JFD advertising I have collected. There seems to be no problem in obtaining agreement on such a stipulation, and I should be able to send you a copy of it within a week or so. I assume that you could obtain essentially the same stipulation from Jerry Berliner if it would be useful for your purposes.

Mr. Finneburgh and I were impressed with Mr. Kandoian's obvious qualifications to testify effectively as an expert witness. We both appreciate your having brought him to our attention and thoroughly enjoyed the opportunity to have dinner with both you and him.

Best regards.

Sincerely,

JFP:jh Enclosures

cc: Richard S. Phillips, Esq.



# BLONDER TONGUE LABORATORIES INC.

9 ALLING STREET, NEWARK, NEW JERSEY 07102 • (201) 622-8151

August 7, 1967

Mr. Robert H. Rines Rines & Rines 10 North Post Office Square Boston; Massachusetts

Dear Mr. Rines:

Owing to my complete lack of knowledge as far as patent "lingo" is concerned and through no fault of yours, I am enclosing a draft of the dictation you gave to me this past Friday concerning the JFD charts.

I am very unsure of my translation; therefore, I thought it best to draft this material and send it to you for corrections before final typing.

Please accept my apologies - I hope this does not put you to any great bother or slow up the "wheels of progress."

Sincerely,

BLONDER-TONGUE LABORATORIES, INC.

Mucker

P. S. I have enclosed a copy of the other memo you dictated - that didn't throw me for a loss.

> RECEIVED AUG - 9 1967 RINES AND RINES NO. TEN POST OFFICE COURSE, BOSTON

# DRAFT

MEETING BETWEEN I. S. BLONDER & R. H. RINES - AUGUST 4, 1967

RE: JFD CHARTS

Ike and I have reviewed the above and have concluded as follows:

RECEIVED

RECEIVED

1967

RINES AND RINES

RINES AND RINE

RINES OFFICE STURBE POSTON

With regard to the LPV-VU9, there are definitely several means near the rigid insullator at the free end of the antenna that are mechnically connected so as to be rigid with respect to the insullating means — Item 4A. At the mast end there are clamp means that connect to the mast — the mounting means, Item 5, and further insullating means that support the clamp means, namely Item 6. There is no strain relief involved at all.

The transmission line supporting means as in the B-T patent holds the transmission line in fixed position relative to the antenna in precisely the same way and for the same purpose that the B-T means 2' operates.

The same comments apply with regard to the LPV-TV40 - JFD Chart 2D and with regard to the LPV-VU30 - JFD Chart 2C.

In connection with the letter, the UHF section serves as transmission line feed means for the VHF section at its small end.

Similar comments apply to the VHF section of the LPV-CL300 - JFD Chart 2B.

In Charts 2B and 2C, moreover, the spacing between the plains of the VHF section is definitely within the limitation of Item 7 of the claim.

It would presently appear that perhaps the UCL series does not infringe; but this should be further checked.

## PAGE TWO OF DRAFT

With regard to the citation of Technical Report 52, the only antenna shown attached for coaxial feed. The description of some way of balancing a twin wire is not part of the antenna shown nor are any details given.

There is also no concept of keeping the relation between a small - end insullating separator and a transmission line supporting element near the small end in connected fixed relationship, as JFD Chart I seems to admit. The line-lok and zip antenna strain relief seem to have no pertinence since they do not attach a transmission line supporting element that is in connected relationship with a rigid insullator and serves the function of holding a parallel wire transmission line in fixed relation with two space apart conductors supported by that insullator.

We are also going to check whether our dates of invention precede technical report 52.

I. S. BLONDER IRVING HOROWITZ

MEETING - August 4, 1967 (Abs Schenfeld & Ed Elizondo)

ROBERT H. RINES

August 7, 1967

Irv outlined for us the instances surrounding the departure of Ed Elizondo and Abe Schenfeld from B-T and their subsequent employment at JFD.

This event will now be recounted according to Iry's recollection:

Around the beginning of May Ed Elizondo gave notice that he was resigning from B-T to take the position of Chief Engineer at JFD. They had solicited him, and he felt it was an opportunity for advancement since this new position was at least one step above his position here. His last day of employment with B-T was 5/12/67.

About one week after he was working at JFD, he tendered his resignation to them for he felt the atmosphere and conditions of JFD were not satisfactory to him. We believe he is now at RCA in a non-competitive position.

This last bit of information was obtained from George Scherer who is a personal friend of Ed's.

Abe Schenfeld gave notice the week of May 19. During the time he gave notice and the time he left, I had several conversations with him. He told me he had been solicited for the job of Chief Engineer at IFD. He made it very clear to me that he did not apply to IFD for the position. He did not say who contacted him from IFD. He felt that the new position was a greater opportunity to him and definite advancement.

RECEIVED RIVESON
RIVESON OFFICE
NO THE SON OFFIC



# BLONDER. TONGUE LABORATORIES INC.

9 ALLING STREET, NEWARK, NEW JERSEY 07102 • (201) 622-8151

August 7, 1967

Mr. Robert Rines 10 P.O. Square Boston, Massachusetts

Dear Bob,

I am sorry I missed being able to answer your questions on Friday. Irv Horowitz told me you were interested in knowing what Ed Elizondo and Abe Schenfeld said to me about their new jobs. Both of them mentioned to me that they "had been approached several times by JFD." Neither mentioned who approached them or when. I can only surmise from the course of the discussion that it was Tom Shea, a former B-T employee, who is Sales Manager of JFD's MATV Division.

Tell me what more information you need, and I shall endeavor to provide it.

Very truly yours,

Sheldon Williams

RECEIVED

AUG - 9 1967

RINES AND RINES NO. TEN POST OFFICE SQUARE, BOSTON W .

MENENNY, FARRINGTON, PEARNE & GORDON 920 MIDLAND BUILDING GLEVELAND, OHIO 44115

September 18, 1967 Em

Richard S. Phillips, Esq.
Hofgren, Wegner, Allen, Stellman & McCord
20 North Wacker Drive
Chicago, Illinois 60606

Re: UIF v. BT v. JFD

Dear Dick:

Enclosed herewith are the copies of the transcripts of the depositions of Gilbert, Helhoski, and Cohn which you sent to me with your letter of July 21, 1967, on the above subject. I assume the exhibit copies sent to me at that time are Xerox copies and need not be returned to you.

Many thanks for the loan of the depositions.

Sincerely,

JFP:jh Enclosures

cc: Robert H. Rines, Esq.

RECEIVED

SEP 19 1967

RINES AND RUNES NO TENECTOR LAW OFFICES

AXEL A: HOFGREN
ERNEST À. WEGNER
JOHN REX ALLEN
WILLIAM J. STELLMAN
JOHN B. MECORD.
BRADFORD WILES
JAMES C. WOOD
STANLEY C. DAITON
RICHARD S. PHILLIPS
LLOYD W. MASON
TED E. KILLINGSWORTH
CHARLES, L. ROWE
JAMES R. SWEENEY
W.E. RECKTENWALD

J.R. STAPLETON
WILEIAM R. MENAIR
JOHN P. MIENAMOW
BILLIS V. ALLEN
W.A. VAN SANTEN, JR.
JOHN R. HOFFMAN

# HOFGREN. WEGNER, ALLEN, STELLMAN & MCCORD

TELEPHONE
FINANCIAL 6-1630
AREA CODE 312

20 NORTH WACKER DRIVE

CHICAGO 60606

July 21, 1967

Mr. John F. Pearne McNenny, Farrington, Pearne & Gordon 920 Midland Building Cleveland, Ohio 44115

RE: UIF v. BT v. JFD

Dear John:

\* I enclose copies of the transcript of the depositions of Harry Gilbert, Richard Helhoski and Jerome Cohn.

I also enclose copies of exhibits B-6, B-12 and J-6.

Very truly yours,

Richard S. Phillips

RSP: iag

\* Enclosures

cc: Mr. Robert H. Rines

RECEIVED

JUL 2 4 1967

RINES AND RINES NO TENES NO TENESTON

McNENNY, FARRINGTON, PEARNE & GORDON 920 MIDLAND BUILDING CLEVELAND, OHIO 44115

July 20, 1967

Richard S. Phillips, Esq. Hofgren, Wegner, Allen, Stellman & McCord 20 North Wacker Drive Chicago, Illinois 60606

> Re: UIF v. BT v. JFD

Dear Dick:

Thank you for so promptly sending me your copy of the Finkel deposition taken in the above case. I was able to touch base with Bob Rines by telephone yesterday on various aspects of the log periodic litigation, and, in the course of our discussion, he suggested that I ask you also to send me your copies of the Gilbert, Helhowski, and Cohn (spelling of the last two names uncertain) depositions in the subject suit which deal with antitrust and unfair competition by JFD. The loan of your copies of those additional depositions will be greatly appreciated.

I have Xeroxed the Finkel deposition and am returning your copy herewith.

In reading through the Finkel deposition, I found that I do not have a copy of what appears to have been identified in a prior deposition as your Exhibit J-6 (an advertisement from Popular Electronics, September, 1965), your Exhibit B-12 (letter of 7/27/64 with a handwritten notation "handed by Finkel as a draft"), or, possibly, your Exhibit B-6 (apparently comprising several items: A JFD sales bulletin, a Home Furnishings Daily Reprint, and a U. of Illinois Foundation news release). These may be of some interest, and I would appreciate your also sending me copies of those particular exhibits if that can be done without too much difficulty.

Many thanks for your continuing help.

Sincerely.

JFP:jh Enclosure

cc:

Robert H. Rines, Esq.

RECEIVED JUL 24 1967 RINES AND RINES O JEN POST GARGES ALL PROJON

P.S. to Mr. Rines: (see page 2)

AXEL A. HOFGREN
ERNEST A. WEGNER
JOHN REX ALLEN
WILLIAM J. STELLMAN
JOHN B. MCCORD
BRADFORD WILES
JAMES C. WOOD
STANLEY C. DALTON
RICHARD S. PHILLIPS
LLOYD W. MASON
TED E. KILLINGSWORTH
CHARLES L. ROWE
JAMES R. SWEENEY

W. E. RECKTENWALD
J. R. STAPLETON
WILLIAM R. MCNAIR
JOHN P. MILNAMOW
DILLIS V. ALLEN
W.A. VAN SANTEN, JR.
JOHN R. HOFFMAN
A. R. OSTRAUSKAS

# HOFGREN, WEGNER, ALLEN, STELLMAN & MCCORD

TELEPHONE
FINANCIAL 6-1630
AREA CODE 312

20 NORTH WACKER DRIVE CHICAGO 60606

January 10, 1967

Mr. Robert H. Rines Rines and Rines No. Ten Post Office Square Boston, Massachusetts 02109

Dear Bob:

I enclose a copy of an analysis of the President's Commission Report from the standpoint of the individual inventor, which may be of interest to you. This was prepared by Lou Robertson, one of our local patent attorneys who has, I think, spent more time than anyone else in this area advocating increased incentives for the inventor.

Very truly yours,

Dele

Richard S. Phillips

RSP: iag

\* Enclosure

RECEIVED

JAN 12 1967

RINES AND RINES
NO. TEN POST CFFICE SQUARE, ECOTION

Six Recommendations Which Will Add to Inventors: -Incentives:

Permitting simple preliminary applications, v.8

Applications may be by assignees (whose right must be shown by assignment before publishing) inventors being named on filing, p.14

Early publication of application on request (with some

rights, p.32), p.16
Importation of product made abroad by process patented here

will infringe, p.35 Clarification of right of patentee to license for restricted field of use, p.36

Microfilming Patent Office search files, p.50

Twenty-one Recommendations Which Will Detract From Inventors Incentives:

\* Public use in other countries will defeat subsequent invention here, p.5

\*\* Removal of "grace period" in which to file application.

Thus application is irretrievably defeated by anything publication to it (with two insignificant exceptions, p.9), p.5

No patents on computer programming, p.12

Priority date lost in case of inadvertent failure to claim it at time of filing a later application, p.16

\*\* Publication of all applications 18 months or two years after effective date (with some provisions for royalty from then on, under limiting conditions, p.32), p.16

"Second try" applications after allowance or appeal virtually excluded (loss of priority, and if first application is published, it becomes prior art) p.18

\* No second applications to improve disclosure of same invention, after first is published, p.18 (First is prior art)

\* Time limits on filing divisional applications, p.18

\*\* No waiver of doubts for applicants, p.22

Period for citation of prior art or institution of public use proceedings by public before patent grant, p.23 Evaluation of patents granted by each examining group of

Patent Office, p.24

\*\* On appeal, Patent Office not reversed unless clearly erroneous, p.26

\*\* Court of Appeal, D.C. placed over Court of Customs & Patent Appeals, pp. 26-67

\* Cancellation proceedings before Patent Office, with opportunity given to narrow the claims, p.29

Court cases filed during cancellation proceedings normally suspended, p.29

\* No more broadening reissue applications, p.30

\* Term of patents 20 years from effective U.S.filing date, with extension only when government orders secrecy for national security, pp.33-34

Disclaimers of extra term in a second patent will not save it from invalidity for double patenting, p.35

Final decision that a patent claim is invalid cancels it, p.38

\* Authorizing fee-setting by Commissioner of Patents, within Congressional guidelines, p.45

\* Effective dates of legislation, including application to applications now pending, p.52

More important; \*\* Most important. (Rated on degree of effect, considering certainty and generality)

III Thirteen Recommendations Which Could Have An Effect Either Way:
Between rival inventors, first to file prevails, p.5
(Effect unpredictable. Should decrease but will make patents expire quicker and suffer more invalidity due to weak, premature disclosures)

Patent valid in spite of erroneous naming of inventors, if no deceptive intent, p.14. (Encouraging to assignees, discouraging to omitted inventors, but possibly no change from present).

Republication after allowance or appeal, p.16. (Little effect except added expense).

Standby authority for optional deferred examinations, pp.19-21. (Effect, if used, unpredictable).

Clarification of aspects of licensing other than restricted field of use, p.36. (Effect depends on nature of "clarification").

Civil Commissioners to supervise patent litigation before trial, p.39. (Effect unpredictable).

Some possibility of simplified litigation by consent, p.41. (Extent of use and effect unpredictable).

Authorizing Patent Office to use money it collects, p.45. (Gives Patent Office incentive to collect higher fees, offsetting benefits unpredictable).

Restatement of practice now supposed to be followed in Patent Office concerning amending applications after sitation of new grounds, p.47. (This would be rated as a major gain if the practice recommended had not already been adopted by the Commissioner of Patents. The recommendation does not appear to extend to the further gain for which there is need.)

Future studies, pp. 43,48. (Effect unpredictable)
Worldwide index of patents, p.50. (Effect, if any, unpredictable)
Revisions of patent treaties, p.54. (Giving foreigners priority

on a new ground would be prejudicial to American inventors;

but too remote in time to count).

Ultimate establishment of world-wide patent system, p.55.
(Too indefinite and remote in time to count. If substituted for our system could be weaker; if added, would help. More immediate steps recommended are unpredictable in their effect).

In great majority of cases (not placed in interference now) costs may be increased by the average cost of preliminary applications (which will be universal).

LAW OFFICES AXEL A. HOFGREN HOFGREN, WEGNER, ALLEN, STELLMAN & MCCORD ERNEST A. WEGNER JOHN REX ALLEN FINANCIAL 6-1630 WILLIAM J. STELLMAN JOHN B. McCORD 20 NORTH WACKER DRIVE AREA CODE 312 JOHN B. MCCORD
BRADFORD WILES
JAMES C. WOOD
STANLEY C. DALTON
RICHARD S. PHILLIPS
LLOYD W. MASON
TED E. KILLINGSWORTH CHICAGO 60606 RECEIVED CHARLES L. ROWE April 13, 1967 Em. JAMES R. SWEENEY W. E. RECKTENWALD APR 14 1967 J. R. STAPLETON WILLIAM R. MCNAIR JOHN P. MILNAMOW DILLIS V. ALLEN RINES AND RINES W. A. VAN SANTEN, JR. JOHN R. HOFFMAN VO. TEN POST OFFICE SQUARE, BOSTON A. R. OSTRAUSKAS VIA AIR MAIL Mr. Robert H. Rines Rines and Rines No. Ten Post Office Square Boston, Massachusetts 02109 UIF v. BT v. JFD RE: Dear Bob: I talked with John Pearne this morning and understand he is going to talk with you with regard to several matters.

His motion for summary judgment will be delayed a few days, but he is sending you a copy of a draft.

He is considering the possibility of a motion to separate the fraud question for trial and wondered if that might be of interest to you as a procedural tactic. I suggested that the question of fraud might be raised with regard to the Isbell patent also in view of Quarterly Report No. 2. I doubt if we could establish fraud on the Patent Office, but there might be an argument with regard to the continuation of this litigation after the facts become known.

The stipulation he is securing with regard to Quarterly Reports 1 and 2, Technical Report 39, and the Collins Radio publication sounds like a good idea and should simplify the testimony.

We checked with Judge Hoffman's clerk this morning and find that his trial calendar is moving as he had planned. The clerk suggested that he would not be able to give any definite information regarding your call until three or four days before the date it is set. Presumably you will go to trial on or shortly after May 1.

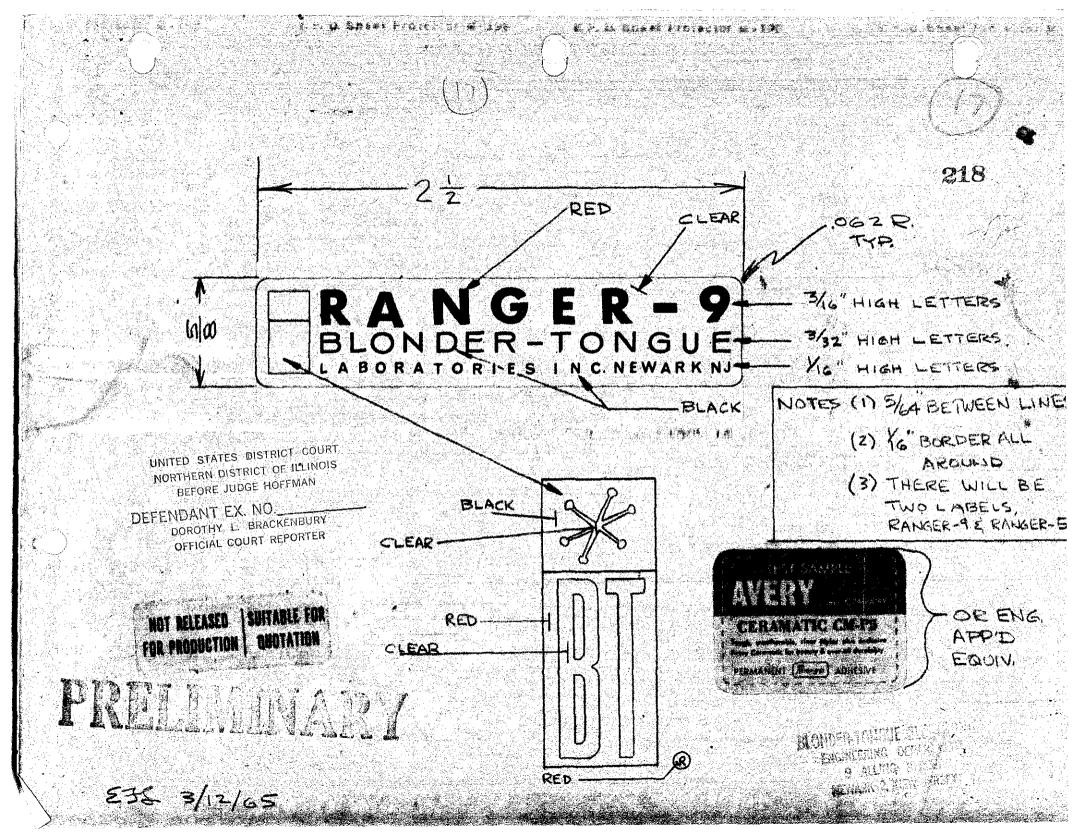
Very truly yours,

Dielo

Richard S. Phillips

RSP: iag

PLEASE RETURN THIS ENGINEERING DEPARTMENT 217 Sweet Reply BLONDER-TONGUE LABORATORIES, INC. 9 ALLING STREET, NEWARK, N. J. 07102 WES -DG 66 HARKETING-5 & 9 Element Message FOR CONSIDERATION ETC PLEASE APPROVE AND/OR COMMENT. NEED VO LATER THAN 3/19/65 ORIGINATOR - DO NOT WRITE BELOW THIS LINE Reply UNITED STATES DISTRICT COURT NORTHERN DISTRICT OF ILLINOIS BEFORE JUDGE HOFFMAN DEFENDANT EX. NO. DOROTHY L. BRACKENBURY OFFICIAL COURT REPORTER SIGNED ADDRESSEE - RETURN WHITE COPY

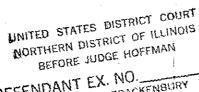




## UHF GOLDEN DART Outdoor Periodic Antenna



175



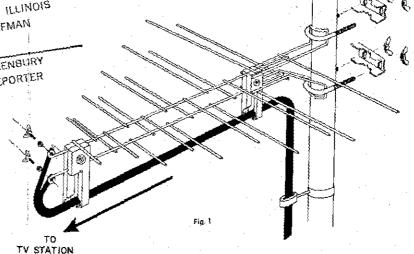
DEFENDANT EX. NO.

DOROTHY L. BRACKENBURY

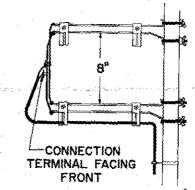
OFFICIAL COURT REPORTER

#### INSTALLATION INSTRUCTIONS

- 1. Mount antenna as shown in Fig. 1.
- 2. Assemble thumb screw and stripless washer on the flat side of the threaded stud.
- Slit twin lead and flatten or trim end to fit under stripless washer. Note: Low loss foam filled UHF lead is recommended.
- 4. Tighten thumb screw and check to see that stripless washer pierces insulation and makes contact with wire.
- 5. Snap twinlead into insulating fingers and use a standoff close to the antenna as shown.



U.S. Patent 3,016,510 and Foreign Patents, Patent Pending,



#### For Weak Signal Areas Stack Two Darts With Kit 3519

- Attach stacking bars as shown in Fig. 2.
   Note: bars are attached by slipping over hollow threaded studs on antenna. See Fig. 3.
- 2. Attach downlead to center of stacking bars and dress thru insulators on bottom Dart, as shown in Fig. 2.



#### ASSOCIATED EQUIPMENT

Fig. 2

- 1. ABLE U-2 High gain all channel transistorized 300 ohm mast mounted UHF amplifier.
- 2. UHF-2 UHF Line splitter to feed two TV sets from one antenna or to connect two Darts facing different directions into one down lead.
- 3. A-107 Use to combine signals from UHF and VHF antenna as well as splitting UHF-VHF signals from one down lead.
- 4. CMB-92U Use to run 75 ohm shielded cable in high interference areas.
- 5. Complete line of UHF converters for the home and for Master Antenna Systems.

#### LOOK TO B-T AS THE LEADER IN UHF RECEPTION AIDS



bome TV accessories • UHF converters • master TV systems industrial TV systems • closed circuit TV systems

Oct 65

**☆**6510390

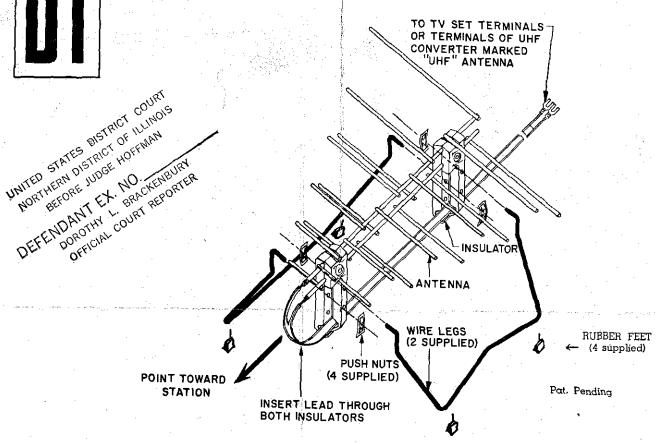
Canadian Div.: Benco Television Assoc., Ltd., Toronto, Ont.



## BLONDER - TONGUE

## GOLDEN ARROW

INDOOR UHF ANTENNA



#### ASSEMBLY INSTRUCTIONS

Check contents for the following:

- A. (1) antenna assembly (with attached twinlead) (2) wire legs
  - (4) push-nuts and (4) rubber feet (enclosed in plastic bag)
- Insert lead through both insulators, as shown.
- Install wire legs, as shown. (Be sure to use top holes of insulator).
- Attach rubber feet as shown.
- If T.V. set has built in UHF tuner, attach lugs of antenna lead directly to terminals on set marked "UHF" antenna. If a UHF converter is employed, install converter following the manufacturers instructions. Attach lugs of antenna to terminals of converter marked "UHF Ant".

#### POSITIONING THE ANTENNA

Best results are obtained by the careful tuning of UHF T. V. set or T. V. set/converter in combination with the correct positioning of the antenna toward the T.V. station. Face short-element side of antenna

toward T.V. station. Follow manufacturers instructions for tuning UHF T. V. set or T. V. set/converter. Slowly rotate antenna for best picture and sound. Quality of reception may possibly be improved by a slight re-tuning of the T.V. set fine tuning control.

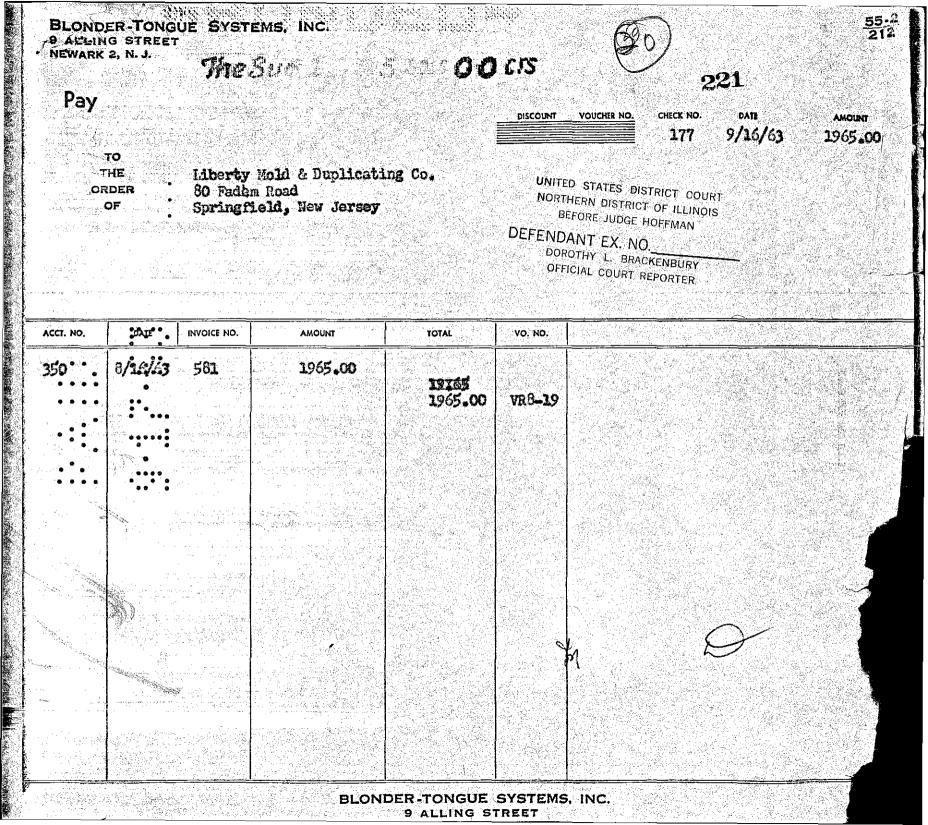
#### B-T AS THE LEADER IN UHF RECEPTION AIDS LOOK TO



home TV accessories . UHF converters . master TV systems industrial TV systems · closed circuit TV systems

6510416☆

TE	- (More Regional Services Property Property Property Property Property Property Property Property Property Pro-	TER HWY. LIBERTY ST.	PRICE	P/O
OUNT F, O. B.	VIÁ	TO	FR'C5	3 - 1 <b>1 1 1 1 1 1 1 1 1 1 1 1 1 1 1 1 1 </b>
	DESCRIPTIO			
	NORTHERN DISTRICT	OF ILLINOIS		
	BEFORE JUDGE HO	JEF-MAN		10 (1985) 18 (19 10 10 10 10 10 10 10 10 10 10 10 10 10
	DEFENDANT EX. NO.  DOROTHY L. BRAC  OFFICIAL COURT R	VENDONA		
	PRINT OR TY	DE		



	Refered From	1 Dualetestin	i O	Complete Date	No. 60522
	PUR. ORDER NO. VIA E	. Vendir	MAYBILL M	D. NO. PKGS. WEIGH	Trans. Charges
	PART NO.	G □ OFFICE □ LAB.	MAINT OTHER	Prepaid Colle	ct Cash Charge
RECEIVING	QUANTITY RECEIVED	- Ampleta	mel		
DATA	OUANTITY PURCHASED OVER				
B	SHORT		rupan J		
AUDIT	WEIGHT & CARTONS			1 A/ St	
TVCOVENC++	INSPECTION REPORT NO.			YIP JI	
INCOMING: INSPECTION DATA	INSPECTION COMPLETED	UNITED STAT	ES DISTRICT COURT		
	INSPECTOR	BEFORE DEFENDANT	JUDGE HOFFMAN		
		DOROTHY	L. BRACKENBURY COURT REPORTER		
REMARKS					
RR-101-5M-128					

	Flecgived, Fro	es mells	Justa	tong (d		Partial 22 Complete I	cie 🦓 🔹 🚂	50534 9- 1963 RANS. CHARGES
	F 20318		<b>3</b>	cr <b>/</b> / z. r.			8	
•	STOCK [		OFFICE   LAB.	☐ MAINT.	OTHER	☐ Prepaid	Collect 📋	Cash 🔲 Charge
	part no. 1.		2.	3.		4	5.	
RECEIVING	QUANTITY RECEIVED	1- 1	anulte m	all-	Clamer of	utlos	V. A.	antonna
DATA	QUANTITY PURCHASED							
	OVER		Note -	This	u a res	reis.		
	SHORT							
	WEIGHT & CARTONS					11	Z	
o Villago A. Villago Jacobs IXA et l'Astronomi						1111-A		
incoming •	INSPECTION REPORT NO.					10"1		
NSPECTION	INSPECTION COMPLETED		INITED STATES DI	STRICT CO	JRT OIS			
	INSPECTOR		INITED STATES DI NORTHERN DISTRI BEFORE JUDGE	HOFFMAN				
		DE	FENDANT EX.	NO	iY			
			DOROTHY L. COU	RT REPORTE	R			
REMARKS •								
RR-101-5M-12a								

	Comment of the second of			hase ore	YER WAR			177
DATE	RECEIVING NO.	QUANTITY	DATE	RECEIVING NO.	QUÁNTITY	DATE	RECEIVING NO.	QUANTITY
		9 3				***	224	
		35794A175, 311	8/16/63	60522	$\mathcal{A}^{-1}$			
					<b>16</b>	* 902	18-790	
то	Liberty l		glicovin	<b>1 (0)</b>		ran an arraya		
	Operation	Rood Sid, Nov	Jermy .	n 35	70	D	АТЕ <b>6/2</b> 3/	
				火ベ	SHIP ,TO: 🕌	LOI HCCAT TOUTH, NO	tar Elgin. • Incom	
ATT:	Ma G. N	escholor				SHIP VIA		
h daga da daga 1 Marangan			Dell'ire		10 10 10 10 10 10 10 10 10 10 10 10 10 1	Xaux	<b>Leud</b>	
OUR PART	NO. QUA	NTITY		DES	скірт) с	<b>N</b>		PRICE
· eznus			nia la p	un enties	tention !	a bulld	tone (1) i	1969.00
* • • · · · · · · · · · · · · · · · · ·				y injecti ow imp. (				
			ald-to b	e cood for	our Van I	2000 D-26	designation (	
	•							
			LINI	TED STATES	DISTRICT CO	URT		
			NO	RTHERN: DISTI BEFORE JUD	rigt of illing Se Hoffman	igiə		
			DEFE	NDANT EX.	NO	<b>Y</b>		
				OFFICIAL COL	irt reporte	R.		
		   ni	ELIVERY SC	HEDULE		wa In m	e niemės	
					ANG.	19, 1963		
<b>)</b> \								
TED O	TO CONDITI N REVERSE er must appea	SIDE			ELECTI	ROCOMP	, INC. $\mathbb{Q}$	
	cking Slips &		erriid R. )	MOIT	PU	RCHASING AGEN	T	Tree of the second
				Programme of the second			Andrews Comments	

(7-0)

## LIBERTY MOLD & DUPLICATING CO.



Complete Services for the Plastic and Die Casting Industry

ENGINEERING . DUPLICATING & ENGRAVING . HOBS & HOBBING . ELECTRIC DISCHARGE MACHINING

80 FADEM ROAD

SPRINGFIELD, NEW JERSEY

DRexel 6-8300

Invoice No 581

Sold to

Electrocomp, Inc.
9 Alling Street
Newark, New Jersey

350 ×

Terms: Net 30 Days NO DISCOUNT

This is your authorization to build one (1) kmm cavity injection mold for clamp, outdoor antenna per drawing # M-1552-B enclosed. This mold to be used in our Van Dorn H-260 molding machine

\$ 1,965.00

Due Date Rec'd. Price Date Number INVOICE AMT. Account G/L Number Amt. Account G/L Number Amt. P/0 # Ext.

"Seller represents that with respect to the production of the article and/or the performance of the services covered by this invoice, it has fully complied with section 12(a) of the Fair Labor Standards Act of 1938 as amended."



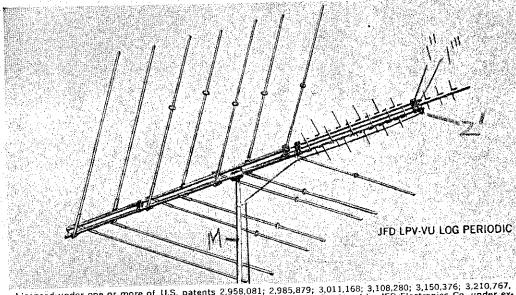
LMS 1M 12-82



Back in 1962, we invented a new kind of TV antenna.

UNITED STATES DISTRICT COURT NORTHERN DISTRICT OF ILLINOIS BEFORE JUDGE HOFFMAN

DEFENDANT EX. NO. DOROTHY L BRACKENBURY OFFICIAL COURT REPORTER



Licensed under one or more of U.S. patents 2,958,081; 2,985,879; 3,011,168; 3,108,280; 3,150,376; 3,210,767, RE. 25,740 and additional patents pending in U.S.A. and Canada. Produced by JFD Electronics Co. under exclusive license from the University of Illinois Foundation.

ANDREWS ELECTRONICS 1500 W. Burbank Boulevard Burbank, California DEAN'S ELECTRONICS

DEAN'S ELECTRONICS
2310 Long Beach Boulevard
Long Beach, California
GROSSMAN & REYNOLDS
1800 West Valley Boulevard
Alhambra, California
MARCUS ELECTRONICS
5751 W. Pico Boulevard
Los Angeles, California

MARTIN DISTRIBUTING COMPANY

2509 East Florence Avenue Huntington Park, California HURLEY ELECTRONICS

HURLEY ELECTRONICS

2101 N. Fairview, Santa Ana, 638-7220

In: Inglewood, 679-2276 Ontario, YU 6-6638; San Bernardino, TU 5-0721; Long, Beach, HE 6-8268; Oxnard, HU 3-0133; Oceanside, SA 2-7694.

PAPEL BROTHERS

4652 E. Third Street Los Angeles, California

RABER WHOLESALE ELECTRONICS

RADEK WHULESALE ELECTRONICS

265 So. Laurel St., Ventura

116 No. Nopal St., Santa Barbara

RADIO PRODUCTS SALES

1501 So. Hill Street

Los Angeles, California

WESTERN RADIO & T.V.

1415 India Street

1415 India Street
San Diego, California
VALLEY RADIO SUPPLY

1134 33rd Street Bakersfield, California

## NOV 14 1968 PINE DEREEGION AND CONQUERE

We did not improve on an old antenna. We started from scratch to design a new one. Really new.

It wasn't easy. And it wasn't cheap. But it worked like mad.

We called it the LPV Log Periodic. Its per-formance caught our competitors with their charts down. But it wasn't long before they came up with LPV copies in every way—except in performance.

Meanwhile back at the JFD labs in Champaign, Illinois, our scientists and engineers continued their "assault on perfection." In 1963, they again shattered antenna precedent by coming up with the first combina-tion VHF/UHF/FM log periodic antenna, the LPV-VU. Instead of three different antennas, installers now needed only one LPV-VU and one downlead.

Our competitors scoffed at the idea. They said it couldn't be done. Until the "eye-popping" results started to roll in. Then there was a mad scramble for the LPV-VU band-

These "me-too" antennas looked like the LPV-VU Log Periodic. Sounded like it, too. But their charms were skin-deep.

Only the JFD LPV-VU delivered deluxe 82channel log periodic performance. Because only the JFD LPV-VU followed the genuine patented log periodic concept of the University of Illinois Antenna Research Laboratories. Thanks to the protection of elever different LPV-VU U.S. patents issued and pending-more than those of any other antenna.

You would think by now our Research and Development people in Champaign would leave well enough alone. But no. These "Young Turks" have gone and done it again. This time it's a new all-band log periodic design—the LPV-CL Color Laser. (Must be that "assault on perfection" bug they've still got up their polipear recorder.) got up their polinear recorder.)

Why did we call it the Color Laser?

Well, engineers tell us that laser light beams with their tremendous bandwidth capacity are the communications carrier of the future.
And we believe that our new VHF/UHF/FM
Color Laser with its extreme bandwidth,
among other unique characteristics, is the antenna of the future—only it's available to you now. How does the Color Laser deliver unsurpassed natural color, black and white across 82 channels, and FM, too?

Three reasons: (1) Patented \*VHF "cap-electronic" Log Periodic V Design, (2) a new UNITED STATES DISTRICT COURT

NORTHERN DISTRICT OF ILLINOIS BEFORE JUDGE HOFFMAN


broad band UHF "zoned" trapezoid driver, (3) a new disc-on-rod UHF director system. And there are patents issued and pending on

We've also spun off the LPV "cap-electronic" Log Periodic section of the Color Laser. It arms the heart of a great new VHF antenna series we've named the LPV-TV.

This "assault on perfection" of ours involved a complete new mechanical design, as well. Results: "fast-lok" element brackets, "hot" twin booms (no lossy harnesses or transformers), new-super-strength double U-bolt profiles, high reliability cylindrical capacitors, plus our electrically conductive gold alodized aluminum.

If you're the breed of professional contract installer or self-servicing appliance dealer who never settles for less than the best, we have a suggestion. Use a JFD LPV-CL Color Laser or LPV-TV Color Log Periodic on your next installation. See what it feels like to install the best of all in performance and customer satisfaction.

You will also see why our research and development people have now changed their watchword from "assault on perfection" to 'perfection conquered".



Licensed under one or more of U.S. Patents 2,955,287 and 3,015,821 and additional patents pending.



#### JFD ELECTRONICS CO.

15th Avenue at 62nd Street, Brooklyn, N.Y. 11219

JFD International, 64-14 Woodside Ave., Woodside, N.Y. 11377 JFD Canada, Ltd., Canada JFD de Venezuela, S.A., Avenida Los Haticos 125-97, Marucaibo, Venezuela

#### QUEMENT ELECTRONICS

1000 South Bascom Avenue San Jose, California

#### WHOLESALE RADIO & ELECTRIC SUPPLY COMPANY

1348 El Camino Real San Carlos, California

#### REDWOOD ELECTRONICS SUPPLY COMPANY

711 Summer Street Eureka, California

WHOLESALE RADIO & ELECTRIC SUPPLY COMPANY 1116 Folsom Street San Francisco, California 94103 Also in Petatuma

801 Seventh Avenue
Oakland, California
DUNLAP ELECTRONICS
1800 - 18th Street
Sacramento, California 95809 Also in: Chico, Vallejo, Modesto, Fresno, Walnut Greek, Bakersfield, Marysville, Stockton, Merced, Redding and Reno, Nevada

CASS ALTSHULER



#### ENGINDALITED ISCATES; DISTRICTE: MOUSE 178

NORTHERN DISTRICT OF ILLINOIS

BEFORE JUDGE HOFFMAN

TOS

GEORGE KAPLAN

DEFENDANT EX. NO.

June 30, 1965

FROMS

ABE SCHENFELD

DOROTHY L. BRACKENBURY

OFFICIAL COURT REPORTER

SUBJECT: ANTENNA PIELD TRIP TO GEORGIA (JUNE 8 - JUNE 11)

#### 1. ARRIVAL AND FRE-TESTING CONFERENCE

- I.I UPON ARRIVAL AT ATLANTA AIRPORT, WE DROVE DIRECTLY TO THE SPECIALTY DISTR. CO. AND MET J. E. EAYON (STUMPY), GENERAL SALES MANAGER, AND HERSHALL BAGWELL, MANAGER OF THE ATLANTA BRANCH.
- 3.2 WE ASSEMBLED A COLOR RANGER-5 AND A U-RANGER AND POINTED OUT ALL THE FEATURES.
- 3.3 STUMPY THEN SUGGESTED WE START OUR FIELD TESTING IN NORTH
- 2. FIRST LOCATION NORTHWEST OF ATLANTA
  - 2.1 WE MET W. I. KAYLOR, MANAGER OF SPECIALTY DISTR. BRANCH.
  - 2.2 WE WERE INTRODUCED TO THE LOCAL DEALER AND LEARNED THAT A SEVERE GHOST PROBLEM EXISTS THROUGHOUT THE AREA ON CHANNEL 2 A MAJOR COLOR STATION (WILLS AND TALL TREES THROUGHOUT).

    OTHER CHANNELS IN THE AREA ARE 5 AND 11.
  - 2.3 WE LEARNED THAT MOST NEW INSTALLATIONS ARE FOR COLOR SETS.
  - 2.4 Most installations use the Channel Master cross fire series antennas as they found to reject ghosts best of all other antennas.
  - 2.5 THE JFD LPV SERIES HAS POOR LOBE REJECTION.
  - 2.6 THE TEST WAS CONDUCTED AT A NEW COLOR INSTALLATION, A ONE-STORY PRIVATE HOME. A CHANNEL MASTER 3605 7 ELEMENTS WAS INSTALLED BUT DIDN'T ELIMINATE THE REFLECTIONS ENTIRELY.
  - 2.7 AFTER VIEWING THE PICTURE'S WE INSTALLED THE COLOR RANGER-5 ON A PORTABLE POLE SLIGHTLY UNDER THE HEIGHT OF THE EXISTING ANTENNA AND APPROXIMATELY 15 FEET AWAY FROM IT IN LINE WITH THE TRANSMITTER.
  - 2.8 THE DEALER AND TWO OF HIS SERVICEMEN CLAIMED THAT OUR COLOR HANGER-5 PERFORMS SLIGHTLY BETTER THAN THE CHANNEL MASTER 7 ELEMENT ANTENNA FOR GHOST REJECTION ON CHANNEL 2 AND DELIVERED SLIGHTLY CRISPER SIGNALS ON CHANNELS 5 AND 11.

- 2.9 THE COLOR RANGER-10 WAS SUBSTITUTED FOR THE COLOR RANGER-5 AND ODDLY ENOUGH DID NOT SNOW AN IMPROVEMENT ON CHANNEL 2 OVER THE COLOR RANGER-5. (THE COLOR RANGER-10 HAS AT LEAST 1000 BETTER BACK LOBE REJECTION).
- 3. SECOND LOCATION MARIETTA
  - 3.1 WE MET MR. DUPRI, DEALER.
  - 3.2 Mr. Dupri informed us that there is a severe ghost problem on channel 2.
  - 3.3 MR. DUPRI TRIED ALL ANTERNA AND FOUND CHANNEL MASTER CROSS FIRE SERIES TO PERFORM BEST.
    - 3.3.1 HE CANNOT USE THE JFD LPV IN MOST OF HIS LOCATIONS.
      HE FOUND THAT THE JFD LPV HAS MORE GAIN IN THE HIGH-BAND THAN THE CHANNEL MASTER AWTENNA.
    - 3.3.2 HE FOUND THE WINEGARD ANTENNAS TO HAVE LARGE VARIATIONS IN GAIN ON CH-6% (WE SUBSTANTIATED HIS OBSERVATION IN THE LAS).
    - 3.3.3 MOST NEW INSTALLATIONS ARE COLOR SETS.
    - 3.3.4 THE CHANNELS IN THE AREA ARE 2, 5, 11, 30% CH+30 IS AN EDUCATIONAL CHANNEL AND IS NOT POPULAR AT ALL.
  - 3.4 THE TEST WAS CONDUCTED AT A NEW INSTALLATION (COLOR SET).
    A CHANNEL MASTER 3504 IT ELEMENTS ALREADY INSTALLED AND A SLIGHT GHOST ON CHANNEL 2 WAS OBSERVED.
  - 3.5 THE COLOR RANGER-10 WAS SUBSTITUTED FOR THE EXISTING ANTENNA AND WAS RATED TO PERFORM APPROXIMATELY THE SAME AS THE CHANNEL MASTER 11 ELEMENTS.
  - 3.6 Mr. Dupri showed enthusiasm. His reason was that as a logperiodic it performed better than the JFD antennas, had more H.B. gaim than the C.M. And the same lobe rejection.

HE INDICATED THAT HE WOULD LIKE TO TRY OUR ANTENNAS IN OTHER LOCATIONS AND GRAHAM SISSOM PROMISED TO SUPPLY HIM WITH A FEW ANTENNAS.

- 4. THIRD LOCATION ROME
  - 4.1 Rome is situated approximately half way between Atlanta and Chattanooga. Tennessee. 60 miles from each.
  - 4.2 RECEPTION ISS CH 3, 9, 12 FROM CHATTANOOGA AND CH 2, 5, 11 FROM ATLANTA.

In 2 from Atlanta is a major color station. Since malp of the town (60,000 pop.) is blocked and cannot receive of 2 mon that the to rely on the 3 (oblor) from Shattain hoose. A sevent chost problem exists on on 32

- 1.3 TEST CONDUCTED AT SAVAGE ELECTRONICS AND TV SERVICE. MR. STEVE SAVAGE 3 OWNER (DEALER).
- While Mr. Savage Chains That The C.M. CROSS FIRE 3601 23 ELEMENTS HAS BERY GROST REJECTION (BUT DOES NOT SOLVE THE PROBLEM COMPLETION)
  - 4.4.1 THE JPD LPV-10 HAS SETTER H.B. SAIN AND WE USES IT UDO THE ATLANTA STATIONS ONLY (ON 2. 5. 11).
  - 4.4.2 He uses the Kay-Townes antiennas which are direct copies of the Channel Master 3601 are the JFD LPV-14. (The Hay-Townes plant is only a few miles away).

HI AGRESS THAT THE MAY-TOWNES ARE SOMEWHAT FLINSY IN CONSTRUCTION BUT OTHERWISE FOUND TO PERFORM EXACTLY AS THE CRICINAL MODELS.

- $L_{1.5}$  On his test site he has a few C.W. Gross fires and a few LPV-1APA Houriso with a rotator to orient the antennas foward atlanta or Chatchogoga.
- 4.6 A DIRECT COMPARISON BETWEEN THE C.M. 23 ELEMENTS AND THE COLOR RANGER-10 (SAME MAST) SHOWED THAT THE C.M. ANTENNA HAD A SETTER GROST REJECTION ON CH 3. ALL OTHER CHANNELS HERE APPROXIMATELY THE SAME. (SET CHART).
- 6,7 A DIRECT COMPARISON BETWEEN A JFD LPV-14 COPY BY KAY-TOWNES AND THE COLOR HANGER-10 PROVED OUR ANTENNA TO BE SUPERIOR ON CHOST REJECTION AND GAIN ON CH 3. THE GAIN COULD EASILY BE NOTICED ON THE SCREEN.

k, , 8	puntamenta a constitui in mus	ELEMENT	S VS COLOR	FANCER DO CONTRACTOR OF THE PROPERTY OF THE PR
		Sie. Level C.M. 3601	23 EL. Sound	SIG. LEVEL COLOR RANGER-IC FIX:
ATLANTA		170:1V - 170:1V - 45:1V	165/2M 173/2V 60/2V	170u <b>V</b> 180uV 130uV 130uV 53u <b>V</b> 38uV
CHATTANOOGA		110HA 110HA 1400AA	250µV 50µV 65µV	330uV 27CuV V403 V4011 V417 714V

}. }.9↑	Newschulder - man taged a processes and a second a second a second a second a second and a second a se	1 DV on 1 W
	SIG LEVE - SCUBOL - SCUBOL	SIG. LEVEL  C. M. 23  FIX:  SOUND  LOUV 300 LV
CHARTANGOGA	27544° 22548° 6548 14048 6548 22048 3548 Indiana Cara Maria Indiana Cara Cara Cara Cara Cara Cara Cara C	VH08 AH521 VH08 AH521 VH08 AH621

& NOTE LOW LEVEL

### 5. FOURTH LOCATION - STATESBORD

- 5.1 STATESBORD IS APPROXIMATELY 250 MILES SOUTH OF APLANTA RECEIVING SMANNELS 3. 6, II. APPROXIMATELY 45.50 MILES FROM SAVADNAR AND CHANNELS 6. 12. APPROXIMATELY 60 MILES. (CM 6 ID MAJOR COLOR STATION).
- 9.2 LOCATION: DATH'S TV SALES AND SERVICE.
- 5.3 A WINEGARG CLARA ANTENNA WITH A HAST MOUNTED BOOSTER AND ROTATOR (ISUS CAIN, MINEGARD). MOUNTED ON TOP OF A ROTATOR (ISUS CAIN, MINEGARD). APPLIFICATION IS PROVIDED AT THE UST LOGATION. (BEROLD AMP.)
  - 5.3.1 Two stacked comigals (Kay-Townes) Mounted Approxi-
- 5.4 THE COLOR RANGER-10 WAS MOUNTED APPROXIMATELY 25 (FT. HIGH. (SAME HEIGHT AS THE STACKED CONTIGALS).
- 5.5 THE COLOR BINGER-10 PULLED IN FAIGLY CLEAR SIGNALS AND WAS JUDGED BY THE CHIEF TECHNICIAN AND TWO SERVICEMENT TO PERFORM AS WELL AS THE BEST ANTEGNA TRIED AT THIS LOCATION.
- 5.6 COLOR PERFORMANCE (CH. 6) WAS JUDGED BEST AND WAS MUCH BETTER THAN THE CL-/MF WINEGARD. (MIGHT BE DUE TO THE BOOSTER ON THE WINEGARD).
- 5.7 THE STACKED COMICALS DELIVERED VERY SHOWN SIGNALS WHICH WERE COMPLETELY UNVIEWABLE. WE GOLON RANGER-10 HAD AT LEAST 6-1009 HORE GAIN.

6. PRICE COMPARISON

eranik, "Ada ali melan kanganan melanik da di dianggan menangkan kantanggan bangkan ada salam menang Bangkan kangan penganggan penganggan penganggan penganggan penganggan penganggan penganggan penganggan pengan		DEALER	
MODE!	LIST	IZ & UP	DIST
JFD LPV-11	\$ 39.95	\$ 19.98	14.58
JFD LPV-14	49.95	24.98	17.98
CHANHEL MASTER 3605(7)	14.95	9,00	5.40
CHANNEL MASTER 3604(11)		# ** '.	7.92
CHANNEL MASTER 3601(23)	49.95		17.93
GOLOR RANGER-5	1	144 ANTENNAS	
COLON RANGER-10		FREIGHT PREPAID	1 00°21
ing and the second seco	aranta armini andionario	Transport of the last property and the contract of the contrac	


#### 7. CONCLUSIONS AND OBSERVATIONS

- 7.1 STUMPY EATON, GENERAL MANAGER OF SPECIALTY DISTR. Co., HERSHALL BAGWELL, MANAGER OF THE ATLANTA STORE AND ALL DEALERS LIKED THE MECHANICAL CONSTRUCTION.
- 7.2 ALL DEALERS AND TECHNICIANS CLAIMED THAT OUR ANTENNAS PERFORM BETTER THAN THE JFD LPV ANTENNAS, AND THAT THE CHANNEL MASTER CROSS FIRE ANTENNAS HAVE BETTER BACK LOBE REJECTION THAN OUR ANTENNAS.
- 7.3 DEALERS SEEMED TO HAVE A GOOD, PRACTICAL ANTENNA KNOWLEDGE.
  THEY ARE FAMILIAR WITH THE MAJOR ANTENNAS ON THE MARKET AND
  HAVE AN IDEA HOW THEY PERFORM.
- 7.4 Dealers showed a great concern over the performance at Each home installation. Even when the customer was satisfied, the dealers had to be satisfied and DID all they could to improve reception.
- 7.5 MANY DEALERS SHOWED ENTHUSIASM FOR OUR ANTENNAS AND OFFERED THEIR HELP IN FUTURE TESTS.
- 7.6 STUMPY EATON CLAIMED THAT THE JFD LPV-11 AND LPV-14 ARE THE BEST SELLERS. HE WAS NOT AWARE OF THE GHOST PROBLEM ON CHANNELS 2 AND 3 THAT EXISTS THROUGHOUT THE AREA, NOR WAS HE AWARE THAT THE CHANNEL MASTER ANTENNAS WERE USED BY THE DEALERS AND SELLING THAT GOOD.
- 7.7 STUMPY EATON, UPON LEARNING OF THE SUCCESS OF THE CMANNEL MASTER ANTENNAS, INCCATED THAT HE WOULD LIKE OUR ANTENNAS TO PERFORM BETTER.
- 7.8 JFD ENGINEERS ARE CONSTANTLY MAKING FIELD TRIPS AND ARE FIELD TESTING ANTENNAS AND BOOSTERS.

- 7.9 THE REMBRANDT INDOOR ANTENNAS ARE GOOD SELLERS IN THE SOUTH.
  THE SALESMEN ARE GETTING \$0.50 FOR EVERY ANTENNA THEY SELL
  FROM THE MANUFACTURER.
- 7.10 THE JERROLD COLOR GUARD CAMPAIGN HAS NO IMPACT.
- 7.11 ROTATOR SALES ARE NOT GOOD.
- 7.12 IN THE FUTURE, IT SEEMS ADVISABLE TO INVESTIGATE THE PROBLEMS OF THE SPECIFIC MARKET IF WE PLAN TO INTRODUCE AN ANTENNA IN THAT MARKET. THE ESTIMATED SALES FOR THIS AREA (2,000 ANTENNAS PER WEEK) SHOULD HAVE WARRANTED AN INVESTIGATION OF THIS AREA AND WHETHER THE NEED FOR CUSTOM-MADE ANTENNAS WOULD HAVE BEEN TO OUR ADVANTAGE.
- 7.13 AS A RESULT OF THE ABOVE FINDINGS. A COLOR RANGER-12 WAS DESIGNED (WHICH IS EQUIVALENT OR SUPERIOR IN PERFORMANCE TO THE C. M. 18 ELEMENT ANTENNA) AND SHIPPED TO GRAHAM SISSOM FOR FIELD TESTING.

#### DISTRIBUTION LIST:

- 1. BLONDER
- J. BALASH
- H. GILBERT
- D. HELHOSKI
- G. KAPLAN
- G. SISSOM
- B. TONGUE
- ALL PROJECT ENGINEERS



SOLÓ
TO TATATE EL COT SUP
TO FILOMACIN UT
LICENTON OLT 1990

CUST NO.

235

SHIP

TO SAME ABARDONE

TERMS! NET CASH 30 DAYS 2% DIS-COUNT FOR PAYMENT AS FOLLOWS! INVOICES DATED 1ST TO 15th PAID ON OR BEFORE 25th OF MONTH. INVOICES DATED 16th TO 31ST PAID ON OR BEFORE 10th OF FOLLOWING MONTH. DISCOUNT STARTS FROM DATE OF

IST. ORDER NO.	ORDER DATE REP. DATE SHIPPED	INVOICE DATE	INVOICE NO.	
QUANTITY	DESCRIPTION	UNIT PRICE	AMOUNT.	
1.9	G = A = 3520	2/67	80   0 a	
	UNITED STATES DISTRICT COURT NORTHERN DISTRICT OF JULINOIS BEFORE JUDGE HOFFMAN			
	DEFENDANT EX. NO.  DOROTHY L. BRACKENBURY  OFFICIAL COURT REPORTER			
				19. S
PING CHARGE	EXP C			
OTES BACK ORDER AND DATE	THE PARTY OF THE P	INVOICE TOTAL \$	3.65 O.4	

PLO	NI	DER		ONG	U田 (o Allin	) ; \$1., Ne	) vark,	N. J./M	Arket 2-81	0  SI @
10	CAT	S DIST URCH 37 UR ALAS	CO REE IAMA			CUST NO	RMS: NE DUNT FO VOICES L BEFORE VOICES L BEFORE	T CASH 34 R PAYMEN PATED 1st 25th OF 1 25th OF 1 ATED 1st Of 1 10th Of FO	236 T AS FOLLO TO 15th PAID MONTH. TO 31st PAID LLOWING MON FROM DATE	DIE O WS: ON ON ON OF
CUST: ORDER NO. 3		ORDER DATE 091763	REP.	DATE SHIPPED	INVOICE	DATE	6.3	INVOICE N	o. 712	0. - 0
QUANTITY 4.0	0 1		RIPTION	09275	dan kananan	IT PRICE		AMOU 109	alleger in a projective vision	
	<b>D</b> E	UNITED STATES NORTHERN DIST BEFORE JUI FENDANT EX DOROTHX L OFFICIAL CO	DGE HOFF NO BRACKE	MAN.						
SHIPPING CHARGE	·Uni		wr.U. 3	Ф no. ctnsO Э		FOTAL C				0
AND DATE	DER 1		BOOKKEE	Mig Oset	THANDICE	TOTAL \$	10) (40) (4) (3)	209.	44	0

4,5

177

Ž. 

30

# BEONDER CLEBORGIOS Inc./9 Alling St., Newark, N. J./Market 2-8151

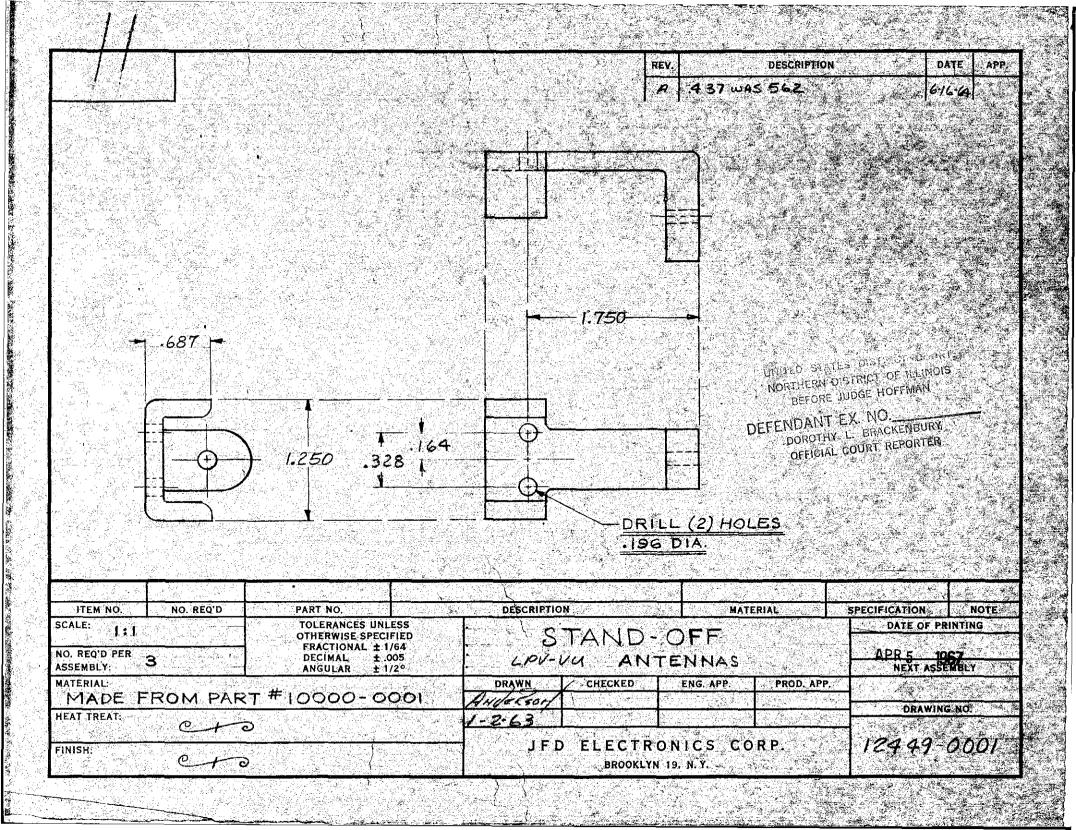
SOLD TO SPECIALTY DISTRICO TO SOLD UNIPER STANCE ATLANTA GA 50300

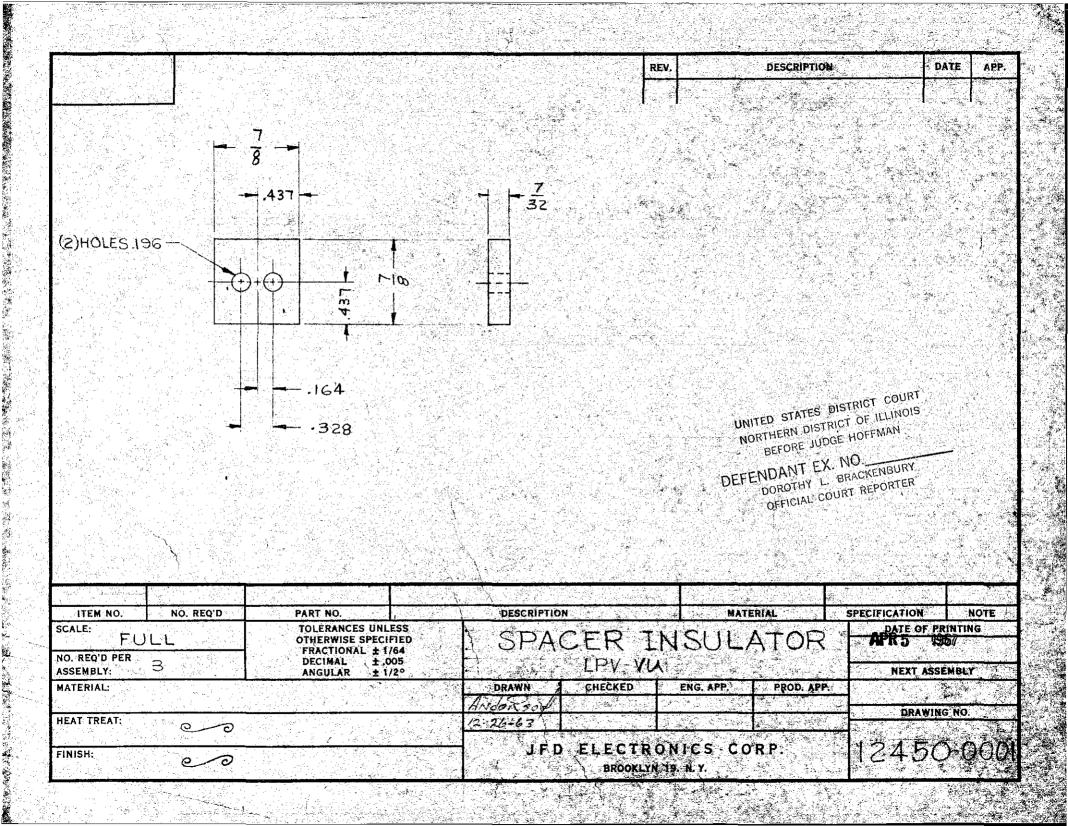
SHIP. SPECIALTY DIST CO STO SPECIALTY DIST CO SLA E BROAD ST SAVANNAH GA 31408 CUST NO.

237

TERMS: NET CASH 30 DAYS 2% DIS-COUNT FOR PAYMENT AS FOLLOWS: INVOICES DATED 1st TO 15th PAID ON OR BEFORE 25th OF MONTH: INVOICES DATED 16th TO 31st PAID ON OR BEFORE 10th OF FOLLOWING MONTH: DISCOUNT STARTS FROM DATE OF INVOICE

3 A V V UST ORDER NO. 3 3 7 7 9 9	ORDER DATE	INVOICE DATE	13020	
YEITHAUD L	DESCRIPTION  RANGER 5 LANGER 10	UNIT PRICE 750 1280	9.0 0.0 15.3 6.0	- - C
	UNITED STATES DISTRICT GOVER UNITED STATES DISTRICT OF ILLINOIS NORTHERN DISTRICT OF ILLINOIS			
	NORTHERN DISTRICT BEFORE JUDGE HOFFMAN  DEFENDANT EX: NO.  DOROTHY L: BRACKENBURY  OFFICIAL COURT REPORTER			
SHIPPING CHARGE VIA HE N *DENOTES BACK O AND DATE	N I S WIL & O NO CINS? *  RDER DONKEEPING DEPT	1 INVOICE TOTAL \$	243.60	

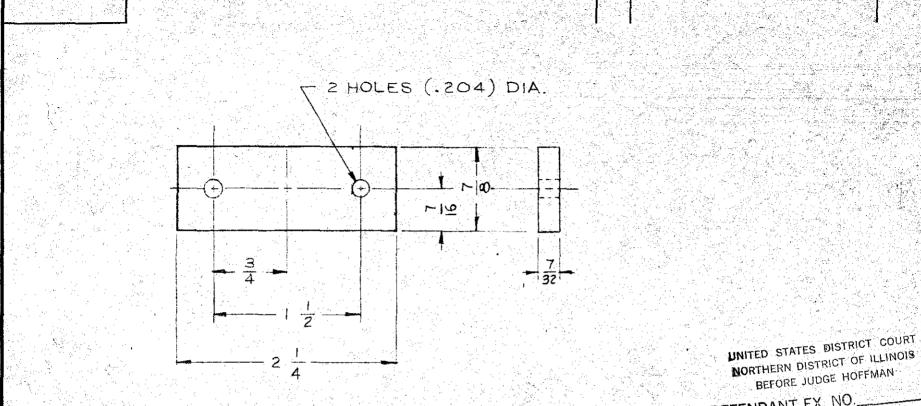




DESCRIPTION

DATE

REV.



NORTHERN DISTRICT OF ILLINOIS

DEFENDANT EX. NO.

DOROTHY L. BRACKENBURY

OFFICIAL COURT REPORTER

ITEM NO. NO. REQ'D PART NO.	DESCRIPTION	MATERIAL	SPECIFICATION NOTE
SCALE: TOLERANCES UNLESS OTHERWISE SPECIFIED FRACTIONAL ± 1/64	TAKE-OFF	Insulator	DATE OF PRINTING APR 5 1967
NO. REQ'D PER DECIMAL ± 005 ASSEMBLY: ANGULAR ± 1/2°	LPV-V	· 하고 🕶 사고 하는데 맛있어 있는데요. 맛이 그리고 하셨다는 것도 안 됐다. 나는데요.	NEXT ASSEMBLY
MATERIAL: 7		ENG. APP. PROD. APP.	
32×4 MADE FROM 85090	ANOCKSON		DRAWING NO
HEAT TREAT:			
FINISH:	JFD ELECTRON (BROOKLYN 15)	ICS CORP.	12451300


What does

[IF]

have that other TV

antenna manufacturers

wish they had?



the District Contract of the C

UNITED STATES DISTRICT COURT NORTHERN DISTRICT OF ILLINOIS BEFORE JUDGE HOFFMAN

DEFENDANT EX. NO.

DOROTHY L. BRACKENBURY

OFFICIAL COURT REPORTER

## Mr. Dealer:

Don't let other antenna makers "snow" you with claims of how their antenna "break-throughs" work so sensationally you hardly need a TV set to get a picture.

They've got little choice.

Ever since the LPV Color Log Periodic was introduced by JFD back in '62, our competitors' engineers have been going around in circles. They've copied it down to the rivets. They've camouflaged their use of the log periodic principle with terms such as "energy distribution."

They've imitated its name by callng theirs "V-log," "Super-log" and \_\_\_\_\_\_-log.

hey've tried to equal its performnce with "half-size" compacts out you can't send a midget to do man's job—this just doesn't ork.)

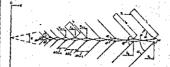
ey still don't know whether to lock it . . . fight it . . . join it . . . how to live with it.

e say the proof of it all is the picre your antenna delivers to your astomer's set. That is where the 'D LPV Color Log Periodic conlusively demonstrates its basic erformance superiority.

i you're looking to give your cusomers the finest and truest color ...crispest black & white ... mere 'HF and UHF channels ... even etter FM stareo—don't compronise your professional reputation with "antenna-compromises." Rely on the patented JFD LPV Color Log 'eriodic as do so many tens of housands of knowledgeable servce-dealers.

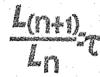
Ve don't expect you to take our vord for it either. Let the picture and your profits) be the proof.

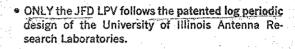
## Exactly WHAT the JFD LPV Color Log Periodic has that other so-called antenna "break-throughs" would like to have!

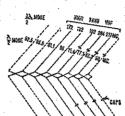


 ONLY the JFD LPV delivers genuine frequencyindependent performance. The entire antenna (not part of the antenna as in other ordinary antennas) responds to every channel.

XEBÔ







Only the JFD LPV uses Cap-Electronic (capacitor-coupled) elements. This permits (1) precise and independent tuning for optimum performance in both fundamental and harmonic modes—plus (2) increased capture area—plus (3) directors tuned to perform on all bands, not just one. The result is higher gain, narrower directivity, higher front-to-back ratios for brilliant color, better-than-ever black white—on channels 2 to 83.



NATIONALLY ADVER-TISED IN LIFE. Month after month, 32 million

readers of LIFE are being exposed to the reasons why the JFD LPV works hest.




COLORFULLY ADVER-TISED OVER TELEVI-SION. Spectacular mo-

tion-picture commercials in full-color are pre-selling millions of present and prospective color TV owners.

DIFFERENT LPV LOG PERIODICS TO CHOOSE FROM.
Interested in VHF? . . . UHF?
. . . VHF/UHF/FM? Whether it's just one band or all, town or country, you get the precise antenna-answer when you make it an LPV Color Log Periodic. Interested in more facts? Just write us.

MERCHANDISED IN DEPTH. Banners, direct mail, newspaper mats, radio/TV commercials . . . you name it JFD's got it to help you sell your way to top antenna profits.

A WORD ABOUT OUR PATENTS... Eleven different U. S. patents and patents pending embrace the scientific advances of the JFD LPV—more than any other outdoor TV antenna. Our competition's attorneys are burning the inidnight oil trying to find loopholes and ways to circumvent this patent protection which assures you of getting the only genuine antenna designed according to the original patented log periodic design of the famous University of Illinois Antenna Research Laboratories.



AT THE MOMENT OF TRUTH THE PICTURE IS THE PROO WHY JFD LPV COLOR LOG PERIODICS WORK BEST!

## JFD ELECTRONICS CORPORATION

15th Avenue at 62nd Street, Brooklyn, N.Y. 11219 JFD International, 64-14 Woodside Ave., Woodside, N.Y. 11377 JFD Canada, Ltd., Canada

. . . for more details circle 119 on postcard

copyright, 1966 by JFD

UNITED STATES DISTRICT COURT NORTHERN DISTRICT OF ILLINOIS BEFORE JUDGE HOFFMAN

# With EPD Program

#### Bonds are Redeemable In Merchandise Offered With Purchase of Tubes

BOSTON, MASS. - The DeMambro Radio Supply Co., parts distributing firm with headquarters at 1095 Commonwealth avenue, this city, has just launched an "EPD" (Extra Profit Dividends) promotion campaign on behalf of RCA and Sylvania receiving

Under this promotion, DeMambro gives its customers EPD savings bonds with the purchase of RCA and Sylvania receiving tubes. These savings bonds are redeemable in merchandise at the DeMambro headquarters in Boston or at one of the company's seven branches throughout New Eng-

In discussing this promotion, Joseph A. DeMambro, president of the distributing firm, said: "Because our dealers helped us grow during the past 30 years, we feel we want them to make extra money with their purchases from our firm." Mr. DeMambro is a former president and board chairman of the National Electronic Distributors Association.

DeMambro branches are located in Lawrence, Salem and Worcester. Mass.; Providence, R. I.; New London, Conn., and Manchester and Keene, N. H.

## Parts Makers to Hear Talk by Ad Official

WASHINGTON, D. C. - William S. Kirkland, chairman of the plans board of Stevens, Kirkland & Stabelfeldt, Inc., a Chicago-based advertising, marketing and merchandising

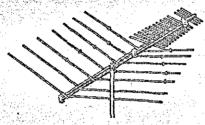
## DeMambro Promotes JFD Labs Announces New Antenna Series; RCA, Sylvania Tubes Log Periodics for Color, B&W TV and FM

Several New Concepts Incorporated in the Line; LPV-VU Series Consists of Eight Different Gold Alodized Models; Price Range From \$17.50 to \$69.95

The JFD Antenna Research and Development Laboratories at Champaign, Ill. has just announced a new log periodic antenna series for 82-channel color and black-and-white TV, and FM stereo and mono

Several concepts are incorporated in the new LPV-VU series to provide improved reception across the entire video and FM spectrum. They are (1) "Cap - Electronie" dipoles with large tilt angle; (2) a dipole array UHF driver, and (3) twin-boom construc-

The "Cap-Electronic" dipoles shift



JFD Antenna

higher - mode resonance to activate more elements of the antenna for higher gain and narrower beamwidths on Channels 7 to 13 without affecting low-band VHF. This makes it possible for more low-band elements to function on the high VHF band as well as the low VHF band. JFD design does this by inserting capacitors in the dipoles, thereby shortening them electrically so that their physical length is increased for the same wavelength, it was explained.

The log periodic dipole array driverand-director assembly results in significantly improved absorption efficiency and directional sensitivity on channels 14 to 83, a JFD spokesman

The "hot" low-impedance twinboom functions as a crossed feeder

harness to increase gain and provide maximum signal transfer on both high and low-band channels.

This new frequency independent, log periodic design provides an unprecedented combination of remarkable gain - flat full bandwidth response - sharp directivity - high front-toback ratios - matched impedance and low VSWR on all TV and FM bands. JFD stated.

Only one downlead is required. A free splitter is provided so that separate lead-ins can be run to VHF. UHF and FM terminals.

This new JFD-VU series consists of eight different gold alodized models that cover reception requirement: a 9 - element antenna providing reception ranging from VHF up to 30 miles. UHF up to 20 miles and FM up to 20 miles at \$17.50 all the way to a 35-element model offering VHF reception to 150 miles, UHF reception to 90 miles and FM reception to 60 miles. This model is priced at \$69.95.

## NAMA Promoting 1967 Music Show

CHICAGO, ILL. - The National Association of Music Merchants is now accepting requests for the exhibit plan book for the 1967 Music Show to be held in Chicago, June 25 to 29 from prospective exhibitors.

These are available by contacting Foster L. Lee, staff director of NAMM, at 222 West Adams street, Chicago.

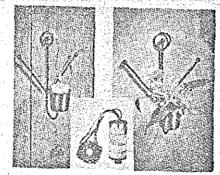
Among product classifications at the show are phonographs, high fidelity, stereo, radios, sound equipment and accessories, tape manufacturers and accessories and television sets and accessories.

## Perma-Power Gives New Super-Sconce in Holiday Promotion

#### Dual Purpose Gift Is Offered as Free Premium With Tube Briteners

CHICAGO, ILL. - The Super-Sconce, a dual purpose gift that can be used as a planter or candle holder, is the free premium item involved in two new promotions on Perma-Power Co. Briteners. The promotions have just been announced by Norman A. Ackerman, vice president, marketing.

The Super-Sconce, designed of ebony



Perma-Power Super-Sconce

wrought iron, will enhance any decorating scheme, Mr. Ackerman said. As is Perma-Power's custom prior to the holiday season, an item was selected that can be used as a gift from the TV service dealer to the lady of his choice.

Super-Sconce is available with both Tu-Brite and Vu-Brite packages. The Tu-Brite package of four Briteners sells for \$8.95; the Vu-Brite package, with 12 Briteners, sells for \$9.95.

#### Three Base Types

The Tu-Brite pac' ages are provided in all three base types, one type to a package. Included are units for duodecal base picture tubes, 110 degree button base picture tubes, and 110 degree shell base picture tubes. All

UNITED STATES DISTRICT COURT NORTHERN DISTRICT OF ILLINOIS BEFORE JUDGE HOFFMAN

DEFENDANT EX. NO.

DOROTHY L. BRACKENBURY OFFICIAL COURT REPORTER



# Wiis Ed Program

Bonds are Redeemable In Merchandise Offered With Purchase of Tubes

BOSTON, MASS. - The DeMambro Radio Supply Co., parts distributing firm with headquarters at 1095 Commonwealth avenue, this city, has just launched an "EPD" (Extra Profit Dividends) promotion campaign on behalf of RCA and Sylvania receiving tubes.

Under this promotion, DeMambro gives its customers EPD savings bonds with the purchase of RCA and Sylvania receiving tubes. These savings bonds are redeemable in merchandise at the DeMambro headquarters in Boston or at one of the company's seven branches throughout New Eng-

In discussing this promotion, Joseph A. DeMambro, president of the distributing firm, said: "Because our dealers helped us grow during the past 30 years, we feel we want them to make extra money with their purchases from our firm." Mr. DeMambro is a former president and board chairman of the National Electronic Distributors Association.

DeMambro branches are located in Lawrence, Salem and Worcester. Mass.: Providence, R. I.; New London, Conn., and Manchester and Keene, N. H.

## Parts Makers to Hear Takby Ad Official

WASHINGTON, D. C. - William S. Kirkland, chairman of the plans board of Stevens, Kirkland & Stabelfeldt, Inc., a Chicago-based advertising, marketing and merchandising

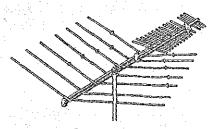
## DeMambro Promotes JFD Labs Announces New Antenna Series; RCA, Sylvania Tubes Log Periodics for Color, B&W TV and FM

Several New Concepts Incorporated in the Line; LPV-VU Series Consists of Eight Different Gold Alodized Models; Price Range From \$17.50 to \$69.95

The JFD Antenna Research and Development Laboratories at Champaign. Ill. has just announced a new log periodic antenna series for 82-channel color and black-and-white TV, and FM stereo and mono.

Several concepts are incorporated in the new LPV-VU series to provide improved reception across the entire video and FM spectrum. They are (1) "Cap - Electronic" dipoles with large tilt angle; (2) a dipole array UHF driver, and (3) twin-boom construction.

The "Cap-Electronic" dipoles shift



JFD Antenna

higher - mode resonance to activate more elements of the antenna for higher gain and narrower beamwidths on Channels 7 to 13 without affecting low-band VHF. This makes it possible for more low-band elements to function on the high VHF band as well as the low VHF band, JFD design does this by inserting capacitors in the dipoles, thereby shortening them electrically so that their physical length is increased for the same wavelength, it was explained.

The log periodic dipole array driverand-director assembly results in significantly improved absorption efficiency and directional sensitivity on channels 14 to 83, a JFD spokesman declared.

The "hot" low-impedance twinboom functions as a crossed feeder

harness to increase gain and provide maximum signal transfer on both high and low-band channels.

This new frequency independent, log periodic design provides an unprecedented combination of remarkable gain - flat, full bandwidth response -- sharp directivity -- high front-toback ratios - matched impedance and low VSWR on all TV and FM bands, JFD stated.

Only one downlead is required. A free splitter is provided so that separate lead-ins can be run to VHF. UHF and FM terminals.

This new JFD-VU series consists of eight different gold alodized models that cover reception requirement: a 9 - element antenna providing reception ranging from VHF up to 30 miles. UHF up to 20 miles and FM up to 20 miles at \$17.50 all the way to a 35-element model offering VHF reception to 150 miles, UHF reception to 90 miles and FM reception to 60 miles. This model is priced at \$69.95.

## NAMA Promoting 1967 Music Show

CHICAGO, ILL. - The National Association of Music Merchants is now accepting requests for the exhibit plan book for the 1967 Music Show to be held in Chicago, June 25 to 29 from prospective exhibitors.

These are available by contacting Foster L. Lee, staff director of NAMM, at 222 West Adams street, Chicago.


Among product classifications at the show are phonographs, high fidelity, stereo, radios, sound equipment and accessories, tape manufacturers and accessories and television sets and accessories.

## Perma-Power Gives New Super-Sconce in Holdy Promotion

#### Dual Purpose Gift Is Offered as Free Premium With Tube Briteners

CHICAGO, ILL, - The Super-Sconce, a dual purpose gift that can be used as a planter or candle holder. is the free premium item involved in two new promotions on Perma-Power Co. Briteners, The promotions have just been announced by Norman A. Ackerman, vice president, marketing.

The Super-Sconce, designed of ebony



Perma-Power Super-Sconce

wrought iron, will enhance any decorating scheme, Mr. Ackerman said. As is Perma-Power's custom prior to the holiday season, an item was selected that can be used as a gift from the TV service dealer to the lady of his

Super-Sconce is available with both Tu-Brite and Vu-Brite packages. The Tu-Brite package of four Briteners sells for \$8.95; the Vu-Brite package, with 12 Briteners, sells for \$9.95.

#### Three Base Types

The Tu-Brite pac' ages are provided in all three base types, one type to a package. Included are units for duodecal base picture tubes, 110 degree button base picture tubes, and 110 degree shell base picture tubes. All

UNITED STATES DISTRICT COURT NORTHERN DISTRICT OF ILLINOIS BEFORE JUDGE HOFFMAN

DEFENDANT EX. NO. DOROTHY L. BRACKENBURY OFFICIAL COURT REPORTER

## TECHNICAL SECTION



### Reduced Size Log Periodic Antennas\*

DANIEL F. DIFONZO

#### INTRODUCTION

The value of broadband log periodic antennas for ground-based communications systems in the high frequency band (3 - 30 Mc) is now well established. This type of antenna also has widespread potential in limited-area applications such as shipboard use; but since the dimension of the longest element is on the order of onehalf wavelength  $(\lambda/2)$  at low frequency cutoff, the use of LP's in this area has been limited.

In order to use these antennas in applications where their size would normally prohibit installation, it is necessary to effect a considerable reduction in the size of the antenna elements. For example, a current study program has as its goal the investigation of electrical designs for a 6 - 30 Mc horizontally polarized log periodic antenna for shipboard mounting, with an additional requirement that the structure have a maximum dimension of 55 feet.

An equivalent full size LP would have a dipole element length of about 82 feet at 6 Mc. This requires a 35 to 40 per cent reduction in the size of the LP elements. A further consideration is that the loading technique must be mechanically simple.

The use of reduced size dipole radiators in log periodic structures introduces several problems which could affect the performance of the antenna as compared to a full size structure. Consider first the conventional dipole array shown schematically in Figure 1.1

The antenna elements are fed from a two-wire transmission line which supports a slow wave progressing from the apex of the LP toward the rear of the array. When energy reaches a portion of the structure containing elements which are nearly a half wavelength long, it is radiated by these elements in a direction toward the apex. Within this region of near resonant elements,

commonly called the "active region," the transmission line currents decay rapidly. Thus the longer elements play no role in determining pattern and impedance characteristics. This attenuation through the active region is extremely important since it allows the structure to be truncated.

An important factor governing performance is the width of the active region, i.e., the number of elements it encompasses. It is known

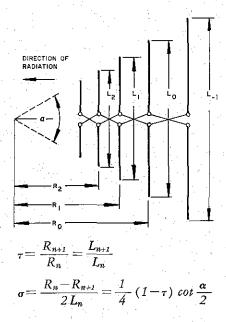


Figure 1 — Log periodic dipole antenna.

that the gain of the antenna is roughly proportional to the bandwidth of the active region. The shorter ele-ments preceding the active region act as shunt capacitive loads to the transmission line of the antenna.

In a properly designed LP, this capacitive loading by the shorter ele-ments is the chief factor in determining the antenna input impedance and is also important in establishing the coupling to the active elements. Thus, it can be appreciated that it is not sufficient to merely scale resonant dipoles by a given periodicity factor to insure frequency independent operation; for proper operation, the log periodic antenna should possess certain additional properties.

First, the electrical distance to the active region should be long enough (at least  $0.3 \lambda$ ) to allow sufficient transforming action along the capacitively loaded transmission line. Second, the bandwidth of the active region should be at least large enough to contain a minimum of one resonant element over a period. This bandwidth is inversely proportional to the Q of the individual elements, where Q is defined as the ratio of

#### DANIEL F. DIFONZO

AMERICAN ELECTRONIC LABORATORIES, INC. COLMAR, PENNSYLVANIA



A graduate of Villanova University with a degree in Electrical Engineering, Mr. DiFonzo is currently working toward an advanced degree in Electrical Engineering at the University of Pennsylvania. Upon joining AEL, Mr. DiFonzo participated in the design and development of a vertically polarized HF log periodic antenna. Following this he assumed responsibility as project engineer on a study program directed to the development of techniques for the size reduction of log periodic antennas. He is now responsible for the electrical design of antennas on an Air Force program which has as its goal the standardization of HF antennas, including horizontally polarized log periodic, vertically polarized log periodic, discone and conical monopole antennas. Mr. DiFonzo is a member of the IEEE and G-AP.

<sup>\*</sup> This paper was contained in the proceedings of the Ninth National Communica-tions Symposium (1963).

antenna characteristic impedance to resistance at resonance, thus placing emphasis on the Q of the element as an important factor in design.

Third, the attenuation of energy through the active region must be great enough (15 db typical) to eliminate so-called "end effects" due to reflections from the rear truncation and/or energy coupling to elements resonant in higher order modes  $(3\lambda/2, 5\lambda/2, \text{ etc.})$ .

The above-mentioned properties achieve added significance when the dipole elements are electrically loaded to reduce their frequency of operation. It is typical that when dipole elements are so loaded their characteristic impedance and Q rise sharply. The high Q of the reduced size elements narrows the active region tending to cause large fluctuations in pattern and impedance over a period of operation.

If the impedance match to the elements is poor, there is insufficient attenuation through the active region. Energy will then continue to propagate to elements which are resonant in higher order modes causing pattern and impedance deterioration. Therefore what is needed is a method of loading the dipole elements which produces the lowest Q and lowest characteristic impedance consistent with a given size reduction.

#### ANTENNA LOADING

Several loading techniques applicable to size reduction of log periodic structures have been investigated. In the following paragraphs these techniques are first discussed analytically, and then certain experimental findings are reviewed.

#### Series Inductance Loading

Reduction in the resonant frequency of an antenna by means of a series inductance is a common approach. Figure 2 illustrates a simple technique for achieving a series inductance, which involves placing a section of shorted coaxial line of length l and characteristic impedance  $Z_l$  in series with the antenna element.

The input impedance of an unloaded monopole is approximately given by

$$Z_a = R_r - jZ_e \cot\!eta H \quad R_r \ll Z_e$$
 (1)

Series loading modifies this expression to

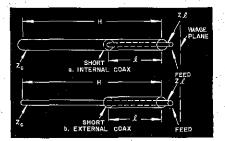


Figure 2 — Series inductive loading.

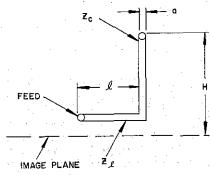


Figure 3 — Transmission line loading.

$$Z_{in} = R_r - j(Z_c \cot \beta H - Z_l \tan \beta l),$$
(2)

where

 $Z_c$  = antenna characteristic impedance<sup>2</sup>

 $R_r$ =resistance at resonance The antenna is resonant when

$$Z_e \cot \beta H = Z_l \tan \beta l$$
 (3)

Calculations for this configuration indicate that the ratio of  $Z_l/Z_c$  should be large and the length of the coaxial section must be quite long. For example, in order to resonate a 0.15 $\lambda$  monopole of 300 ohms characteristic impedance ( $Z_c$ ) with a coaxial section of  $Z_l$ =150 ohms, the length of the coaxial section should be 0.15 $\lambda$ , as long as the monopole itself.

Series inductive loading also results in a very high Q due to the rapid increase of the loaded characteristic impedance (loaded Z<sub>o</sub>) as the resonant frequency is decreased. For a loaded antenna, the Q is given by

$$Q = \frac{Z_{c'}}{R_{r'}} \tag{4}$$

where

Z<sub>c</sub>'=loaded antenna characteristic impedance

R<sub>r</sub>'=loaded radiation resistance

These drawbacks are generally considered too severe to warrant the use of series inductive loading on the elements of reduced size log periodic antennas. Lumped constant (coil) loading is not considered for ship-

board LP antennas due to the severe mechanical and environmental requirements.

A variation of inductive loading has been investigated by Stephenson and Mayes at the University of Illinois<sup>3</sup> and a practical solution has been found in the use of helical dipole radiators.

#### Transmission Line Loading

A section of transmission line of length l and characteristic impedance  $Z_l$  placed in series with an antenna of height H can reduce the resonant frequency of the antenna (see Figure 3). The input impedance of this configuration is

$$Z_{in} = Z_{l} \frac{Z_{a}}{Z_{l}} \cos \beta l + j \sin \beta l \over \cos \beta l + j \frac{Z_{a}}{Z_{l}} \sin \beta l}$$
 (5)

where  $Z_a$ =input impedance of an unloaded monopole. The quantity  $Z_a$  is given approximately by<sup>2</sup>

$$Z_a = Z_c \coth\left(\frac{R_c}{Z_c} + j\beta H\right)$$
 (6)

This antenna is also resonant when Equation (3) is satisfied.

Calculations for this configuration indicate that  $Z_l$  should be large (at least equal to  $Z_c$ ), and l must be relatively long for the desired 40 per cent reduction in resonant frequency. For example, if  $Z_l = 300$  ohms, it is found that a transmission line length of  $0.10\lambda$  is needed to resonate a  $0.15\lambda$  monopole. At 6 Mc, this transmission line length is greater than 16 feet, causing it to overlap several other dipoles in a log periodic structure.

While transmission line loading seems electrically desirable and might find application in other log periodic antenna configurations, it was eliminated for shipboard use because of mechanical limitations.

#### Capacitive Loading

Capacitive loading offers what is probably the simplest means from both electrical and mechanical considerations for reducing the size of log periodic antennas. Compared to series inductive loading and transmission line loading, capacitive loading results in lower values of element Q for a given size reduction.

This type of loading can be applied to an antenna in many forms, a few of which are shown in Figures 4 through 7. A discussion of these configurations follows.

#### Disc Loading

The basic configuration for the disc loading of reduced size antenna radiation is shown in Figure 4. The principle of this technique as applied to single monopoles is well known: the antenna element can be made to resonate when

$$H + kD = \lambda/4 \tag{7}$$

where

H=monopole height

D=diameter of the disc

k=constant, dependent upon monopole and disc dimensions

Because of its simplicity, this technique was applied to a log periodic, pyramidal dipole antenna in an early attempt at size reduction, as shown in Figure 8. It may be noted that the loading is applied only to the last five elements of the log periodic antenna and not uniformly to all dipole elements. The antenna was loaded in this manner simply because the rear of the structure is the area in which size reduction was required. Since the dipole elements become

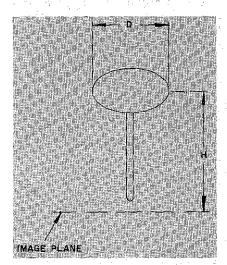


Figure 4 — Capacitive disc loading.

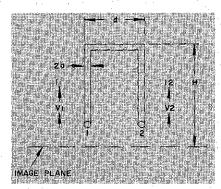


Figure 6 — Capacitive "U" loading. December, 1964

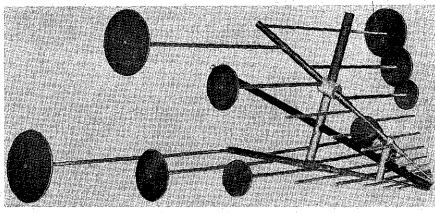


Figure 8 — Pyramidal log periodic employing capacitive disc loading.

progressively shorter towards the apex, little is gained by loading beyond a certain region.

The structure was chosen to be pyramidal in order to achieve narrower H-plane beamwidths than could be obtained with an equivalent coplanar structure. This model represents a scaling factor from 6 Mc such that its operating range is from 180 - 900 Mc. To achieve a boom length which would meet the required antenna size, the  $\alpha$  angle was chosen at 90 degrees. The plate separation angle ( $\psi$  angle) was set at 30 degrees. The diameter of the discs

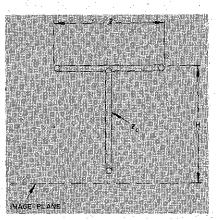


Figure 5 - Capacitive "T" loading.

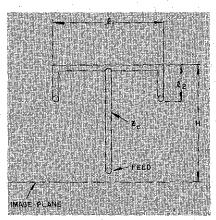


Figure 7 - Capacitive "E" loading.

is approximately  $\lambda/16$  at the frequency at which each element is to be resonant.

While the use of disc loading does indeed allow for a 40 per cent reduction in size with pattern and impedance comparable to a full size structure, it has the disadvantage of excessive mechanical loading. At 6 Mc the largest disc would be approximately 10 feet in diameter at the end of a half element 25 feet long.

#### Capacitive "T" Loading

A more practical method of end loading is the use of a bar placed in the form of a "T" across the end of a reduced size half element. This configuration possesses obvious mechanical advantages over disc loading.

A typical "T"-loaded half element is shown in Figure 5. Referring to the figure, the element can be made to resonate when

$$\mathbf{H} + \mathbf{k} = \lambda/4 \tag{8}$$

where

H=monopole height

l = length of the "T" section

k=constant, dependent upon the physical dimensions of the "T" and the half element

The value of k was determined experimentally by subjecting a monopole over a ground plane to various degrees of "T" loading. Impedance measurements indicated the frequency of resonance from which the value of k was calculated, knowing the physical dimensions of H and the "T" bar.

In the case of an experimental monopole antenna, the height-toradius ratio is about 40:1 and the average length-to-radius ratio of the




Figure 9 — Pyramidal log periodic employing capacitive "T" loading.

270° | 90° 270° | 90° 270° | 90° 270° | 90° 270° | 90° 270° | 90° 270° | 90° 270° | 90° 270° | 90° 270° | 90° 255 MC

Figure 10 — H-plane power patterns of "T"-loaded and equivalent full size log periodic.

"T" section is approximately 150:1. This resulted in a value of 0.7 for k. Applying this k value to an LP half element height of 25 feet (0.15\Lambda, at 6 Mc) indicates that the half element will be resonant when the length of the "T" bar is 23 feet.

The "T" loading, when applied to a pyramidal log periodic antenna of the same parameters as the disc-loaded LP, allows operation comparable to that of an equivalent full size structure.

However, patterns at the low frequency edge of the operating band deteriorate due to end effects which are manifested in a relatively poor front-to-back ratio. This is because the higher Q and the increased characteristic impedance of the loaded elements do not allow efficient coupling of the elements in the active region to the antenna transmission line. As a result, radiating efficiency is reduced and the currents in the active region are not adequately attenuated.

These problems suggest that the loaded antenna should have a higher  $\tau$  ratio than a corresponding full size structure. However, since a high  $\tau$  ratio is mechanically undesirable in that it makes a prohibitively heavy antenna, and since this particular antenna is end-loaded only at the large end, the idea of an antenna with a variable  $\tau$  is suggested. This would be achieved by increasing the number of elements only at the low frequency end of the antenna.

This technique was applied to a pyramidal structure whose normal  $\tau$  ratio was 0.84. For the last five elements, however, the  $\tau$  ratio was increased to 0.916. Only the element

spacing was changed to accommodate more elements. Referring to Figure 1, only the ratio of  $R_{n+1}$  to  $R_n$  was increased at the back of the structure; the ratio  $L_{n+1}'$  to  $L_n'$  remained constant, where  $L_n'$  is the effective electrical length of the reduced size elements. (The effective  $\alpha$  angle is thereby kept constant.)

The pyramidal LP employing varying  $\tau$  and "T"-bar end loading is shown in Figure 9. The heights (H) of the last six half elements are kept constant and the degree of end loading varied to resonate the elements at periodic frequencies.

Results of this application are considered remarkably good. Figure 10 illustrates typical linear power patterns in the H plane for the "T"-bar end-loaded configuration. Also seen in the figure for comparison purposes are H-plane patterns of an equivalent full size (unloaded) antenna.

The low design frequency is 180 Mc, representing a scaling of 30:1 with respect to 6 Mc. Scaled to 6 Mc, the largest half element would be 25 feet in length, giving a total spread of 50 feet for the last element. The pattern performance is reasonable, since the pattern of an electrically short dipole is not too different from that of a half wavelength dipole.

The input impedance of the loaded antenna could be expected to change with respect to an unloaded antenna due to the effects of loading on characteristic impedance; application of the "T" loads increased Z<sub>e</sub> only slightly at the low frequencies, however.

Slight adjustment of the individual

"T" loads resulted in a VSWR less than 2:1 relative to a mean impedance level of 120 ohms, as can be seen from the impedance plot illustrated in Figure 11. The impedance locus of a full size unloaded antenna falls within the same circle.

The foregoing investigation produced an antenna which offers significant size reduction accompanied by mechanical simplicity.

#### Capacitive "U" Loading

Another variation of capacitive loading is the "U"-loading configuration shown in Figure 6. The equivalent circuit representation for this configuration is

$$V_1 = I_1 Z_{11} + I_2 Z_{12} \tag{9}$$

$$V_2 = I_1 Z_{12} + I_2 Z_{22} \qquad (10)$$

where the subscripts 1 and 2 refer to the antenna terminals.

The quantities  $Z_{11}$  and  $Z_{12}$  may be determined by the behavior of the antenna in the balanced (+,+) and unbalanced (+,-) modes of excitation. For balanced excitation, the voltages and currents are equal so that

$$Z_{1n}^{++} = Z_{11} + Z_{12}$$

$$= 2 \overline{Z}_{c} \coth \left( \frac{R_{r}}{Z_{c}} + j\beta H \right)$$
(11)

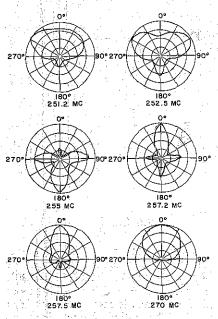


Figure 14 (a) — H-plane power of "U"-loaded log periodic. H-plane power patterns

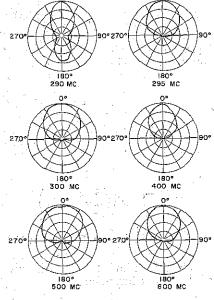


Figure 14(b) 4 (b) — H-plane power sterns "U"-loaded log periodic

 $\tau$ =0.9,  $Z_0$  of the two-wire feeder=

Limited data taken of this model indicate that the Q of the elements and their corresponding low radiation resistance do not allow efficient coupling to first order resonant elements. Energy progressing through the active region is not greatly attenuated and continues on to elements resonant in higher order modes. This effect can be seen in the power patterns of Figures 14(a) and 14(b).

At frequencies between 100 and 300 Mc, the elements do not load the transmission line sufficiently to allow

the necessary phase delay between elements for backfire radiation. In Figure 14(b), good backfire patterns are seen above 300 Mc as a result of the longer elements radiating in the  $3\lambda/2$  mode where the impedance characteristic of the  $3\lambda/2$  elements is favorable to good coupling.

The "U"-loading technique is still considered promising, however; and it is expected that suitable modifications, such as adding a delay line between elements to allow greater phase shift, will ultimately allow the antenna to perform in the desired manner.

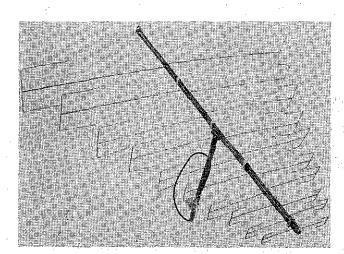


Figure 15 — "E"-loaded log periodic.

#### Capacitive "E" Loading

Capacitive "E" loading, shown in Figure 7 and pictured in Figure 15 as applied to the log periodic dipole array, offers size reductions comparable with other types of capacitive loading. This configuration, like the "U" configuration, is undergoing further investigation; both types have considerable promise.

#### CONCLUSIONS

Some of the various means of reducing the size of log periodic antennas have been considered both analytically and experimentally.

Certain techniques, such as transmission line loading and series inductance loading, may find application in some circumstances, but these methods possess limiting structural and environmental disadvantages.

Of those techniques considered in this paper, the most fruitful in terms of size reduction with comparable operation and mechanical simplicity have been those involving capacitive end loading. The "T"-loaded antenna offers a 40 per cent reduction in maximum size with performance comparable to that of a conventional log periodic. This antenna has widespread applications in areas which are now restricted due to space limitations.


The limited data available at this time indicate that both the "U" and "E" configurations potentially can allow even greater size reductions with comparable operation and more rugged construction.

#### **ACKNOWLEDGMENT**

The author wishes to acknowledge the contributions by Douglas Tang of American Electronic Laboratories, who began the work dealing with end loading. This work was sponsored by the U.S. Navy Electronic Laboratory, San Diego, Cal., under contract number N123-(953)30884A.

#### REFERENCES

- 1. Carrel, R. L., "Analysis and Design of Carrei, R. L., "Analysis and Design of the Log Periodic Dipole Antenna," Tech-nical Report No. 52, Antenna Labora-tory, University of Illinois. Jordan, E. C., Electromagnetic Waves and Radiating Systems, Prentice-Hall, Inc., Englewood Cliffs, N. J., 1950. Stephenson, D. T. and P. E. Mayes, "Log Periodic Helical Dipole Arrays."
- Log Periodic Helical Dipole Arrays presented at the 1963 IEEE WESCON Convention.
- Jasik, H., Antenna Engineering Handbook, McGraw-Hill Book Co., Inc., New York, N. Y., 1961.



## Log Periodic Dipole Array with Parasitic Elements\*

NORMAND BARBANO
SYLVANIA ELECTRONIC SYSTEMS — WEST

#### INTRODUCTION

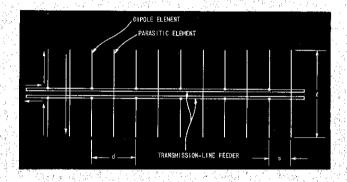
Coplanar log periodic dipole arrays fed in a phase reversal manner have been in existence since 1960.1 This paper is concerned with modifying the design of a log periodic dipole array fed in phase progression rather than in phase reversal such that the antenna will produce backfire radiation and operate in a pseudofrequency-independent manner. The modification consists basically of replacing every alternate dipole element with a parasitic element of the same length. The resulting configuration is a log periodic dipole array which incorporates driven and parasitic elements with the same design ratio, 7, and element - spacing - to - elementlength ratio, s/l, as the conventional

The characteristics of the modified antenna are discussed below along with the results of measurements taken on antenna models using one or two parasitic elements per cell. It is shown that the dipole array images exactly over a perfect ground, lending its design to a monopole version of the antenna requiring no special matching networks. The result is a log periodic antenna that is adaptable for use from high frequencies through microwave frequencies.

### UNIFORM DIPOLE ARRAY WITH PARASITIC ELEMENTS

As a preliminary examination of the log periodic dipole array with parasitic elements, consider a uniform array of driven and parasitic elements, as illustrated in Figure 1. Its construction consists of a two-wire transmission-line feeder with dipole elements connected to it in a phase progression manner where the elements on one side of the structure are attached to one side of the two-wire transmission-line feeder and the other elements are attached to the second wire of the transmission-line

Figure 1 — Uniform dipole array with parasitic elements.



feeder. The input to the feeder is electrically balanced. Parasitic elements are placed between the dipole elements to obtain a current phase reversal of  $\pi$  radians from one element to the next. This phase reversal is a primary requirement for obtaining a pseudofrequency-independent operation of the antenna.<sup>1</sup>

A uniform dipole array with parasitic elements 24 inches long was constructed to determine its Brillouin  $(k-\beta)$  diagram and radiation patterns associated with the diagram. This structure has resonant elements near 490 Mc. An element spacing of 2.4 inches  $(0.1\lambda$  at 490 Mc) was used. The diameter, a, of the metal rods used as the radiating elements was 1/4 inch. This array was designed to have a 50-ohm input impedance at the design frequency. The character-

istic impedance of this uniform array was found to be dependent primarily upon the transmission-line feeder characteristics and also upon the element-spacing-to-element-length ratio, s/l.

Near-field phase measurements for the Brillouin diagram were taken along the transmission-line feeder of the structure over the frequency range of 50 - 1000 Mc, and radiation patterns were measured over the corresponding frequency range. From these measurements, the relationship of the phase constant on the periodic structure,  $\beta$ , to the intrinsic phase constant of free space, k, was determined. If a unit cell on the structure

#### NORMAND BARBANO

ELECTRONIC DEFENSE LABORATORIES
SYLVANIA ELECTRONIC SYSTEMS — WEST
MOUNTAIN VIEW, CALIFORNIA

Mr. Barbano is an advanced development engineer in the Antenna Department at EDL. Since joining Sylvania in 1960, he has worked on ECM antenna systems, HF antennas, propagation and development of log periodic antennas. He received BS and MS degrees from the University of California, Berkeley in 1957

MS degrees from the University of California, Berkeley in 1957 and 1960, respectively. From 1957 to 1959 he was employed by Philco-WDL where he was responsible for microwave and antenna components. Mr. Barbano is a member of the IEEE, G-AP, G-MTT and RESA.



<sup>\*</sup> This work was supported by the U.S. Army Signal Corps under Contract DA 36-039 AMC-00088(E), Paragraph 14.5.

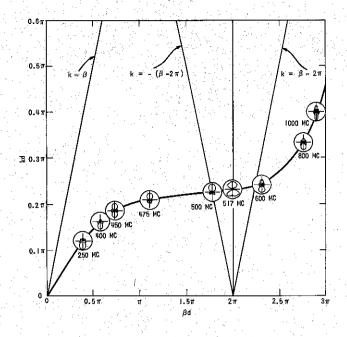


Figure 2 — Brillouin diagram for uniform dipole array with a single parasitic element per cell  $(\frac{s}{l}=0.2, a=1/4 \text{ inch})$ .

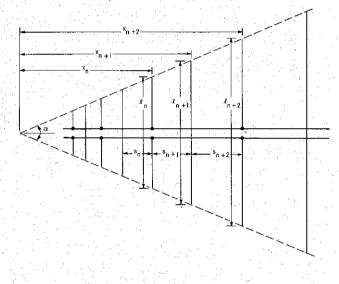


Figure 3 — Parameters used to define a log periodic dipole array with parasitic elements.

is defined to be the region from one driven element to the next along the feeder, then the Brillouin diagram can be normalized in terms of a unit cell distance, d. The diagram for the uniform structure is shown in Figure 2 as having the normalized coordinates, kd and \(\beta\)d. This diagram contains a few of the measured E-plane radiation patterns at discrete frequencies.

The Brillouin curve begins at the origin at zero frequency and extends through the forward wave region,  $0 \le \beta d \le \pi$ , with increasing frequency. In this region, the phase along the feeder line lags the reference phase at the input terminals, and end-fire radiation occurs as shown by the radiation patterns. As the curve approaches the boundary,  $d=\pi$ , radiation in both the end-fire and backward directions occurs, indicating that both the forward and backward

waves are excited on the structure. The curve now extends into the backward-wave region,  $\pi \le \beta d \le 2\pi$ , where a leading phase distribution exists on the feeder line. Backward-wave radiation now occurs as shown in Figure 2.

In the region where  $kd \ge -(\beta d - 2\pi)$ , the surface wave on the structure is loosely bound; however, the wave is tightly bound in the region where  $kd \le -(\beta d - 2\pi)$ . The curve then proceeds to cross the boundary,  $\beta d = 2\pi$ , into the forward-wave region,  $2\pi \le \beta d \le 3\pi$ . The wave is still loosely bound in this region. At the intersection with the line,  $\beta d = 2\pi$ , broadside radiation in both the end-fire and backward directions occur once again on the structure, as shown in Figure 2. The region,  $2\pi \le \beta d \le 3\pi$ , is then entered, and end-fire radiation occurs once again with the wave tightly bound.

The Brillouin diagram shows that a log periodic dipole array with parasitic elements is capable of stable, pseudofrequency-independent operation. This diagram for a particular uniform array can be used to predict the performance of other similar arrays, provided the element length to element spacing, s/l, is kept constant. This constancy is achieved by scaling the coordinates, kd and \(\beta\dot\)d, to compensate for the difference in the element lengths. The active region of a log periodic antenna occurs where the electrical length of the elements is nearly a half wavelength; thus, it can be seen that the Brillouin diagram of a uniform array with an element of equivalent length predicts that backfire-radiation will most likely occur at this frequency.

For example, if a log periodic array having an s/l ratio of 0.2 is fed with a 490 Mc signal, then the diagram of Figure 2 applies. It is apparent that the point on the curve corresponding to this frequency lies in the backward-radiation region of the diagram. A close investigation of the frequency bandwidth in the radiation region of Figure 2 for the uniform array shows that its radiation region is narrower than that of a uniform, conventionally fed dipole array.3 This indicates that the equivalent circuit for the active region of the dipole array with parasitic elements has a higher effective Q.

From this information, it can be predicted that a higher density of elements (a larger value of  $\tau$ ) is required for the log periodic dipole array with parasitic element design than for the conventional dipole array design. As will be seen below, this is a necessity for successful operation of the antenna.

### LOG PERIODIC DIPOLE ARRAY WITH PARASITIC ELEMENTS

Single Parasitic Element Design

A log periodic dipole array with a single parasitic element per cell will be considered in this section. The antenna is a coplanar type designed such that each alternate element can be considered to be a driven element, with a parasitic element located between each pair of driven elements. The antenna utilizes a two-wire transmission-line feeder having a balanced input, the input being located at the end with the shortest elements, as shown in Figure 3.

The driven elements are connected to the feeder line, and the parasitic elements are unattached, as described in the discussion on the uniform array. The length and spacing between of the geometric ratio,  $\tau$ , and the element-spacing - to - element-length ratio, s/l, in a similar manner as a conventional log periodic dipole array. As is apparent in Figure 3, the geometric ratio gives the growth rate of the elements and spacings by the following relationships:

$$\tau = \frac{l_{\rm n}}{l_{\rm n+2}} = \frac{x_{\rm n}}{x_{\rm n+2}} \tag{1}$$

or

$$\tau = \frac{l_{\rm n}}{l_{\rm n+1}} = \frac{x_{\rm n}}{x_{\rm n+1}} \tag{2}$$

where  $x_n$  is the distance from the apex of the antenna to the nth element. The element-spacing-to-element-length ratio is given by

$$\frac{s_n}{l_n} = \frac{(1-\tau)}{2 \tan \frac{\alpha}{2}} \tag{3}$$

where  $S_n = x_n - x_{n-1}$ , and  $\alpha$  is the included angle at the apex of the structure.

Therefore

$$\alpha = 2 \tan^{-1} \frac{l_n}{2 x_n} \qquad (4)$$

The parasitic elements, essentially, are located at the position normally occupied by the active elements that connect to the opposite sides of the transmission line in a conventional log periodic dipole array. The parasitic elements produce the same effect as the driven dipole elements that they replace; that is, they introduce a constant phase shift of  $\pi$  radians between elements. A parasitic element, when located in the active region of the antenna, receives its energy primarily by the mutual coupling between it and the active elements. To some extent mutual coupling effects also exist between parasitic elements. Energy is not coupled to the parasitic elements capacitively from the feeder line. To verify this, experiments were performed in which the spacing between the parasitic elements and the transmission-line feeder was varied. No evidence of capacitive coupling was noted since the experimental results showed only second order changes in the antenna characteristics.

Several models of the dipole array with parasitic elements were constructed for evaluation. These antennas were found to have a pseudofrequency - independent operation. Their radiation patterns have constant beamwidths, and their input impedance is nearly constant over the entire frequency range of the an-



Figure 4 — Log periodic dipole array with parasitic elements — one parasitic element per cell ( $\tau = 0.898$ ,  $\frac{s}{\tau} = 0.113$ , a = 1/8 inch).

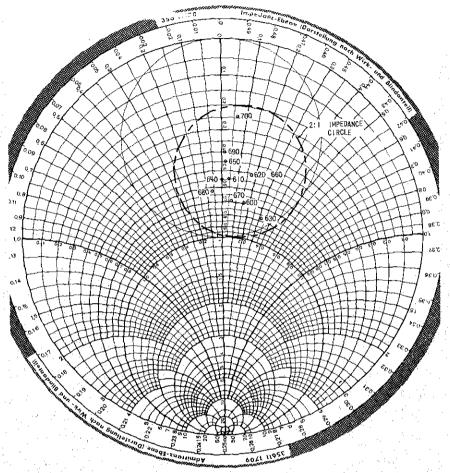


Figure 5 — Impedance of a log periodic dipole array with parasitic elements ( $\tau = 0.898, \frac{s}{\tau} = 0.113, a = 1/8$  inch).

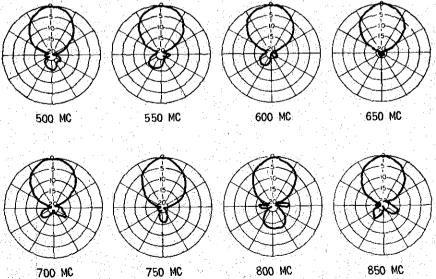


Figure 6 — E-plane radiation power patterns of a log periodic dipole array with parasitic elements ( $\tau = 0.898$ ,  $\frac{s}{J} = 0.113$ , a = 1/8 inch).




Figure 7 — Log periodic dipole array with parasitic elements — dual parasitic element design.

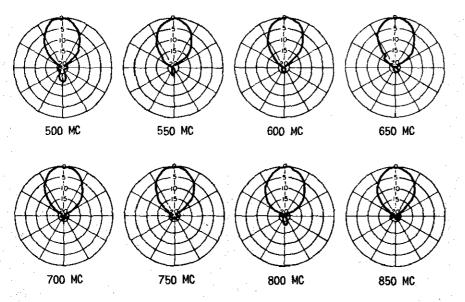


Figure 8 — E-plane radiation power patterns of log periodic dipole array with dual parasitic elements.

tennas. It was noted that on models having simultaneously too low a value of  $\tau$  and angle  $\alpha$ , the antenna ceased to function in a pseudofrequency-independent manner.

With large element spacings, the mutual coupling between the parasitic elements and the active elements is reduced to a value below which the reradiated energy from the parasitic element is not sufficient to act as an equivalent source. When the antenna operates properly, it behaves as though its apparent phase center moves along the structure with frequency such that, over a period, the phase center will change continuously and smoothly from the driven element to the parasitic element, and finally to the next driven element.

A model of the dipole array with parasitic elements which has the design parameters  $\tau$ =0.898 and s/l=0.113, and element diameter a=1/8 inch, is shown in Figure 4. The shortest element of the structure (a driven element) is 5.60 inches long, and the longest element (a parasitic element) is 12.54 inches long. The driven ele-

CURRENT DIRECTION

4. GIVELE SPARS WITH PURPSITIVE ELEMENTS.

DIMEREL SPARS WITH PARASITIC ELEMENTS.

Figure 9 — Comparison of log periodic dipole and monopole arrays with parasitic elements.

ments are attached to a 50-ohm parallel-wire transmission line. (The diameter of the wires is 3/8 inch, and the separation between their centers is 0.408 inch.)

The antenna is fed with an "inherent" balun feed arrangement. This balun requires no additional circuitry other than the parallel-wire line to provide balanced feed voltages over the full frequency range of the antenna. A coaxial line with a characteristic impedance of 50 ohms was used to feed the antenna and make up one of the two wires forming the parallel-wire transmission line.

The impedance characteristics of this antenna over a full period are shown in Figure 5. The impedance encircles approximately 25 ohms with a VSWR of 2:1 over the frequency range of 600 - 700 Mc. The low value of impedance occurs because of the proximity of the parasitic element to the driven element. This effect is similar to that experienced with a dipole antenna having a driven and a reflecting parasitic element.

The radiation power patterns in the plane of the electric field are shown in Figure 6. These patterns have essentially a constant beamwidth of 60° and a front-to-back ratio of 15 dB or better. The radiation patterns are well behaved over the frequency bandwidth of the antenna, as evident in Figure 6, and no apparent radiation pattern degradation is experienced because of the parasitic elements in this antenna design.

### Multiparasitic Element Design

The next logical development of the log periodic dipole antenna with parasitic elements is a structure having more than one parasitic element in a cell (a cell being defined in this case as the distance from one driven element to the next adjacent driven element). For this investigation, a dipole array with a single parasitic element and having the design parameters  $\tau$ =0.9 and s/l=0.201 was constructed first. This antenna was tested and found to work satisfactorily in accordance with the behavior described above.

The next step involved modifying this antenna by adding to it a second complete set of parasitic elements. The second set of parasitic elements was cut to the same length as the existing parasitic elements and placed on the antenna such that there were two parasitic elements of the same length between the driven elements or cells. The relative spacing of these elements in each cell was varied by the same percentage to obtain the

### (TECHNICAL SECTION CONTINUED ON PAGE 67)

the microwave journal

 best impedance and radiation characteristics of the antenna.

The best design for this antenna resulted in a spacing for the first parasitic element of 43 per cent of the distance along a cell as measured from the shortest driven element in that cell, and a spacing for the second element of 68 per cent of the distance along the same cell. The antenna of this design is shown in Figure 7. The original spacing between the driven elements is unchanged from the initial model and is spaced in accordance with the geometric ratio,  $\tau$ =0.95. It can be seen from Figure 7 that the log periodic configuration is maintained from cell to cell and that the antenna is no longer periodic from element to element.

The measured radiation power patterns in the electric field plane of the antenna are shown in Figure 8. The radiation pattern shape is constant with frequency and has half-power beamwidths of 50° in the E plane and 60° in the H plane (not shown). Gain measurements greater than 10 dB above isotropic were obtained on this model. One of the most significant improvements of this antenna as compared to the same antenna with only a single parasitic element per cell is an increase in the front-to-back ratio. An improvement of 5 dB or greater is achieved, giving a front-to-back ratio equal to or greater than 20 dB.

### LOG PERIODIC MONOPOLE ARRAY WITH PARASITIC ELEMENTS

Because of the nature of the transmission-line feeder used with the conventional log periodic dipole array, the antenna cannot be imaged exactly over a ground plane to form a log periodic monopole array. As a result, it became necessary to develop techniques for introducing the proper amount of phase shift between the monopole elements required for log periodic operation. Successful operating models of log periodic monopoles are now in existence, but none of these antennas results in a configuration that conforms to a true image of the log periodic dipole array.

In this respect the log periodic dipole array with parasitic elements lends itself to imaging with a ground plane to form a monopole array with parasitic elements. Figure 9(a) shows the current directions on the forward section of the log periodic dipole array with parasitic elements. The lower figure [Figure 9(b)] shows half of this antenna over a ground plane

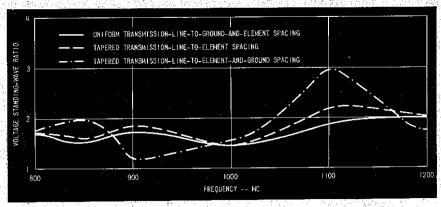


Figure 10 — VSWR vs. frequency for a log periodic monopole with parasitic elements — one parasitic element per cell ( $\tau$ =0.886,  $\frac{s}{l}$ =0.0568, a=1/8 inch).

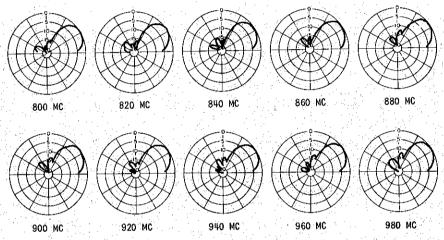


Figure 11 — E-plane radiation power patterns of a log periodic monopole array with parasitic elements ( $\tau = 0.886, \frac{s}{I} = 0.0568, a = 1/8$  inch).

and its current distribution over the same region of the antenna as Figure 9(a). The current along the transmission line feeder of the monopole array has an image in the ground plane with the current direction reversed. The driven elements of the monopole are connected to the feeder line. For this arrangement, the image consists of monopole elements connected to the imaged feeder line.

The current in these imaged elements is in the same direction as the actual elements themselves. The parasitic monopole elements are connected to the ground plane, and the image of these elements connects with the actual elements to form an equivalent continuous element with a unidirectional current distribution. Therefore, it can be seen from Figure 9 that the monopole antenna and its image, along with the removal of the ground plane, corresponds exactly to the dipole form of the antenna with parasitic elements.

### UHF Model

A UHF model of the log periodic

monopole array with parasitic elements was constructed for evaluation. This antenna consists of a metallic ground plane over which is placed a transmission feeder line. This line is fed with the inner conductor of a coaxial line. The outer conductor of the coaxial line makes electrical contact with the surface of the ground plane. The driven elements are attached to the feeder line, and the parasitic elements are placed in between the driven elements and electrically connected to the ground plane. A design ratio,  $\tau$ , of 0.886 was used for this UHF model along with an element-spacing-to-elementlength ratio, s/l, of 0.0568. The diameter of the radiating element was 1/8 inch.

The VSWR of the antenna was measured with respect to 50 ohms for different transmission-line-toground-plane spacings. The following configurations were tried:

a. uniform transmission - line - toground-plane spacing (1/16 inch) and uniform transmission-




Figure 12 (a) — Microwave model of a log periodic monopole array with parasitic elements—one parasitic element per cell (7 = 0.898, 8 = 0.0557).

Driven elements shown in this view.




Figure 12 (b) — Microwave array model of Figure 12 (a). Parasitic elements shown in this view.

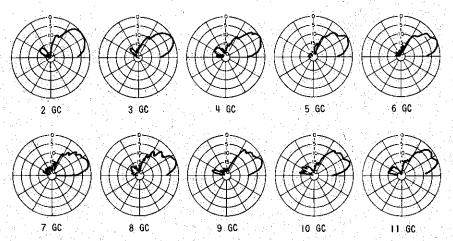


Figure 13 — E-plane radiation power patterns of a log periodic monopole array with parasitic elements ( $\tau = 0.898, \frac{s}{l} = 0.0557$ ).

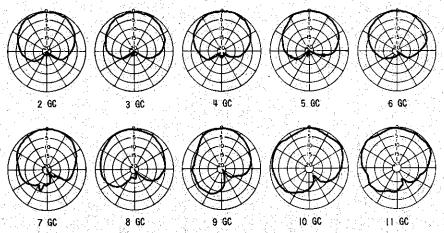


Figure 14 — H-plane radiation power patterns of a log periodic monopole array with parasitic elements ( $\tau=0.898, \frac{s}{l}=0.0557$ ).

line-to-parasitic-element spacing (1/16 inch)

b. uniform transmission - line - toground-plane spacing (1/16 inch) and tapered transmissionline-to-parasitic-element spacing (tapered from 1/16 inch at feed end to 3/16 inch at opposite end)

c. tapered transmission - line - toground-plane spacing (tapered from 1/16 inch at feed to 3/16 inch at opposite end) and uniform transmission-line-to-parasitic-element spacing (1/16 inch)

The results of the VSWR measurements as a function of frequency for these various configurations are shown in Figure 10. A good match is shown to exist between the antenna and the coaxial line feed for all three configurations. It is important to note that the VSWR is nearly insensitive to the variations in the transmission-line to parasitic-element spacings. This behavior serves as evidence that the parasitic elements are excited by mutual coupling effects rather than by capacitive coupling.

This antenna operates in a pseudo-frequency-independent manner. A few of the measured E-plane radiation power patterns of this antenna are shown in Figure 11. It can be seen that the radiation-pattern shapes remain essentially constant with frequency. The half-power beamwidths are 38° in the E plane and 120° in the H plane (not shown). These radiation patterns have a front-to-back ratio of 15 dB.

In its simplicity of feeding, this antenna has the advantage over other log periodic monopole designs. No balun transformer is required, no critical spacing between the transmission-line feeder and the ground plane or parasitic elements exists, and no capacitive coupling to the elements is involved.

A second model of the monopole array with parasitic elements was constructed using a smaller value of  $\tau$  and a larger value of s/l. A value of  $\tau$  equal to 0.807 and s/l equal to 0.104 was used. This antenna did not operate in a frequency-independent manner. There was radiation pattern breakup at the frequencies where the main source of radiation appeared at the parasitic elements. The results of this experiment showed that the mutual coupling between the parasitic element and driven element was too low, indicating that there is a lower limit to the value of  $\tau$  that can be used with this class of antennas.

An additional experiment of interest was performed where the parasitic elements of the first antenna discussed in this section were disconnected from the ground plane. This configuration of the antenna failed to work in a frequency-independent manner.

#### Microwave Model

A microwave version of the log periodic monopole antenna with parasitic elements was designed to operate from S- through X-band frequencies. A design ratio of 0.889 and element-spacing-to-length ratio of 0.0557 was used. The antenna itself was etched on a double clad printed circuit board with the driven elements and the feeder line etched on one side, as shown in Figure 12(a). The connection at the feed can be seen in this illustration. The parasitic elements are etched on the opposite side and are shown soldered to the ground plane in Figure 12(b). The longest element of the antenna is 1.556 inches in length, and the shortest element is 0.191 inch in length.

The characteristics of this antenna were measured and found to be pseudofrequency independent. An impedance circle of about 50 ohms with a VSWR of 3:1 was obtained from 1.5 - 12.6 Gc. Radiation pattern measurements were also measured over this frequency range. Some

of the E- and H-plane (20° conical cut) radiation power patterns are shown in Figures 13 and 14. These radiation patterns have essentially constant beamwidths with a constant vertical take-off angle over the entire frequency range and with a front-to-back ratio of about 15 dB.

The log periodic antenna is well suited for microwave applications in that it provides good electrical performance in this frequency range and is inexpensive to construct. Good performance is possible primarily because of the simplicity of feeding the antenna. No special coaxial transformers are required, and there is no need for coaxial lines or other components in the vicinity of the element (such components would be a large percentage of the size of the smallest element). The independence from any form of capacitive coupling eliminates the need for critical spacings.

### CONCLUSION

The log periodic dipole and monopole arrays with parasitic elements have been introduced and their characteristics presented. It was shown that the method of feeding these antennas is relatively simple, making the antennas suitable for frequency ranges that are difficult to cover with other log periodic antennas. It was also shown that an antenna having one or more parasitic elements be-

tween each pair of driven dipole elements will work as a pseudofrequency-independent antenna.


In this respect there exist numerous configurations and possibilities with the dipole or monopole arrays having multiparasitic elements. A limitation on the log periodic dipole or monopole array with parasitic elements is that larger values of  $\tau$  or smaller values of  $\alpha$  must be used in comparison with other log periodic antennas. As a result, this antenna will have a high density of elements.

#### REFERENCES

- Isbell, D. E., "Log Periodic Dipole Arrays," IRE Trans. AP, Vol. AP-8, No. 3, May 1960, pp. 260-270.
- Mittra, R. and K. E. Jones, "Theoretical Brillouin (k-β) Diagram for Monopole and Dipole Arrays and Their Application to Log Periodic Antennas," 1963 IEEE Intl. Conv. Rec., Part 1, March 25-28, 1963, pp. 118-128.
- Hudock, E. and P. E. Mayes, "Propagation along Periodic Monopole Arrays," 1963 PTG-AP Intl. Symp. Digest, July 9-11, 1963, pp. 127-132.
- Elfving, C. T., "Design Criteria for Log Periodic Antennas," Paper 1/2, 1961 WESCON, August 22-25, 1961.
- Jasik, H., Antenna Engineering Handbook, McGraw-Hill Book Co., Inc., New York, N. Y., 1961, pp. 5-6 to 5-11.
- Berry, D. G. and F. R. Ore, "Log Periodic Monopole Arrays," 1961 IRE Intl. Conv. Rec., Part I, March 20-23, 1961, pp. 76-85.

# Transversely Polarized Corner Reflector Antenna

KIYOSHI NAGAI NATIONAL RESEARCH COUNCIL OF CANADA



#### INTRODUCTION

An antenna which we shall call the transversely polarized corner reflector antenna consists of a corner reflector whose apex angle is 90° and a 90° V-shaped antenna which is placed in the corner in a plane normal to the axis. Thus, this antenna radiates a wave polarized transversely to the common corner reflector antenna with a dipole parallel to the axis.

General expressions for the E- and H-plane radiation patterns of the antennas were derived by assuming a reflector of infinite size and a sinusoidal current distribution on the V-antenna. Parameters were chosen from this general expression to optimize the radiation patterns, and a test antenna was built. Measured patterns for the test antenna showed good agreement with theoretical patterns. The input impedance and the gain of the test antenna were also measured and found to be good.

Finally, top and bottom plates were put on the test antenna, so that it became a sectoral horn excited by a 90° V-antenna. This horn antenna also showed good characteristics — especially the gain which reached 16 dB over a dipole. Thus, this horn antenna is roughly equivalent over a narrow frequency band to a conven-

$$D(\theta) = j4 \left[ \frac{\sin(kh \sin \theta)}{\sin \theta} \left[ \left\{ \cos(kl \cos \theta) - \cos kl \right\} \cos(kh \cos \theta) \right. \right.$$

$$\left. - \left\{ \sin(kl \cos \theta) - \cos \theta \sin kl \right\} \sin(kh \cos \theta) \right]$$

$$\left. + \frac{\sin(kh \cos \theta)}{\cos \theta} \left[ \left\{ \cos(kl \sin \theta) - \cos kl \right\} \cos(kh \sin \theta) \right. \right.$$

$$\left. - \left\{ \sin(kl \sin \theta) - \sin \theta \sin kl \right\} \sin(kh \sin \theta) \right] \right]$$

$$(1)$$

$$D(\phi) = j\frac{8}{\sqrt{2}} \left[ \frac{\sin\left(kh \frac{\cos\phi}{\sqrt{2}}\right)}{\sin^2\left(\cos^{-1}\frac{\cos\phi}{\sqrt{2}}\right)} \left[ \cos\left(kh \frac{\cos\phi}{\sqrt{2}}\right) \left\{ \cos\left(kl \frac{\cos\phi}{\sqrt{2}}\right) - \cos kl \right\} \right] - \sin\left(kh \frac{\cos\phi}{\sqrt{2}}\right) \left\{ \sin\left(kl \frac{\cos\phi}{\sqrt{2}}\right) - \frac{\cos\phi}{\sqrt{2}} \sin kl \right\} \right]$$
(2)

tional sectoral horn antenna of considerably greater length.

### THEORETICAL RADIATION PATTERN

Let us assume that the corner is infinite in size, that the current on the V-antenna is sinusoidal, and let us take the coordinates as shown in Figure 1

Then, using the image method, the E-plane radiation pattern is given by Equation (1) where

$$k = 2\pi/\lambda$$
,  $\lambda =$  wavelength

 h = distance between the reflector plane and the V-shaped antenna

Also, the H-plane radiation pattern is given by Equation (2). E- and H-plane radiation patterns were calculated from Equations (1) and (2) for all combinations of

$$l = 1.5\lambda$$
, 1.75 $\lambda$  and  $2\lambda$ 

and

$$h = 0.125\lambda, 0.250\lambda, 0.375\lambda, 0.500\lambda \text{ and } 0.625\lambda$$

and plotted. It was found that the best the microwave journal



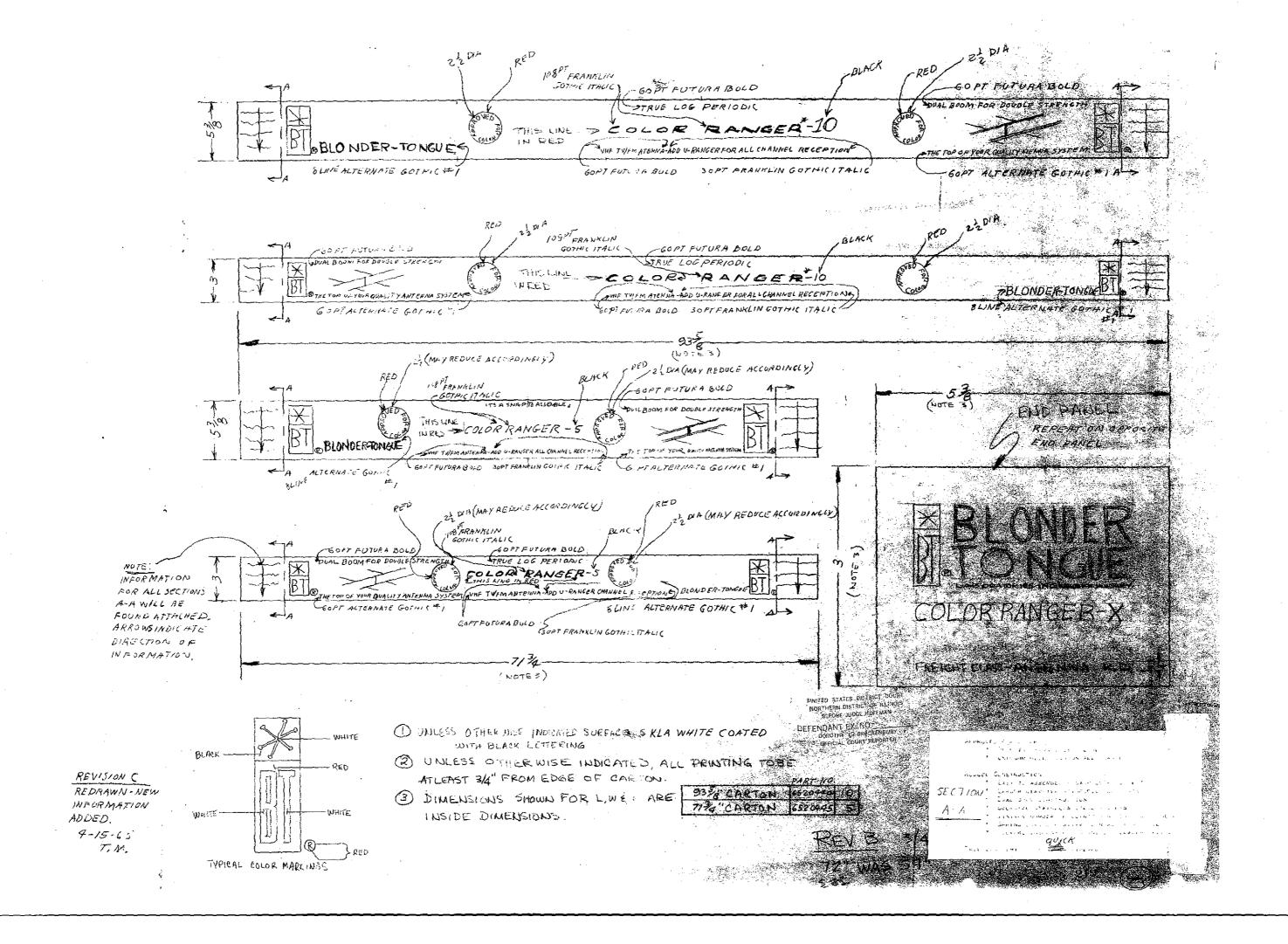
#### KIYOSHI NAGAI

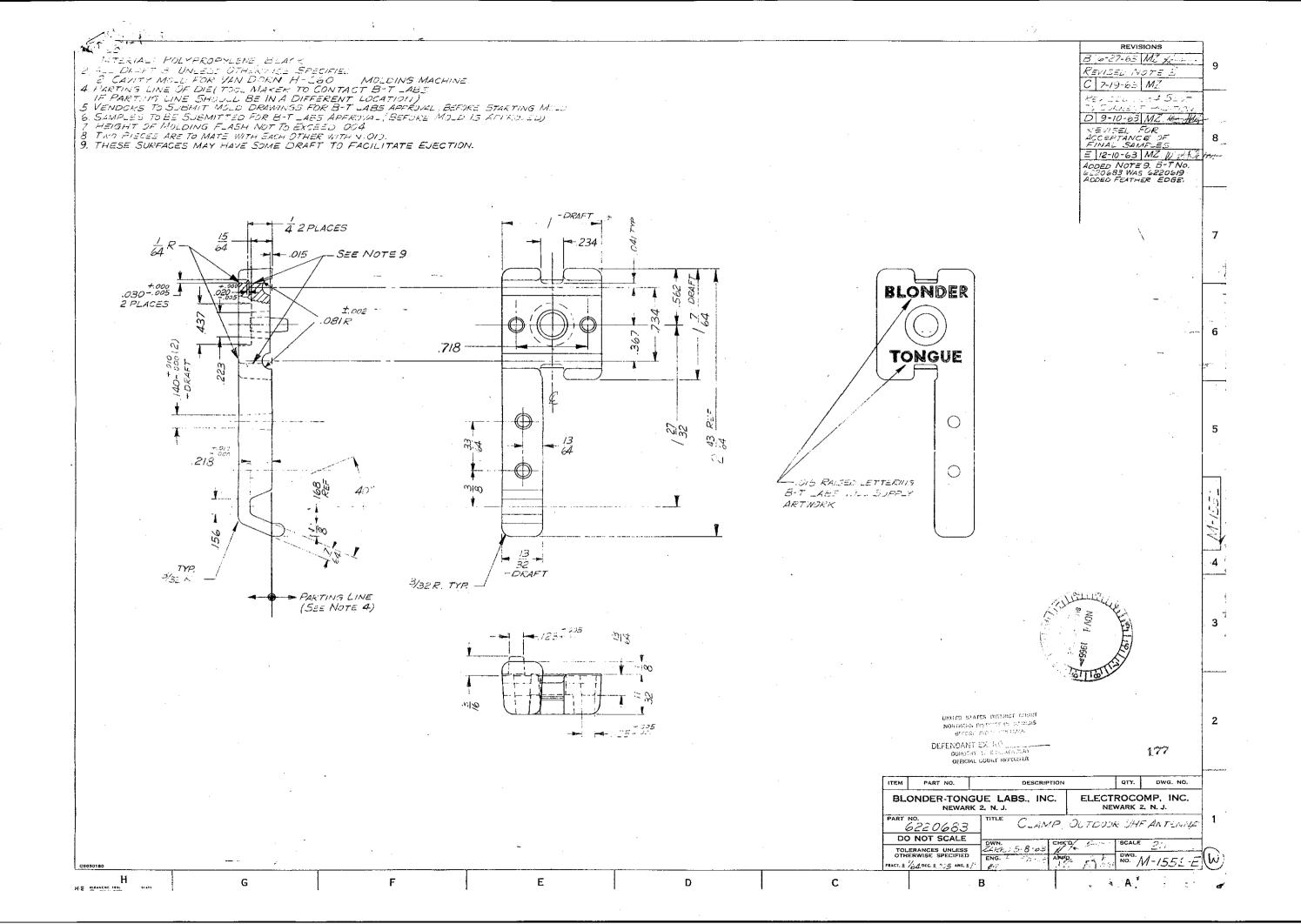
RADIO & ELECTRICAL ENGINEERING DIVISION NATIONAL RESEARCH COUNCIL OTTAWA, CANADA

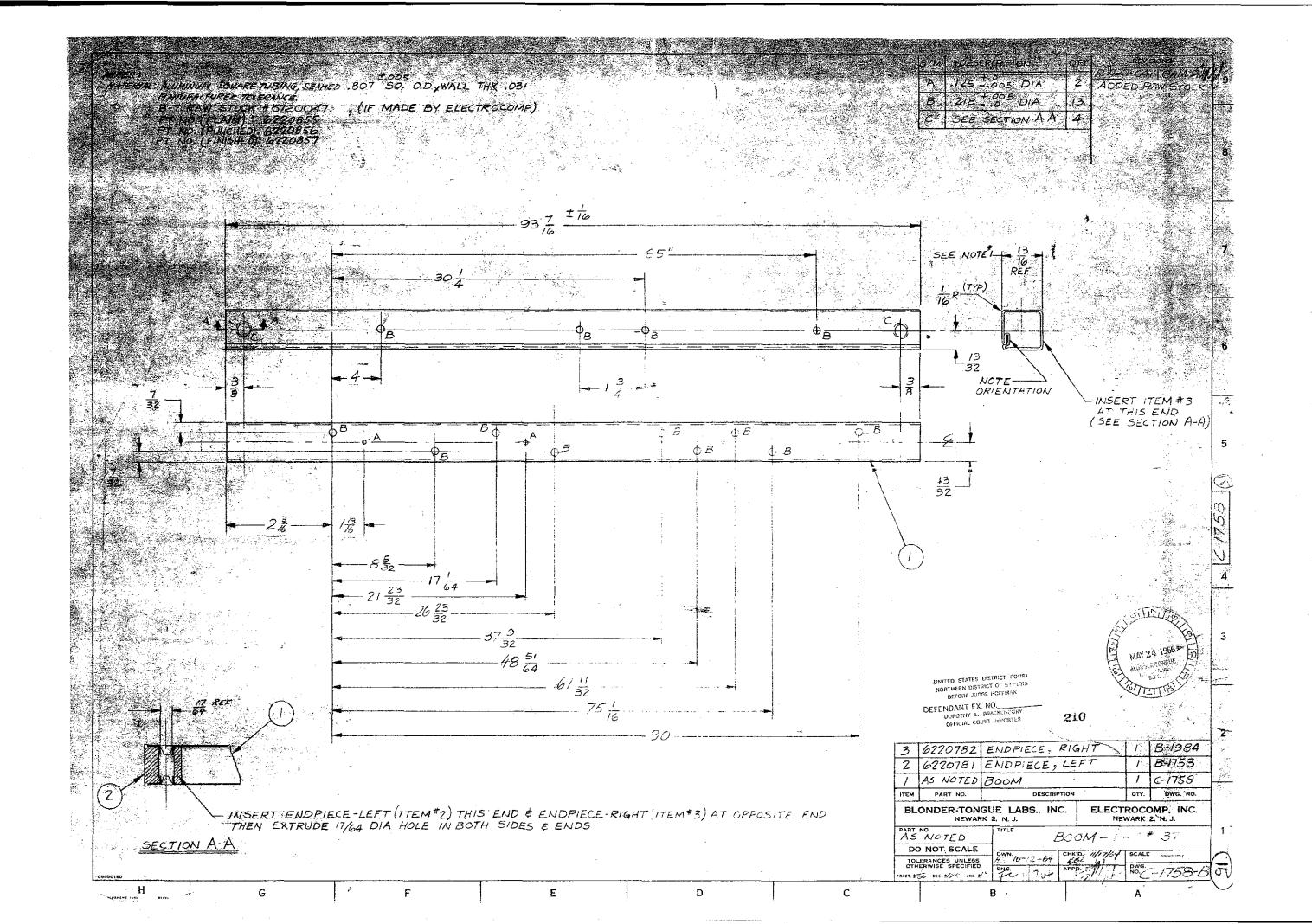
Dr. Nagai received a BSc degree in Electrical Engineering (1951) and a PhD in Engineering (1960) from Tohoku University, Japan. In 1960 he joined the Research Institute of Electrical Communication, Tohoku University as an associate

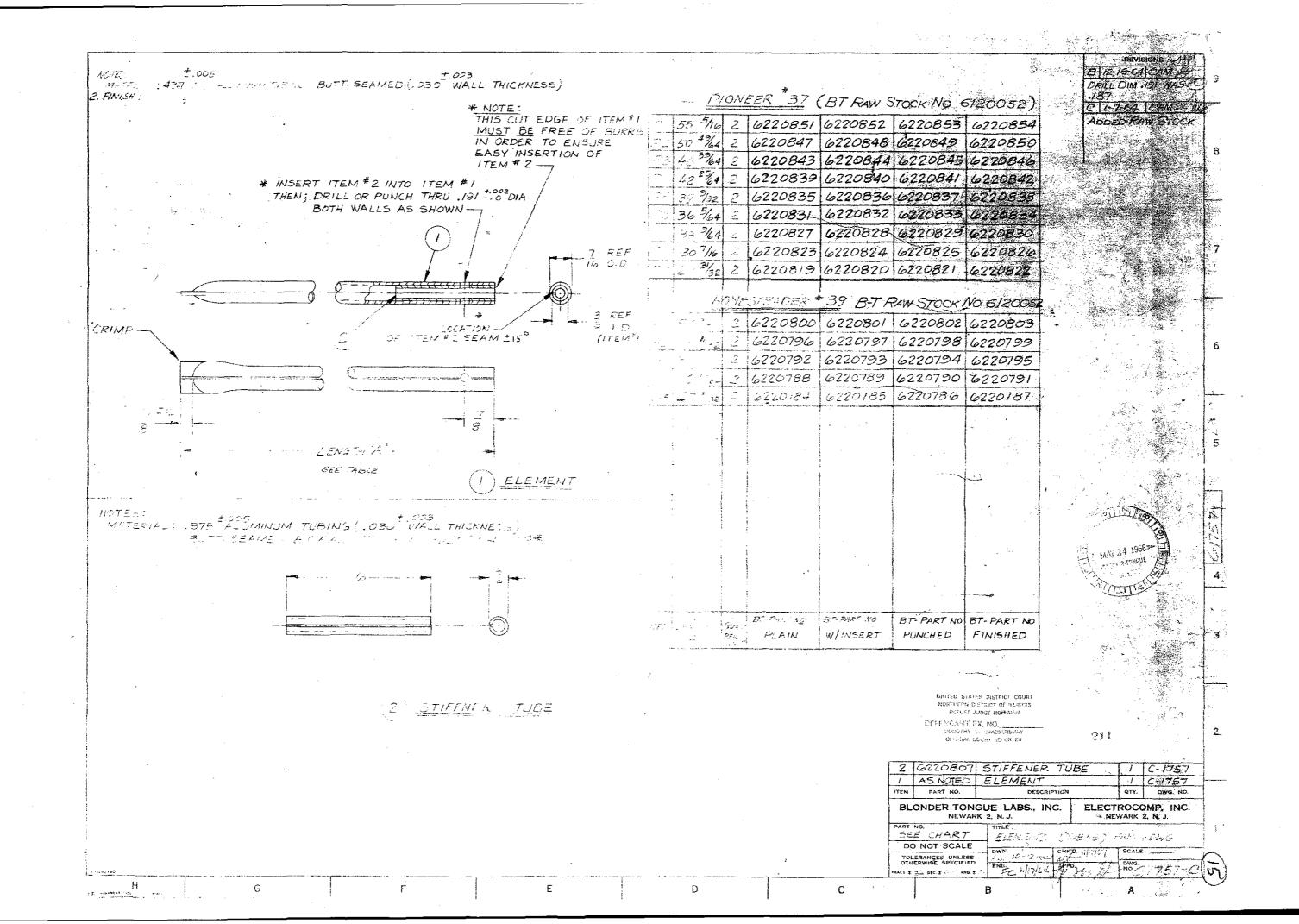
professor. In 1963 he obtained a leave of absence from the university to work at the National Research Council of Canada as a postdoctorate fellow, where he was engaged in research on antennas. He returned to Japan in November 1964 and resumed his post at Tohoku University. Dr. Nagai is a member of the IEEE and IECE (Japan).

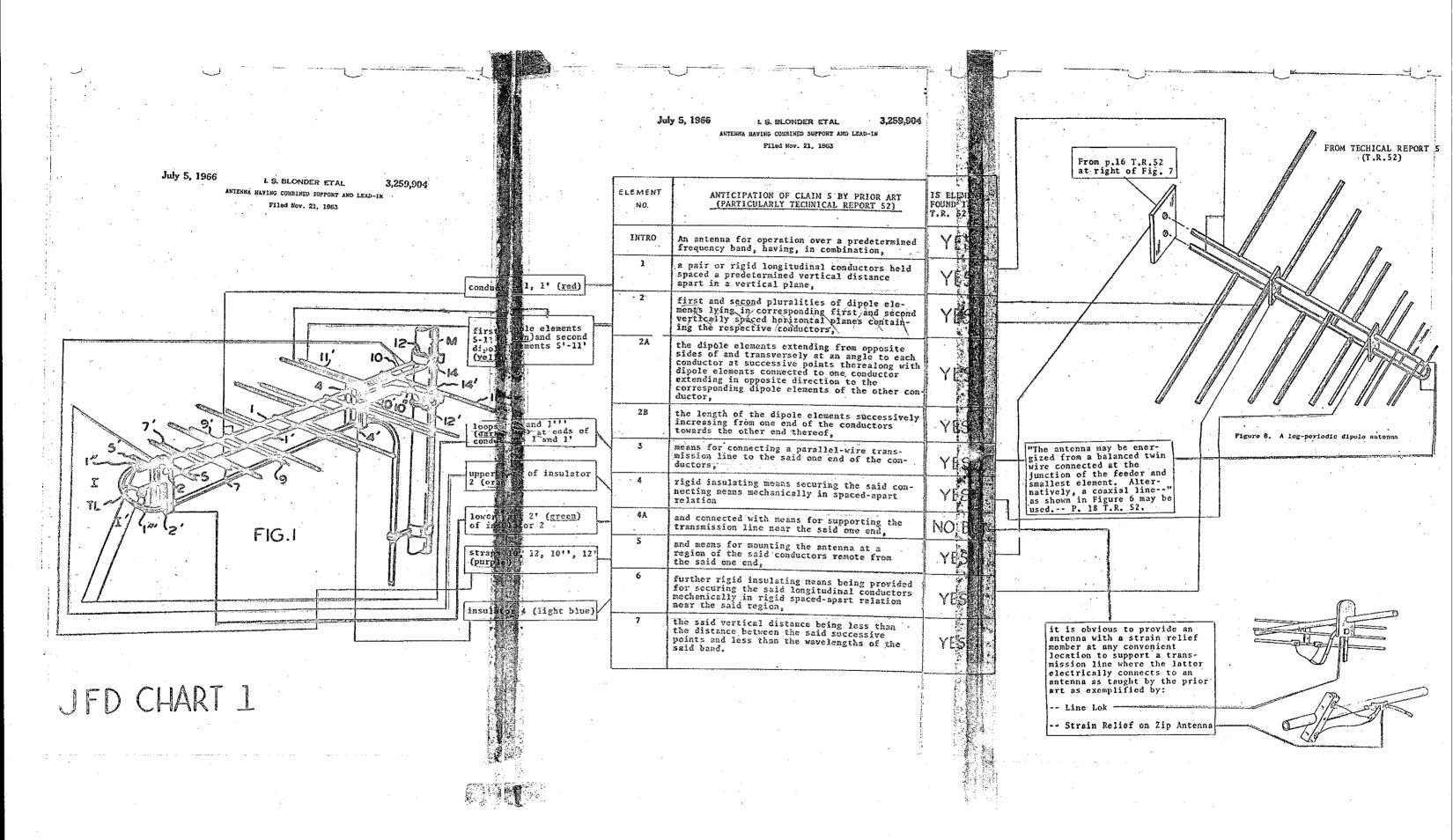
Separate Stran relief member Transmission but 13-T Was May 18:66 NNew LPV-VU18,15,12, LPV-TV19,16,13,10,7,5,3. UNITED STATES DISTRICT COURT NORTHERN DISTRICT OF ILLINOIS COU DEFORE JUDGE HOFFMAN DEFENDANT EX. NO. JFD-16 DOROTHY L BRACKENBURY OFFICIAL COURT REPORTER Handwiller motes addet by 2. S. Blace











IS ELEMENT FOUND IN OLD LPV-VU & LPV-TV?

YES

YES

YES

YES

YES

YES.

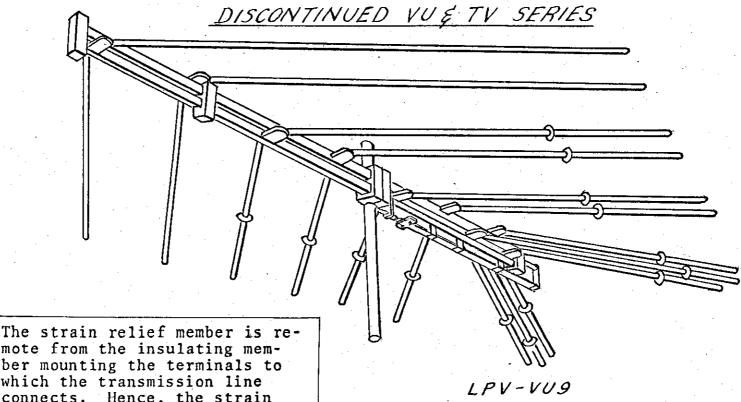
YES.

NO

YES

NO

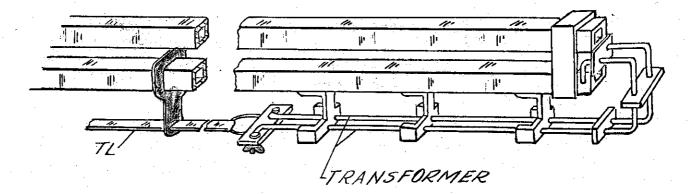
YES



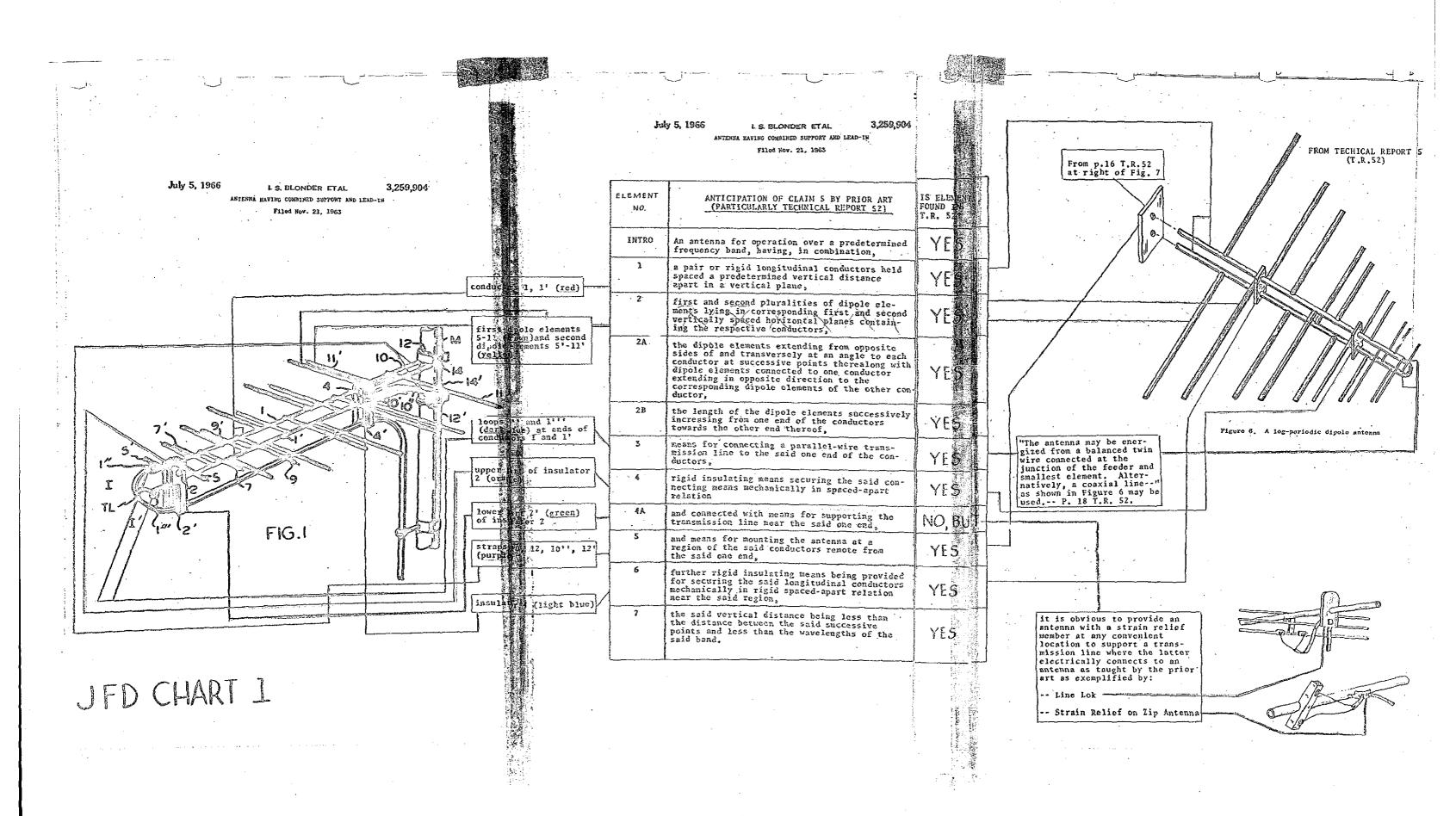
mote from the insulating member mounting the terminals to which the transmission line connects. Hence, the strain relief and insulating members are no more connected together than each member of the antenna is "connected" to every other member by virtue of the fact that the antenna is a mechanical assembly of parts. Note that the Blonder et al strain relief 2' is integral with insulator 2 while in the JFD antenna the strain relief member is spaced from the member mounting the transmission line connecting terminals.

Further, the conductors forming an impedance matching transformer bring the transmission line connecting terminals to a point remote from "said one end of the conductors" and the strain relief for the transmission line connected to these terminals is even more remote from "said one end" than are these terminals.

There is no rigid insulating means other than claim element 5 in the region where the antenna mounts to the mast.



JFD CHART 2E



The Rev. and Mrs. Paul Burt sity of Florida. tion at 8 p.m. Sunday in Wesley grant.

Foundation.

Douglas -was selected from a

at hosts and hosterses,

at hosts and hostecses.
Dr. Burt's sister, Miss Viola WIII all Placed Burt of New York City, will be a WIII all Placed house guest of the Burts for the weekend, coming especially for the reception. Mrs. Barbara Burt Armason, the Burts only daughter.

Ilives in Montercy, Calif., a n of Change airman. Thursday vices earlier in the day,

do to be here from out-of-town.

Bishop Northeott became pastor of the First Methodist Church of Champaign the some year that Dr. Burt came to Wesley. Bishop Northeott became pastor of the First Methodist Church of Champaign the some year that Dr. Burt came to Wesley. Bishop Northeott became year that Dr. Burt came to Wesley. Bishop Northeott became year that Dr. Burt came to Wesley. Bishop Northeott became year that Dr. Burt came to Wesley. Bishop Northeott became year that Dr. Burt came to Wesley. Bishop Northeott became year that Dr. Burt came to Wesley. Bishop Northeott became year that Dr. Burt came to Wesley. Bishop Northeott became year that Dr. Burt came to Wesley. Bishop Northeott became year that Dr. Burt came to Wesley. Bishop Northeott became year that Dr. Burt came to Wesley. Bishop Northeott became year that Dr. Burt came to Wesley. Bishop Northeott became year that Dr. Burt came to Wesley. Bishop Northeott became year that Dr. Burt came to Wesley. Bishop Northeott became year that Dr. Burt came to Wesley. Bishop Northeott became year that Dr. Burt came to Wesley. Bishop Northeott became pastor of the Willian at the still Bloom.

Dean Jack W. Peltason of the Champaign the sum year that Dr. Burt came to Wesley. Bishop Northeott became year that Dr. Burt came to Wesley. Bishop Northeott became year that Dr. Burt came to Wesley. Bishop Northeott became year that Dr. Burt came to Wesley. Bishop Northeott became year that Dr. Burt came to Wesley. Bishop Northeott became year that Dr. Burt came to Wesley. Bishop Northeott became year that Dr. Burt came to Wesley. Bishop Northeott became year that Dr. Burt came to Wesley. Bishop Northeott became year that Dr. Burt came to Wesley. Bishop Northeott became year that Dr. Burt came to Wesley. Bishop Northeott became year that Dr. Burt came to wesley. Bishop Northeott became year that Dr. Burt came to Wesley. Bishop Northeott became year that Dr. Burt came to Wesley. Bishop Northeott became year that Dr. Burt came to Wesley. Bishop Northeott became year that D

from the U. of I. are Mrs. E. L. S. mmons, Deca-He has been on the faculty since turn Mrs. Robert Kimbell, Wheat-1954 and also has worked with the on, Mrs. Clarence Nordling, Paris, Illinois State Geological Survey Mrs. John VanSickie, Rockford; and Shell Oil Company. Mrs. Forrest Colvell and Mrs. Prof. Cropp is a member of Phi A. K. Laing, both of Champaiga, Kappa Phi and Sigma Xi honor Mrs. Robert I. Dickey is general societies, Geological Society of chairman.

Armason, the Burts only daughter.

Hves in Montercy, Calif., and Gerald Lee Mittan, 25, former Eight U. of I, men now will be unable to attend, but many Chanute airman, Thursday in members of the Academy.

Bishop and Mer. H. Clifford Northcott are among those expected to be here from out-of-town.

Bishop Northcott became pastor of Bishop Northcott became pastor of the East Coast, Probation was been pastored by Probation of the East Coast, Probation was been pastored by Probation Officerous Metallics and Charles M. Flavelling terms and pleaded gainty to Carl S. Marvel, chemist, Prof. C. Ladd by Drobation of the East Coast, Probation was been pastored by Probation Officerous Metallics and Charles M. Flavelling terms.

22. assistant dean.

The appointment will be on a the evening.

Inall-time basis, Prof. Cropp will. Floral and lable appointments when the car collided with spend the rest of his time with for the reception have been creat-toaching and research activities in the geology department.

L. Whiting, Mrs. Donald G. Smith, Born in Wheeling, W. Va., Cropp Mrs. Harold Jackman, Mcs. Clyde received a benicler's degree from Titus and Mrs. Walter Johnson.

Wives of corporation members and members are Mrs. E. L. Simmons, Decentify the processor of the properties of the college of Wooster, Ohio, and master's and decloral degrees will pour during the evening. They from the U. O. 1.

When here we want to be a support of the college of Wooster, Wooster, Ohio, and master's and decloral degrees will pour during the evening. They from the U. O. 1.

When here we want to be a support of the college of Wooster, Wooster, Ohio, and master's and decloral degrees will pour during the evening. They from the U. O. 1.

When here we want to be a support of the college of Wooster, Wooster, Ohio, and master's and decloral degrees will pour during the evening. They from the U. O. 1.

When here are the case of the college of Wooster when the car collided with other on U.S. Highway 136.



ONLY 83

Eight at U.I. in Arts and Sciences Group. School, has been awarded a grant University of Illinois war named again. Prof. Materials

High School Teachers of Science can Academy of Arts and Sci Rubinowitch, physicist and Mathematics at the Universences. The Rev. and Mrs. Paul Burt sity of Florida.

The Institute will be held June eleminary and chemical improved for their 33-year mainistry by Wesley church and 19 through Aug. II. It is supported ing since 1992, Prof. Leonard is ident of American Association at 2 p.m. Sunday in Wesley grant.

Doublas was selected from a anist best known as outlan

WASHER AILING?

*"*"

Community residents are invited group of more than 600 applicants:

All areas of science are repre. whom Prof. Learner of sented in the Academy, which was here as a post one of science invited in a charten members and the Wesley Reckless Homicide:

Foundation student council will not Reckless Homicide:

In those and bostesses. sented in the Academy, which was here as a post one and same founded during the American Revolution under the teadership of John Adams, second president WASHER OR WASHER of the United States. Three men from the state of

Illinois were elected. The others are Charles P. Miller and Henry Taube, both of the University of Chicago.

alumni are expected to attend diffi-er the reception of the church ser-vices earlier in the day.

"Soundy Court was granted probac: The others are Prof. Joint Bar-tion for two years. deen, Nobel Prize physicist; Prof.



antoul Turn Right on the First Road

Choice Foods . . . Corefully Prepared



Enjoy a new delight in dining - put of this work food at down to earth prices

Open Daily 2:00 - 5:50 Sun. & Molidaya noon to 8 P.M. Closed Mondays Call TW 2-3401

Diner's Club and American Express Credit Carde Honore

# of I. Develops Powerful Cropp All-Channel VHF Antenna

that is planned to receive all

VHF ch

from the U. o. i.

Americas, Octological Society of cusamana.

Dr. Burt is religing this year Paleontologists and Mineralogists, after one of the longest ministries!

American Association of Petrol, at one church known in Metholeum Geologists, American Association, His retirement will become ciation for the Advancement of effective in June or later, depend-Science, Association of Geology ing on the naming to a successor. Science, Association of Goology ing on the naming of a successor Teachers and Illinois State Acade my of Science,

### SERVICES SATURDAY FOR FLOYD STEVE AS Rantuck (Special)

Funeral services for Floyd Ste-Lyle Hawkey, 1705 Porkside
Ter., holds a model spiral antenna of the type to be installed years, his been helping Prof. vens, 59, will be held at 2 p.m. Saturday in Plank Funeral Home radio astronomy project for two Saturday in Pietz Seneral florae, years, this been helping Prof. Rantoul, Bural will be in Maple. John D. Dyson with testing.

nev is a pati r

UNLIMITED Phone FL 6-1543

To serve you belier on your Mother's Day outing.

FOR FAST SERVICE CALL:

### the Democratic proposal, intro-tions are now completed with a Broadview' manufacturer. Three hundred of the spiraling antennas will be installed along onal Districts. State Rep. Edwin E. Dale (R-loot towers in the trough of the Champaign), one of the 10 Re-publicans who will draft their party's proposal and also a mem-Radio signals from the stars her of the House Committee on

NEW VEF ANTENNA

Prof. Paul E. Mayes, left

of I. Antenna Laboratory instal

By Lynn Ludlow Engineering research at the University of Illinois has develop-

ed a powerful V-shaped televisi antenna that will receive all VHF channels equally well. This gives it a marked advan tage over other antennas used for long - distance reception. Most are designed to receive one chan nel better than others. Negotiations are under way with manufacturers, although market-ing problems may keep the new

ana from appearing soon in your neighborhood store. Prof. Paul E. Mayes and Rob

ort L. Carroll, a graduate student, are co-inventors. Patents will be

held by the U of I. Foundation

Like the spiral antenna on Tran sit 1-B, an earth satellite still orbiting, the television antenna is a byproduct of the U. of I. Antenna

Laboratory, The laboratory, part

of the department of electrical engineering, has been concentrat

ing in recent years on "frequency independent" autennas for high speed aircraft.

Another antenna invented at the

radio emissions from distant stars

at the University's radio-telescope

not V-shaped but more like the

Distress Plan

for altering the state's congres-sional districts.

duced into the Illinois flouse Tues-

day, calls for extreme revamp-

ing of the 21st and 22nd Congres-

elections and reapportionment,

said Thursday there was "no doubt" but that the Democratic

The committee on elections and

reapportionment will have to act

on any proposed redistricting plan.

According to Rep. Dale, the com-mittee should meet soon to con-

sider some of the proposals which

Magic Show at Library

Tony Parks, a 5th grader at Webber Schol will present a mag-

ie show during the children's pro-

gram at 9:30 a.m. Saturday in Ur-

bang Free Library, Mrs. Berniece Fiske, children's librarian, w111

nlan was a gerrymander.

have been made.

tell stories.

sional Districts.

Ten Republican members of the fied. Illinois House and Senate will

meet next week to draft a coun-laboratory, invented the spiral anterproposal to the Democratic plan tennas to be installed at the radio

Antenna Described

laboratory will be used to receive FOR RADIO TELESCOPE

at the U. of I. radio telescope.

ber of ways, most of them classi-

Prof. John D. Dyson, also of th

telescope. A model has been con

a model television antenna for

testing purposes on the roof of

the Electrical Engineering Re-

search Laboratory. Its ribs are

swept forward in a new design

- Downtown Urbana 318 W. Water St. (Between Broadway and Race)

Urbana's Finest Cockrail Lounge . . featuring . . ITALIAN FOODS - Pizza, Sphaghetti, Lasagna SPECIAL AGED STEAKS - a gourmet's delight

DELICIOUS SEAFOODS and lobster tails WE DELIVER - DIAL 7-8366 - OPEN DAILY AT 4 P.M. - NOON SAT.

SEE Y

Take !

denly

a rul:

secre.

sion i

turns

Feel t

–Buic

ARITARIA DESCRIEG

In some ways the new television anticenan resembles the conventional Nagi autenna after a terrific windstorin. Peurteen aluminum ribs are attached diagonally to two central eight-foot posts, which will be mounted on a lotter areas served by both types justed. These who operate the housetop or a 40-foot tower and created in the direction of the UHF model pit Up Claudiant students will make the few to a nearby the word load tower areas served by both types justed. Those who operate the home.

Antical Dyson was teaming to did Loyd will disjoint will be reflected from the sides of the tough to the antennas, which will be reduced by the house trailer in tends to the more or the distoint of the direction of the direction of the UHF model is now mount. Sunham Hoe erwent major Concentration

OR KNOWS

television stations it is trying to pick up.

The big difference, however, is residence, 1902 Broadmoor Dr. He in reception of more than one station. The antenna will probably be most useful for persons and Peoria, but the expects to be living in fringe areas that are solved by more hadroune tolevision station in different cities.

Mayes and Carroll have constructed one model for VIII's and eet in Airborne, Television In the visual properties of the sky.

Mayes and Carroll have constructed one model for VIII's and eet in Airborne, Television In the only united the struction gets under way.

The special advantage of this suggests and the special but it will permit the fixed telescope installation to be aimplied as able to receive just as clearly the solved by more hadroune tolevision and programs to be bearing as much as 30 decisions station in different cities.

Mayes and Carroll have constructed one model for VIII's and eet in Airborne, Television In the only antenna with this quality.

Complicated electronic mechanisms, would be needed to do the YOUR DOG audivox SUCCESSOR TO THE Distant Electric HEARING AID DIVISION HEARING SERVICE

seer in Airborne Television Instruction gets under way.

The "resonant -V" antonna is ions of two fruitful designs conceived at the laboratory, the spiral antenna designed several years ago by Prof. V. H. Rumsey, how of the University of California, has been adapted in a number of ways, most of them classis. 327 N. Hickory, Champaign

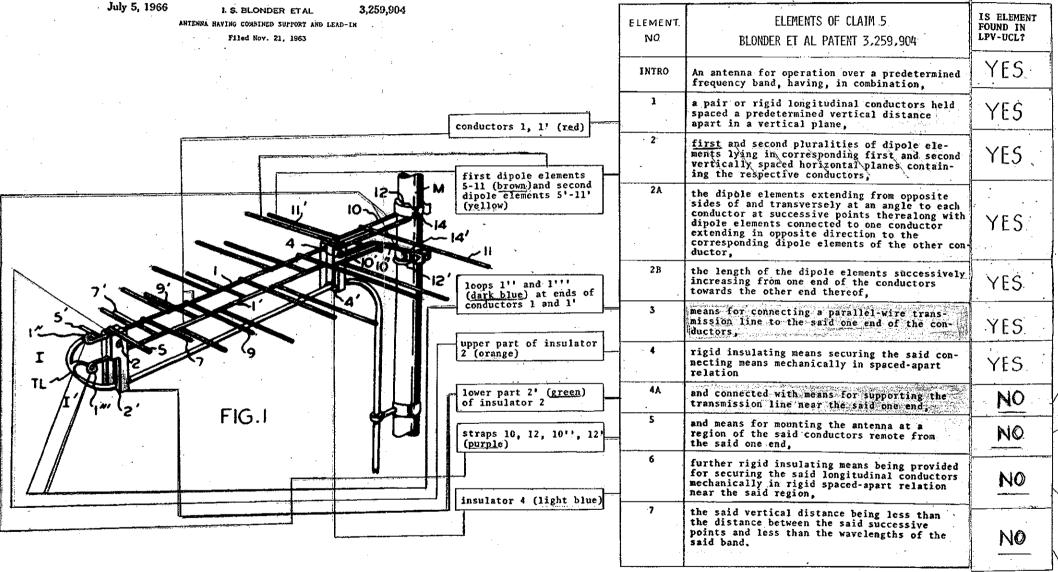
RADIO CAB

FL 2-3232 FL 2-4263

MUSIC NIGHTLY

Mary Camble at the organ plays the music you want

CHART SHOWING WHEREIN ELEMENTS OF CLAIM 5
OF BLONDER ET AL PATENT 3,259,904
ARE NOT FOUND IN JFD STRUCTURES

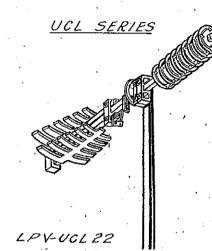


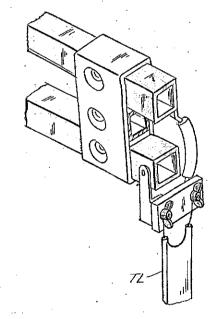
The strain relief member is remote from the insulating member mounting the terminals to which the transmission line connects. Hence, the strain relief and insulating members are no more connected together than each member of the antenna is "connected" to every other member by virtue of the fact that the antenna is a mechanical assembly of parts. Note that the Blonder et al strain relief 2' is integral with insulator 2 while in the JFD antenna the strain relief member is spaced from the member mounting the transmission line connecting terminals.

No, for Models LPV-UCL 18, 22, 26 since each is mounted adjacent to the transmission line connecting points.

Detailed explanation depends upon the interpretation given by B-T.

The vertical distance (centerto-center) between the longitudinal conductors is 2 3/4 inches while in each instance the spacing (center-to-center) between successive points is less than 1 3/4 inches.





JED CHART 2A

JFD CHARTS 2A-2E

IS ELEMENT FOUND IN OLD LPV-VU & LPV-TV?

YES

YES

YES.

YES

YES

YES

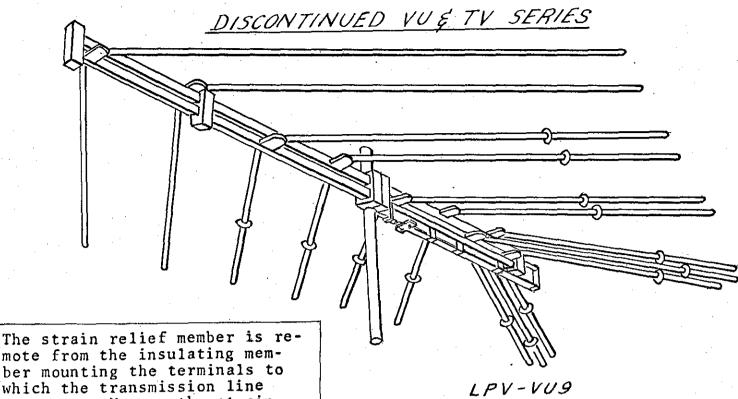
YES.

NO

YES

NO

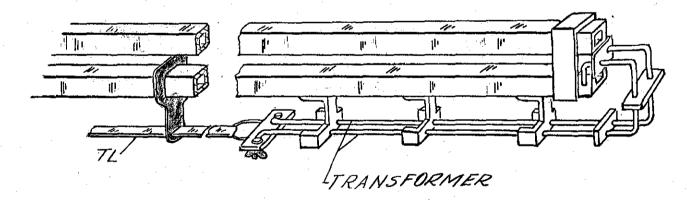
YES



The strain relief member is remote from the insulating member mounting the terminals to which the transmission line connects. Hence, the strain relief and insulating members are no more connected together than each member of the antenna is "connected" to every other member by virtue of the fact that the antenna is a mechanical assembly of parts. Note that the Blonder et al strain relief 2' is integral with insulator 2 while in the JFD antenna the strain relief member is spaced from the member mounting the transmission line connecting terminals.

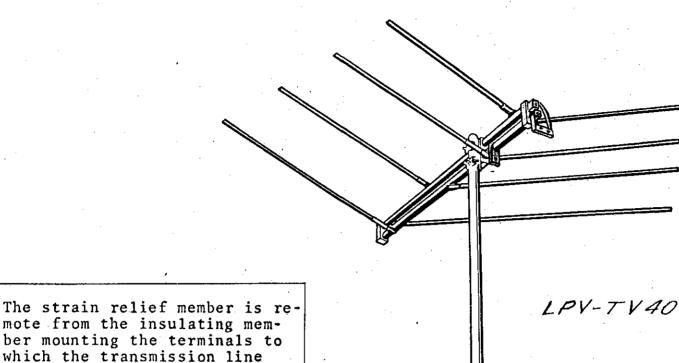
Further, the conductors forming an impedance matching transformer bring the transmission line connecting terminals to a point remote from "said one end of the conductors" and the strain relief for the transmission line connected to these terminals is even more remote from "said one end" than are these terminals.

There is no rigid insulating means other than claim element 5 in the region where the antenna mounts to the mast.



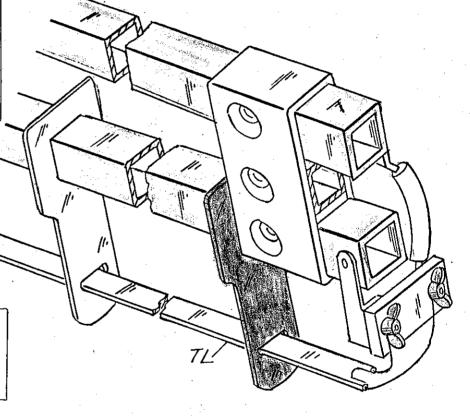
JFD CHART 2E

### CURRENT TV SERIES



ber mounting the terminals to which the transmission line connects. Hence, the strain relief and insulating members are no more connected together than each member of the antenna is "connected" to every other member by virtue of the fact that the antenna is a mechanical assembly of parts. Note that the Blonder et al strain relief 2' is integral with insulator 2 while in the JFD antenna the strain relief member is spaced from the member mounting the transmission line connecting terminals.

There is no rigid insulating means other than claim element 5 in the region where the antenna mounts to the mast.



JFD CHART 2D

IS ELEMENT FOUND IN NEW LPV-TV?

YES

YES

YES.

YES

YES

YES

YES

NO

YES

NO

YE5

IS ELEMENT FOUND IN NEW LPV-VU?

YES

YES

YES

YES

YES

YES

YES.

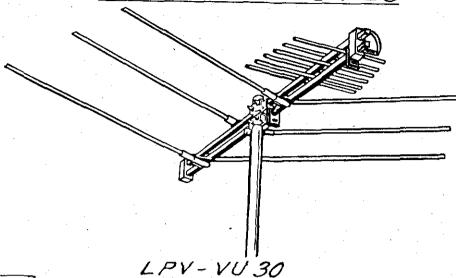
NO

YES

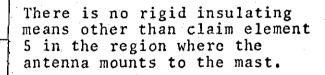
NO

NO

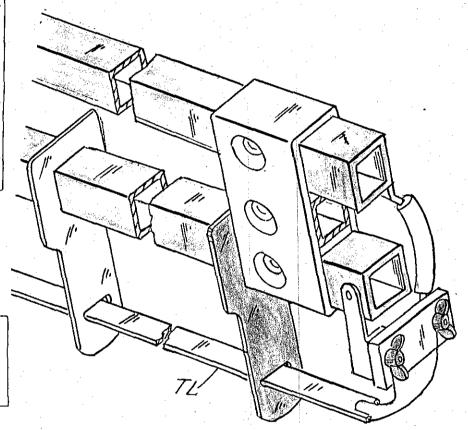
CURRENT VU SERIES



The strain relief member is remote from the insulating member mounting the terminals to which the transmission line connects. Hence, the strain relief and insulating members are no more connected together than each member of the antenna is "connected" to every other member by virtue of the fact that the antenna is a mechanical assembly of parts. Note that the Blonder et al strain relief 2' is integral with insulator 2 while in the JFD antenna the strain relief member is spaced from the member mounting the transmission line connecting terminals.



The spacing (center-to-center) between many of the successive points in the region of the teeth perpendicular to the longitudinal conductors is less than the spacing (center-to-center) between the longitudinal conductors.



JFD CHART 2C

IS ELEMENT FOUND IN LPV-CL?

YES

YES

YES.

YES

YES

YES

YES.

NO

YES

MO

NO

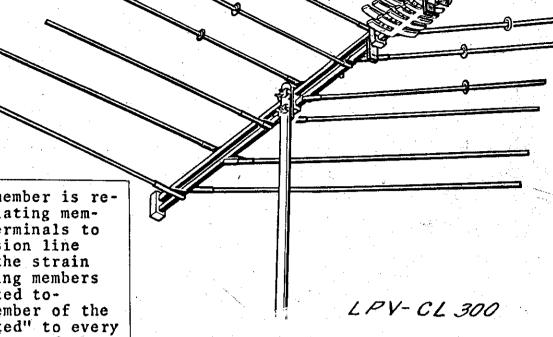
The strain relief member is remote from the insulating member mounting the terminals to which the transmission line connects. Hence, the strain relief and insulating members are no more connected together than each member of the antenna is "connected" to every other member by virtue of the fact that the antenna is a mechanical assembly of parts. Note that the Blonder et al strain relief 2' is integral with insulator 2 while in the JFD antenna the strain relief

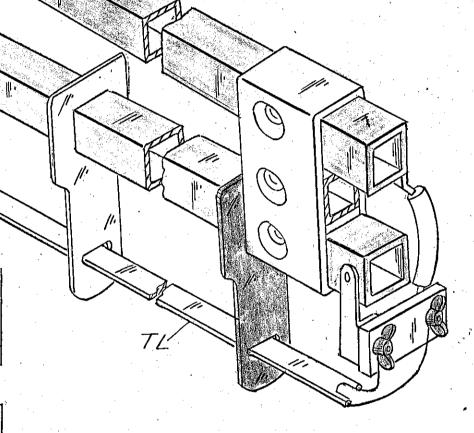
member is spaced from the mem-

ber mounting the transmission line connecting terminals.

There is no rigid insulating means other than claim element 5 in the region where the antenna mounts to the mast.

The vertical distance (centerto-center) between the longitudinal conductors is 2 3/4 inches while the spacing (center-to-center) between the successive points in the region of the sheet metal teeth is less than 1 3/4 inches





JFD CHART 2B





# COLOR RANGER® - 10



## BLONDER-TONGUE

TRUE LOG PERIODIC



VHF TV/FM ANTENNA-ADD U-RANGER FOR ALL CHANNEL RECEPTION



THE TOP OF YOUR QUALITY ANTENNA SYSTEM

DUAL BOOM FOR DOUBLE STRENGTH











BLONDER-TONGUE

TRUE LOG PERIODIC



COLOR RANGER°-10





DUAL BOOM FOR DOUBLE STRENGTH



THE TOP OF YOUR QUALITY ANTENNA SYSTEM





January 13, 1969

### VIA AIR MAIL

Mr. Robert H. Rines Rines and Rines No. Ten Post Office Square Boston, Massachusetts 02109

RE: UIF v. BT v. JFD

Dear Bob:

I enclose several copies of the brief. I had to make a few more deletions in order to get the length down to 50 pages. I have marked up copies of the galley and page proof if you want to check the deletions.

I also have a few additional copies of the brief if you would like some more.

Very truly yours,

Richard S. Phillips

RSP: iag

\* Enclosures

January 13, 1969

Mr. John F. Pearne McNenny, Farrington, Pearne & Gordon 920 Midland Building Cleveland, Ohio 44115

Dear John:

I enclose three copies of the brief for Blonder-Tongue in the appeal. I had to squeeze out a little bit more in order to get it down to 50 pages.

Very truly yours,

Richard S. Phillips

RSP: iag

\* Enclosures

cc: Mr. R. H. Rines

January 13, 1969

### VIA AIR MAIL

Mr. Isaac S. Blonder Blonder-Tongue Laboratories, Inc. 9 Alling Street Newark, New Jersey 07102

Dear Ike:

I understand Bob is off on a world tour. Accordingly, I am sending you directly a couple of copies of the brief on appeal.

Best wishes.

Very truly yours,

Richard S. Phillips

RSP: iag

\* Enclosures

cc: Mr. R. H. Rines

Ry Bres I. Lace of Due Proces 1. The foundation position 2 5 FD Partie 3 G-06, ---I A. The Foundation Shall Palar P. Athe foundate poules 12 IB The Mayor & Carel Pole ?

Atte For Sologie Co. 1 Horason & Parks De Ceya Congres 6 Part les C.C. The parties of the same of the Ra de palent 18 12-8 Minchen & Facilly 21 Trado descular ~72 False od -22 \$ 1/ V Blonder Likengeld CCl. 24 198 Con clares:

### VIA AIR MAIL

Mr. Robert H. Rines Rines and Rines No. Ten Post Office Square Boston, Massachusetts 02109

RE: UIF v. BT v. JFD

Dear Bob:

This just arrived. Since it is so short, I may add something.

Very truly yours,

Richard S. Phillips

RSP: iag

\* Enclosure (page proof of reply brief)
cc: Mr. J. F. Pearne (\*)

March 13, 1969

### VIA AIR MAIL

Mr. Robert H. Rines Rines and Rines No. Ten Post Office Square Boston, Massachusetts 02109

RE: UIF v. BT v. JFD

Dear Bob:

This is going over to the printer today. We should have a page proof sometime tomorrow.

Very truly yours,

Richard S. Phillips

RSP: iag

\* Enclosure

cc: Mr. J. F. Pearne (\*) Sorry we didn't get to use more of your material. We'll see what happens when we get the page proof.

R. S. P.

## REPLY BRIEF FOR DEFENDANT AND COUNTERCLAIMANT-APPELLANT

### I. THE ISSUE AS TO DUE PROCESS

### 1. The Foundation's Position

In its brief, the Foundation argues that Blonder-Tongue has conceded that the record

> "contains a sufficient recital of the facts to permit this court to come to a conclusion on the issues." (p. 3)

"A conclusion"?

No.

Only one conclusion, namely, that even on the basis of the present, incomplete record, as a matter of law, the District Court should be reversed.

But if this Court finds that the District Court's legal conclusions are not wrong, Blonder-Tongue maintains it is entitled to make a complete record with the aid of at least its patent expert, Dr. Chu, who had been preparing for the Foundation's patent suit and the Blonder-Tongue patent counterclaim III for over a year; and its customer witnesses in connection with the unfair competition and antitrust counterclaims I and II, none of which Blonder-Tongue was able to produce at the postponed time of trial. A list of the intended witnesses delivered to opposing counsel March 27, 1967, identifying Dr. Chu and two customers.

The Foundation says that there is "nothing before had been this Court to indicate" that if those witnesses were present, the trial court would have decided differently.

It appears elementary, however, that in a patent case, one function of the expert is to provide evidence regarding the prior art (of which there was considerable identified in the List of Exhibits delivered to opposing counsel March 27, 1967), and the issue of obviousness or

nonobviousness to one skilled in the art at the time of the invention -- the precise question relied upon by the District Court both for sustaining the Foundation's patents and for summarily discarding the Blonder-Tongue patent.

Blonder-Tongue, during the Foundation's case (which even Mr. Blonder could not be located due to a rush business trip to the West Coast and Canada), had to try to elicit what it could by cross-examination of the Foundation's witnesses, and was without a single intended witness of its own. In addition, Blonder-Tongue was erroneously and prejudicially restricted in that endeavor as well (main brief, p. 8).

It is significant that the Foundation does <u>not</u> dispute in the slightest Blonder-Tongue's assertion that the District Court heaped

"abuse. . .upon both Boston and local counsel"

and supplemented this

"initial outburst (App.75)...by similar episodes throughout the trial..." (pp. 6 and 7 of main brief).

### 2. The JFD Position

JFD, at pp. 5 and 6 of its brief, saysthat if Blonder-Tongue had no expert,

"only it is to blame"

and it could have used Mr. Blonder himself as the expert in a pinch.

No authority is cited for this novel proposition of -law that a partisan litigant (Mr. Blonder is Chairman of the Board of Blonder-Tongue), even if he had sufficient technical qualifications -- which JFD disputed at the trial (App. 507-8) -- is the equivalent of an impartial, world-renowned professorial expert. Mr. Blonder would have had to try to master

overnight the numerous prior art references and related material to whatever limited degree he could.

As for the two very material and specific instances of prejudicial deprival of proof of evidence set forth on (27,8)

pages 7 and 8 of Blonder-Tongue's (main brief, JFD tries to A show the propriety of such exclusion, apparently conceding its serious prejudicial effect upon the Blonder-Tongue proofs.

With regard to admissions in the JFD advertisements and publications which were improperly excluded (App. 534, 538, 540), JFD says that these were properly excluded (p. 8) since the an exhibit was "dated prior to the issuance of B-T's own patent".

But this evidence was offered solely for the <u>unfair</u> competition and <u>antitrust counterclaim</u> and <u>not</u> in connection with the Blonder-Tongue patent counterclaim; and the record shows that Blonder-Tongue was selling its antennas <u>long</u> before its patent issued and at the very period when these advertisements, with false claims, false patent markings and deprecations of competitors' antennas, including Blonder-Tongue, were issued, reproduced and circulated throughout the trade.

This certainly was an improper and highly prejudicial exclusion.

As for the examination of Dr. Mayes, JFD argues that of the examination by the District Court was also proper and that Dr. Mayes shouldn't be asked anything about his own patent because "the document speaks for itself". No complicated patent, of course, "speaks for itself" in patent litigation without technical explanation to the Court, as this Court has often reiterated. (Technograph Printed Circuits v. Methode Electronics, Inc., 356 F.2d 442, 448 (CA 7, 1966).

Similarly, JFD says it was proper for the District Court to exclude questions that would show the adverse or hostile character of the witness to enable cross-examination, because to show "Prof. Mayes' own financial interest was to impeach him" (JFD Brief, p. 9).

How else does one show the adverse nature of a witness called by the interrogating party?

Lastly, JFD excuses the exclusion of questioning as to "The JFD-Mayes relationship" since it was supposedly "irrelevant to the patent infringement issue". Since JFD actually had the equitable title in the patents, being the Foundation's exclusive licensee, it is hard to see what could be more relevant; particularly in establishing the adverse nature of the witness.

JFD, like the Foundation, does not dispute the abusive manner in which Blonder-Tongue's counsel was treated throughout the trial. The only comment is that, at times (p. 7), the Judge also "expressed annoyance at actions of counsel for both the Foundation and JFD".

In fact, JFD appears to concede that at least insofar as the Foundation's patent suit is concerned:

"Any possibly reversible errors. all related to the claim by the Foundation against BT for patent infringement, and none concerned the BT Counterclaim against JFD and the Foundation" (p. 10).

JFD thus argues for a severance.

But, as above shown, the same errors apply to the BT patent councerclaim (which also required expert testimony) and to the unfair competition and antitrust counterclaims (which required customer witnesses and the opportunity to put into evidence advertisements and other admissions of JFD, as above discussed).

Neither the Foundation nor JFD has offered any authority that excuses forcing a litigant, through no fault of its own, to go to trial without witnesses; and certainly not to undertake a complicated patent trial without its patent

expert, or an unfair competition and antitrust trial without its customer witnesses or the right to put in perfectly proper documentary evidence.

### II. THE FOUNDATION'S PATENTS

### A. Isbell 3,210,767

We agree with the Foundation that it is not the function of the Court of Appeals to overrule "findings of the lower court. . .supported by substantial evidence" (with the exception of those instances where such findings are grossly and shockingly against the weight of the evidence).

It is "the conclusions of law of the District Court" that we are asking this Court to overrule (main brief, p. 9).

Should this Court not agree that the conclusions of law, based on the District Court's findings from the incomplete record, are erroneous, particularly inlight of the undisputed or admitted facts, then we maintain the case should be remanded (p. 9) to enable Blonder-Tongue to have a full and fair trial.

Turning to item 1 (the effect of the publication of Quarterly Engineering Report No. 2), the Foundation agrees on page 7 that the law set forth on pages 11-13 of the BlonderTongue main brief, i.e., that a report is

"'received' by a library",

or is

"'filed' in a library",

or is

"made accessible to the public",

is determinative of publication under the established decisions.

The Foundation also agrees that librarian Miss

Johnson testified, as quoted on page 12 of the Blonder-Tongue

main brief, that more than a year before the Isbell patent

application filing date, Quarterly Engineering Report No. 2

had been "received" and was "available. . .either as a library reference or as an extra copy" to anyone who "requested" the same (D. Ex. 22, p. 201).

Contrary to the Foundation's statement at the top of page 7, Mr. Lawler did not contradict Miss Johnson at App. 465-466 or anywhere else, with regard to the facts as to what was done with this particular Quarterly Engineering Report No. 2 in this particular case.

In fact, Mr. Lawler conceded that Miss Johnson knew more about what was actually done with this report than he:

"Q. Who, Mr. Lawler, had more detailed information with regard to the availability of and dates of publication of the Quarterly Reports, Defandant's Exhibits 7 and 8, you or Miss Marjorie Johnson?

"A. She would probably have more detailed information on them, yes."

There is no fact dispute; only the issue of law.

Whether anyone did request a copy of the report before the Isbell application filing date does not affect its "publication". Rather,

"intent that the fruits of research be available to the public is determinative of publication under the statute" The Hamilton Laboratories, Inc. v. Massengill, 111 F.2d 584 (6 Cir. 1940).

There is no question but that this report was "printed", ...
"received", "filed" and "available to the public more than
a year before the filing of the Isbell patent application in
contravention of 35 USC 102b.

As to items 2 and 3 (obviousness-predictabilitythe <u>Winegard</u> decision), the Foundation makes four assertions but without giving any support therefor in the record.

Lest it be interpreted that Blonder-Tongue has conceded such items as the significance of Dr. DuHamel's alleged activities, the pertinence of the prior art references and the alleged unsolved needs, failures or others and so-called commercial success, it should be pointed out that Blonder-

Tongue has not had its day in court to present evidence as to these issues through its patent expert.

All that Blonder-Tongue has argued at pp. 13-15 of its main brief is a single issue of law on the matter of whether "predictability" (found by the District Court) is synonymous with the statutory test of "obviousness". If Blonder-Tongue and the Court of Appeals for the 8th Circuit in the Winegard case correctly understand the law, the District Court in this case has misapplied the same.



We also pointed out (p. 14) contemporaneous statements at the late date in log periodic antenna development that Isbell started to make his "thin linear elements" (p. 2 of Report No. 1, D. Ex. 7) — evidence in this suit, irrespective of the 8th Circuit Winegard case — that "multielement log periodic antennas" were by that time "found to be predictable".

But the Foundation says we lifted this "out of context", an erroneous assertion as this Court can readily see from inspection of the document.

More important, the Foundation implies that there is some magical difference between "sheet metal" antenna elements (as to which it at least admits there was "predictability" at the time Isbell started work on his patent in suit, as reflected by Report No. 1) and the "thin linear elements" used by Isbell.

But the Foundation's own witness, Mr. Harris, admitted that the sheet metal dipole antenna element and the thin linear dipole antenna element, both well known before

Isbell, had precisely the same kind of operation and performance

App. 157-161, 200-202, D. Ex. 1),

"Q. Would it be a fair statement that all of those dipoles operate to receive, for example, radio energy in substantially the same way, but they differ by their impedance characteristics?

"A. Yes, that is basically true." (App. 202)

Which brings us to the question of law.

Is it patentable to substitute one well known type of antenna element for another in accordance with precisely the same old log-periodic dimensioning arrangement and operation? Can as many patents be granted as there are well known similar elements to substitute?

We think the answer, as a matter of law, is quite definitely in the negative.

This certainly raises an entirely different factual situation than that which gave rise to the <u>Tomlinson</u> case cited on page 9 of the Foundation's brief, and falls, rather, within the well-established doctrine of the <u>Winegard</u> and similar cases (p. 14, main brief).

The Foundation's theory regarding "predictability" was repeated by the Court of Customs and Patent Appeals in In re Moreton, 288 F.2d 940, 943 (1961):

"What this amounts to is an argument that if one slavishly following the prior art, albeit with a little educated imagination, will sometimes succeed and sometimes fail, then he is always entitled to a patent in case of success. That is not the intention of 35 U.S.C. 103. Obviousness does not require absolute predictability. Where, as here, the knowledge of the art clearly suggests \* \* \*, the mere possibility of failure does not render their successful use 'unobvious'."

JFD, though the exclusive licensee, has declined comment on the Isbell patent.

### B. Mayes and Carrel Re.25,740

The Foundation does not (and can not) dispute that Mr. Turner gave Dr. Mayes not only the teaching of inclining the Isbell dipole antennas into V's, but taught Mayes the precise angle to use -- the very V-angle used by Blonder-

Tongue in its allegedly infringing Color Ranger antenna and called for in the claims of the Mayes et al patent in suit.

Instead, on pages 10 and 11, the Foundation sets forth a story (without any reference to testimony in the record) that this resulted in an "unsuccessful" device and "an abandoned experiment", and it remained for Mayes et al to take some magical "last step".

Assuming, arguendo, that this story had been proven in the record was not), the claims of the Mayes et al patent set forth no more than Isbell's antenna, with the precise V-angle suggested by Turner -- nothing more. The claims are either invalid as representing an inoperative device, or they were invented by Turner.

The District Court itself found that the V'ing is "the only structural difference between his (Mayes and Carrel) patent and the Isbell patent" (App. 830).

As for the fraud issue, it is significant that the Foundation has not denied the facts discussed in Blonder-Tongue's main brief (pp. 19-23) as to the conduct in the Patent Office.

It thus remains for this Court to decide the applicable law. Is it the law of the Wen Products case (which deals with the situation of normal patent prosecution and the lack of requirement of a patent applicant to volunteer all the prior art he knows about); or the law of the Flick-Reedy, Hazel-Atlas Glass and Precision Instrument cases (main brief, p. 21) dealing with situations where a deliberate act was made, as an affidavit voluntarily filed, to induce the Patent Office to withdraw its rejection and allow a patent. An affidavit under Rule 131 certainly requires complete candor with regard to earlier publications of the prior art known to applicant and his attorney.

A recently reported decision of the Sixth Circuit

Court of Appeals condemned the failure of an applicant to

make a full disclosure to the Patent Examiner:

"Pfizer and Cyanamid, like all other applicants, stood before the Patent Office in a confidential relationship and owed the obligation of frank and truthful disclosure." Charles Pfizer & Co. v. F.T.C., 401 F.2d 574, 579 (2 A 6 1968)

JFD has remained silent, other than to disclose all association with the charge of fraud in the Patent Office.

## III. NONINFRINGEMENT OF THE ISBELL AND MAYES ET AL PATENTS

The Foundation's argument on pages 12 and 13 seems to be that <u>any</u> separation of the antennas at all is "sub" stantially coplanar" within the meaning of the Isbell and Mayes et al patents.

The Foundation does not dispute the Blonder-Tongue showing, pages 23-25 of its main brief, that the Blonder-Tongue separation of the antenna planes is "deliberate" and is "about twenty times the substantially touching or coplanar (0.003 wavelength) relation of Isbell", as taught in the Isbell and Mayes et al patent specifications and as testified to by JFD witness Heslin.

Nor does the Foundation dispute that the Patent
Office granted the Blonder-Schenfeld patent for this
"radically different construction", among other features.

Clearly, if Isbell had been entitled to a claim covering any separation, none of its skilled attorneys, the applicant, or the Patent Office would have permitted or required a limitation in the claims to "substantially coplanar".

And the final proof of noninfringement was admitted by Dr. Mayes himself (quoted main brief, p. 25). If the Blonder-Tongue antenna booms were "moved together so that they are substantially in the same plane", the antennas would no longer operate properly. This was not in any way disputed by the Foundation -- and could not be.

It is elementary that a device that cannot work in accordance with a patent claim cannot possibly be an infringement thereof (see citations at p. 25 of main brief).

JFD appears to have shown agreement with Blonder-Tongue that the Blonder-Tongue antennas are decidedly not constructed to operate in substantially the same plane as

taught by Isbell and Mayes et al, but require a deliberate "vertical distance between booms" (p. 40).

## IV. THE UNFAIR COMPETITION AND ANTITRUST COUNTERCLAIMS I AND II

The Foundation considers that it had no part in any of the activities complained of, except the "purported fraud in the Patent Office and improper news releases" (p.14).

The fraud has been discussed above; and it is not disputed, as stated on p. 22 of Blonder-Tongue's main brief, that without the filing of the affidavit,

"the Examiner clearly would not have allowed the Mayes et al patent! (see rejection, D. Ex. 12, p. 30)"

The news releases will be discussed in treating with JFD's position, as will the involvement of the Foundation in other aspects of the counterclaims.

JFD does not take issue with the Blonder-Tongue showing, p. 29 and 30, that the law recognizes that a "pattern of such a series of acts can be unfair competition (and also antitrust violation), even if the acts individually by themselves were nonactionable."

Nor does JFD dispute that the District Court did not treat with this important doctrine of law.

Instead, JFD follows the tack of the District Court and argues merely, p.ll, that

"none of the <u>separate</u> and unrelated activities of JFD was wrongful". (emphasis added)

It is, of course, for this Court to decide whether these acts are "unrelated"; and to decide the correctness of Blonder-Tongue's contention that these were related and, as a pattern, were illegal.

That damage resulted to Blonder-Tongue as a result of these acts has been amply proven (see, for example, pages 36, bottom page 38, center page 40 of Blonder-Tongue's main

brief).

As for the individual or separate acts themselves, we shall now treat with JFD's arguments under two caveats:

First, it should be borne in mind that BlonderTongue did not have its full day in court, with the improper exclusion of critical evidence and proferred testimony relating thereto (bottom p. 7 and p. 8 of Blonder-Tongue many)
brief) and the inability to remarshall its customer witnesses in time for the reset trial. Thus, in its main brief, BlonderTongue has had to argue only on the basis of the District
Court's findings as supplemented by whatever undisputed additional facts are in this incomplete record.

Second, the JFD brief abounds with statements unsupported even by attempted reference to the record, and certainly unsupported by the record itself. These are too numerous to counter except for the most glaring matter. It is respectfully requested that before this Honorable Court accepts any such unsupported statements or interpretations of testimony or exhibits, not in the District Court's decision, they be checked in the record.

#### Tie-In Sales

JFD conceded that there was other undisputed evidence besides that which led the District Court to find that there was at least some "evidence. . .which tends to support the argument of "tie-in" sales.

Specifically, JFD concedes that in addition to Mr Finkel's testimony, there was hearsay testimony—(not excluded) in the deposition of General Manager Gilbert of coercion and tie-in activities (App. 675), and testimony (also not excluded)—in Marketing Director Helhoski's deposition of instances of "implied" coercion by JFD (App. 687).

There is no contrary evidence in the record.

As before pointed out, not only was Blonder-Tongue deprived by the District Court of a postponement to reassemble its customer witnesses, but it was JFD's own deliberate actions that resulted in inhibiting other modes of proof and interfering with the very processes of the court:

- 1. The District Court found that "some records dealing with customers were found to be missing" (App. 835) when one employee (Balash), who had been "assigned...to personally investigate" the threats of JFD to customers, to reply to this suit (App. 511-2; 694-5), was "subsequently hired by JFD" (App. 835).
- 2. JFD hired away just before the trial Blonder-Tongue's West Coast sales representative, Graham Sisson -the West Coast being one of the places where there had been specific distributor customer coercion (see literature sent by JFD to Sacramento Electronics, D.Ex. 43).

How can JFD now be heard to complain, p. 13, that "No BT salesman produced evidence as to the alleged customer coercion."?

Even without its full day in court, Blonder-Tongue succeeded at least in convincing the District Court that there was some evidence "which tends to support this argument" (App. 836).

We question the conclusion of law, therefore, that because this is what the District Court called "a normal business practice", it is proper to use a line of allegedly patented antennas as a club to force the purchase of unpatented related converter and booster equipment.

Admittedly the proofs aren't the strongest or most complete (thanks, in part, to the actions of JFD); but, as the District Court itself had to conclude, there was some evidence and nothing to rebut the same on the other side.

## The Raiding

While JFD says that the people hired away were <u>not</u>
"key" people, this does not make it so, particularly in the
face of the uncontradicted testimony (see summary main
brief, pages 33-35).

Is the test of "raiding" a numbers game as JFD and the District Court have asserted? We think not.

No matter how dissatisfied an employee may be with an employer, has an adverse litigant the right -- <u>during</u>

preparation for trial -- the hire away such employee who possesses confidential and intimate information vital to the proofs of the employer?

Certainly JFD knew that Schenfeld was the coinventor of the patent upon which JFD was sued in the counterclaim by Blonder-Tongue; and certainly JFD knew Mr. Balash's involvement and that of Mr. Sisson, as well!

We think the authorities support us that this conduct is maximum improper.

#### Mismarking and False Patent Legends and Claims

JFD concedes (p. 18-21), despite excuses, that it did mismark; but it seeks the shield of the District Court's protective "minimal" effect doctrine.

We have shown deliberate action as part of a conspiracy to restrain lawful competition; and we believe that the decisions in the Kobe, Perfection Mfg. Co., Angel Research, Inc., Channel Master and White Motor Co. cases clearly show the error of the District Court's conclusion (main brief, p. 37-39).

The Type of Circularizing of the Trade Re Litigation That Is Here Involved

Again JFD tries to consider the issue of improper venue and the like out of its true context and setting in the scheme of advertising and circularizing the trade to

dissuade doing business with Blonder-Tongue.

Such dissection begs the point, we believe.

JFD states (JFD brief, p. 27) fact situations that it considers are controlled by the Panay, Maytag, Gerosa and Robbins cases. We submit that the uncontradicted record establishes those precise kinds of facts (main brief, p. 39-41).

### The False Advertising

JFD says it was only "puffing" (p. 25).

It also criticizes the evidence that Blonder-Tongue was able to muster as to the wildly false performance claims in JFD advertising. But corinventor Schenfeld, who had tested the JFD antennas for testifying in this suit, was hired away by JFD just before the trial, App. 504-5.

JFD has failed to produce (because it could not) one whit of evidence that any of its antennas have anything even resembling these wild "35 db" performance claims (p. 43-4, main brief) -- claims deliberately made under color of the name and prestige of the University of Illinois!\*

JFD, indeed, tries to excuse this by its gratituous hope that it

"is unlikely. . . that many customers came across or were influenced by these passages".

And it tries to avoid the effect of the Foundation's belated criticism of JFD's false advertising (p. 43, 44, main brief) by asserting,

> "statements it makes are not binding upon JFD" (JFD brief, p. 29).

The damage that was caused Blonder-Tongue by this false advertising, coupled with raiding, patent mismarking,

<sup>\*</sup> Lately concocted arguments -- not supported by any testimony or proofs, of alleged exaggerated claims of Blonder-Tongue (p. 28 of JFD brief) -- do not even relate to or bear resemblance to the kind of deliberate false performance numbers spread through JFD's Foundation-approved advertisements to the trade.

coercion and trying of litigation in the papers and press releases, was clearly shown (e.g., page 36, 38, 40, 44, main brief).

## Summary as to Unfair Competition and Antitrust Counts

We do not understand how this Court can accept JFD's explanation at p. 29, that if the complained of

"acts were improper, none of them was intentionally so."

Tongue's antenna sales program was done in every available medium. The assertion that no damage was shown is equally not understandable. Not only is there a public interest in unclean hands, misuse and per se antitrust violations (involved in the fraud, mismarking and extension of patents to unpatented items), but the clear testimony summarized in our main brief regarding damage.

### V. THE BLONDER-SCHENFELD PATENT COUNTERCLAIM

JFD, p. 30, concedes that the District Court

"might have made additional findings
of fact"

as required by the Supreme Court in the Graham case and this Court in the U. S. Gypsum Co. case (p. 45, main brief).

JFD tries to modify and supply the deficiencies in the District Court's decision as to prior-art references (p. 34-37), file wrapper estoppel (p. 37-39), lack of invention (p. 39-40), inoperativeness (p. 40), and indefiniteness (p. 41-2). It also purports to deny infringement (p. 44-49).

Clearly, the attempt by JFD <u>in its brief</u> to interpret the pertinence of complicated technical publications and patents and to push off on this Court the job of

"interpretation of documents, if this Court wants findings",

is contrary to the policy that technical explanation required in complex patent cases must be done in the District Court (supra). This, JFD failed to do at the trial.

But even if we were arguendo to accept what JFD says the prior art shows (which it does not), it is clear that JFD concedes that no reference teaches the claimed invention. It is allegedly only the question of "obviousness" in combining the elements said to be individually associated with antennas of a Technical Report No. 52, Mayes or Hesling with rigid insulators of Gross, dipole-half spacing of Valach, impedance adjustments of Kane and Wickersham, standoff mountings of Callaghan, parallel transmission line mountings of Winegard, and strain reliefs of LineLok or Zip, in order to produce the combination of Blonder-Schenfeld claim 5.

We submit, as a matter of law, this necessary use of many references to anticipate the cooperating elements of an antenna (not an aggregation as in the Lincoln Engineering Co. case), on its face shows unobviousness as a matter of law, Minneapolis-Honeywell Regulator Company v. Midwestern Instruments Inc., 298 F.2d 36, 38 (CA 7, 1962) (main brief, p. 47).

Similarly, as a matter of law, we are relying on claim 5 as it issued in the patent, and not any broader or narrower claims discussed on p. 37-40 of the JFD brief so that there is no possible legal estoppel.

Lastly, neither the Patent Office, Mr. Blonder, Dr. Mayes, nor the District Court had difficulty in finding a meaning for claim 5, supported by the disclosure of the patent. In fact, Mr. Blonder applied the claim to the Blonder-Tongue antenna (Addendum, main brief).

This Court can readily follow the identification of the cooperative elements of the noval combination of claim 5 by referring to the Addendum.

As a matter of law, we feel the presumption of validity has not been rebutted. The patents cited by the during prosecution of the application Examiner/(all relied on by the District Court), are of the same nature as the other citations (App. 838). No new type of art not considered by the Patent Office is involved.

We-feel, also, that where it is necessary to rely on many references (one report, 2 antennas, 12 patents) to build up an alleged anticipation -- as both-the District Court and JFD have tried to do -- this is evidence of invention.

This leaves the issue of infringement. While denying the <u>legal conclusion</u> of infringement, JFD has failed to point out a single element that it does not have which is specified in the <u>actual language</u> of claim 5. JFD's interpretation requires non-existent limitations in the claim, such as "integral" strain reliefs and reliefs that cannot be "flexible" -- concepts having nothing to do with the  $\omega \neq 0$  clear language of the claim or the invention.

JFD has not demonstrated any error in Mr. Blonder's application of the claim to the JFD structure (App. 500-2). (Addendum, col. 3); nor has JFD denied that its antenna operates in the manner of the log periodic antenna of the Blonder-Schenfeld patent.

Thus, while disputing the conclusion of <a href="mailto:law">law</a> as to infringement, JFD does not actually dispute the <a href="facts">facts</a>.

We believe the conclusion of law as to infringement inexorably follows.

The Foundation has engaged in the advertising program of JFD with responsibility in its license to approve

the ads (App. 745), has assisted in the advertising for sale of the JFD antennas that infringe the Blonder-Schenfeld patent, and has contributed its name in the ads to effect persuasion of such sales. Inducing infringement by selling and offering for sale is, of course, an act of infringement by the Foundation.

#### CONCLUSION

We submit that the Isbell and Mayes et al patents are invalid, not infringed and unenforceable for unclean hands and misuse, as a matter of law, even on the incomplete record of this case.

We further submit that both the over-all pattern or scheme of innumerable acts (found by the District Court and admitted in uncontraverted evidence) and the several acts themselves, directed toward dissuading competition with Blonder-Tongue, constitute unfair competition and violation of the antitrust laws.

Lastly, we submit that, as a matter of law, the legal conclusion of validity and infringement of the Blonder-Schenfeld patent should be drawn, even if JFD's arguments be considered, arguendo, as supplementary to the District Court's erroneous legal conclusion.

Should, however, this Court of Appeals disagree with Blonder-Tongue as to application of the law in both or either of the Foundation suit and the Blonder-Tongue counter-claims, then justice requires due process for Blonder-Tongue by way of a new and proper trial that it was deprived of inthis case.

In the

# United States Court of Appeals

Far the Seventh Circuit

No. 17153

UNIVERSITY OF ILLINOIS FOUNDATION,

Plaintiff and Counterclaim Defendant,

BLONDER-TONGUE LABORATORIES, INC.,

Defendant and Counterclaimant, Appellant,

JFD ELECTRONICS CORPORATION,

Counterclaim Defendant,

Appeal from the United States District Court for the Northern District of Illinois, Eastern Division.

Honorable Julius J. Hoffman, Judge Presiding.

### REPLY BRIEF FOR DEFENDANT AND COUNTERCLAIMANT-APPELLANT.

#### I. THE ISSUE AS TO DUE PROCESS.

1 The Foundation's Position.

In its brief, the Foundation argues that Blonder-Tongue has conceded that the record

"contains a sufficient recital of the facts to permit this court to come to a conclusion on the issues. (p. 3)

"A conclusion"?

No.

Only one conclusion, namely, that even on the basis of an incomplete record, as a matter of law, the District Court should be reversed.

and supplemented this

"initial outburst (App. 75) . . . by similar episodes throughout the trial . . ." (pp. 6 and 7 of main brief).

## 2) The JFD Position.

JFD, at pp. 5 and 6 of its brief, says that if Blonder-Tongue had no expert,

"only it is to blame"

and it could have used Mr. Blonder himself as the expert in a pinch.

No authority is cited for this novel proposition that a partisan litigant (Mr. Blonder is Chairman of the Board of Blonder-Tongue), even if he had sufficient technical qualifications—which JFD disputed at the trial (App. 507-8)—is the equivalent of an impartial, world-renowned professorial expert. Mr. Blonder would have had to try to master overnight the numerous prior art references and related material to whatever limited degree he could.

As for the two very material and specific instances of prejudicial deprival of proof (main brief, pp. 7, 8), JFD tries to show the propriety of such exclusion, apparently conceding its serious prejudicial effect upon the Blonder-Tongue proofs. With regard to admissions in the JFD advertisements and publications which were improperly excluded (App. 534, 538, 540), JFD says that these were properly excluded (p. 8) since the exhibit was "dated prior to the issuance of B-T's own patent".

But this evidence was offered solely for the unfair competition and antitrust counterclaim and not in connection with the Blonder-Tongue patent counterclaim; and the record shows that Blonder-Tongue was selling its antennas long before its patent issued and at the very period when these advertisements, with false claims, false patent markings and deprecations of competitors' antennas, including claim by the Foundation against BT for patent infringement, and none concerned the BT Counterclaim against JFD and the Foundation" (p. 10).

JFD thus argues for a severance.

But, as above shown, the same errors apply to the BT patent counterclaim (which also required expert testimony) and to the unfair competition and antitrust counterclaims (which required customer witnesses and the opportunity to put into evidence advertisements and other admissions of JFD, as above discussed).

Neither the Foundation nor JFD has offered any authority that excuses forcing a litigant, through no fault of its own, to go to trial without witnesses; and certainly not to undertake a complicated patent trial without its patent expert, or an unfair competition and antitrust trial without its customer witnesses or the right to put in perfectly proper documentary evidence.

#### II. THE FOUNDATION'S PATENTS.

### A Isbell 3,210,767.

We agree with the Foundation that it is not the function of the Court of Appeals to overrule "findings of the lower court . . . supported by substantial evidence" (with the exception of those instances where such findings are grossly and shockingly against the weight of the evidence).

It is "the conclusions of law of the District Court" that we are asking this Court to overrule (main brief, p. 9).

Should this Court not agree that the conclusions of law, based on the District Court's findings from the incomplete record, are erroneous, particularly in light of the undisputed or admitted facts, then we maintain the case should be remanded (p. 9) to enable Blonder-Tongue to have a full and fair trial.

In the same sentence, the District Court concluded that "the Isbell patent was not obvious after its [the article's] publication." No clearer case of an error of law by relying upon hearsay evidence in deciding the ultimate question of obviousness can be imagined.

JFD, though the exclusive licensee, has declined comment on the Isbell patent.

## B. Mayes and Carrel Re. 25,740.

The Foundation does not (and can not) dispute that Mr. Turner gave Dr. Mayes not only the teaching of inclining the Isbell dipole antennas into V's, but taught Mayes the precise angle to use—the very V-angle used by Blonder-Tongue in its allegedly infringing Color Ranger antenna and called for in the claims of the Mayes et al. patent in suit.

Instead, on pages 10 and 11, the Foundation sets forth a story (without any reference to testimony in the record) that this resulted in an "unsuccessful" device and "an abandoned experiment", and it remained for Mayes et al. to take some magical "last step".

Assuming, arguendo, that this story had been proven, the claims of the Mayes et al. patent set forth no more than Isbell's antenna, with the precise V-angle suggested by Turner—nothing more. The claims are either invalid as representing an inoperative device, or they were invented by Turner.

'The District Court itself found that the V'ing is "the only structural difference between his (Mayes and Carrel) patent and the Isbell patent" (App. 830).

As for the fraud issue, it is significant that the Founda-

66-317 Dipo

# TABLE OF CONTENTS J- Cars

	Page
I. THE ISSUE AS TO DUE PROCESS	11
1 The Foundation's Position	3.1
2. The JFD Position	3
II. THE FOUNDATION'S PATENTS	5
(A.) Isbell 3,210,767	5
B. Mayes and Carrel Re.25,740	10
III. NONINFRINGEMENT OF THE ISBELL AND MAYES ET AL PATENTS	11
IV. THE UNFAIR COMPETITION AND ANTITRUST COUNTERCLAIMS I AND II	12
Tie-In Sales	14
The Raiding	15
Mismarking and False Patent Legends and Claims	16
The Circularizing of the Trade	16
The False Advertising	16
Summary as to Unfair Competition and Antitrust Counts	17
V. THE BLONDER-SCHENFELD PATENT COUNTERCLAIM	18
CONCLUSION	20
ADDENDUM	23

Table of Cases and Other Authorities, J. C. + xx

하는 사용하다는 전에 하는 사람들은 사람들이 사용하는 사용을 보고 있는 것은 모양하다고 있는 것이다. 2011년 - 사용장에 발표하는 것은 사용장에 대한 사용자를 보고 있는 것은 사용자를 받는 것이다.	Page
Angel Research, Inc. v. Photo-Engravers Research, Inc., 223 F. Supp. 673 (D.C.N.D. III., 1962)	16
Channel Master Corp. v. JFD Electronics Corp., 260 F.Supp. 568 (D.C., S.D. N.Y., 1966)	16
Charles Pfizer & Co. v. F.T.C., 401 F.2d 574, 579 (CA 6, 1968)	11 /
Flick-Reedy v. Hydro-Line Mfg. Co., 241 F.Supp. 127,141 (D.C.N.D. Ill., 1964)	of the state of th
Gerosa v. Apco Mfg. Co., 299 F. 19 (1 Cir., 1968)	16
Graham v. John Deere Co., 383 U.S. 1, 17	18
Hazel-Atlas Glass Company v. Hartford-Empire Company, 322 U.S. 238, 246-7 (1944)	11
Kobe, Inc. v. Dempsey Pump Co., 198 F.2d 416 (10 Cir., 1952)	16
Lincoln Engineering Co. of Illinois v. Stewart Warner Corp., 303 U.S. 545 (1938)	19
Maytag Co. v. Meadows Mfg. Co., 35 F.2d 403 (7 Cir., 1929)	16
Minneapolis-Honeywell Regulator Company v. Midwestern Instruments, Inc., 298 F.2d 36, 38	
(C.A. 7, 1962)	19
<u>In re Moreton</u> , 288 F.2d 940, 943 (1961)	9
Panay Horizontal Show Jar Co. v.	16
Perfection Mfg. Co. v. B. Coleman Silver's Co., 270 r, 576 (7 Cir., 1921)	
Precision Instrument Manufacturing Co. v.  Automatic Maintenance Machinery Co.,	the Control of Nation
324 U.S. 806, 818 (1945)	11

Soul

( Low)

Robb	<u>ins</u> v. <u>Petersi</u> m	e, 51 F.2d 174	(10 Cir., :	1931)	16
Meth	nograph Printed ode Electronics F.2d 442, 448 (	, Inc.,			4
	ication of Toml				9
Nati	ed States Gypsu onal Gypsum Com ir., 1967) cert	pany, 387 F.2d			18
Univ Wine	rersity of Illir	nois Foundation 271 F.Supp. 412	. <b>v.</b> , 35 usc 10	3	7, 8,
	Products, Inc. F.2d 764 (7th C				11
372	e Motor Co. v. U.S. 253, 259-2	60 (1963)			
Date	nt Office Rule		to the transfer of the contract of the contrac		

I P. P.

66-317—PHILLIPS—Finstrom 3-13

---Cover

In the

## United States Court of Appeals

For the Seventh Circuits

No. 17153

#### UNIVERSITY OF ILLINOIS FOUNDATION,

Plaintiff and Counterclaim Defendant, Appellee,

vs

## BLONDER-TONGUE LABORATORIES, INC.,

Defendant and Counterclaimant, Appellant,

vs.

#### JFD ELECTRONICS CORPORATION.

Counterclaim Defendant, Appellee. Appeal from the United States District Court for the Northern District of Illinois, Eastern Division.

Honorable

Julius J. Hoffman,

Judge Presiding.

## REPLY BRIEF FOR DEFENDANT AND COUNTERCLAIMANT-APPELLANT.

ROBERT H. RINES, No. Ten Post Office Square, Boston, Massachusetts 02109,

#### A Day

RICHARD S. PHILLIPS,
WILLIAM R. McNair,
20 North Wacker Drive,
Chicago, Illinois 60606,
Attorneys for Appellant.

Of Counsel:

RINES AND RINES,
No. Ten Post Office Square,
Boston, Massachusetts 02109,
Hofgren, Wegner, Allen, Stellman
And McCord,
20 North Wacker Drive,
Chicago, Illinois 60606.

\*

FII F

COMP.

NIGHT AND DAY

Since 1894

THE GUNTHORP-WARREN PRINTING COMPANY, CHICAG

In the

## United States Court of Appeals

For the Seventh Circuit

No. 17153

#### UNIVERSITY OF ILLINOIS FOUNDATION.

Plaintiff and Counterclaim Defendant, Appellee,

#### BLONDER-TONGUE LABORATORIES, INC.,

Defendant and Counterclaimant, Appellant,

#### JFD ELECTRONICS CORPORATION,

Counterclaim Defendant, Appellee. Appeal from the United States District Court for the Northern District of Illinois, Eastern Division.

> Honorable Julius J. Hoffman. Judge Presiding.

### REPLY BRIEF FOR DEFENDANT AND COUNTERCLAIMANT-APPELLANT.

### I. THE ISSUE AS TO DUE PROCESS.

#### 1. The Foundation's Position.

In its brief, the Foundation argues that Blonder-Tongue has conceded that the record

"contains a sufficient recital of the facts to permit this court to come to a conclusion on the issues." (p. 3)

A conclusion"?

No.

Only one conclusion, namely, that even on the basis of an incomplete record, as a matter of law, the District Court should be reversed.

But if this Court finds that the District Court's legal conclusions are not wrong, Blonder Tongue maintains it is entitled to make a complete record with the aid of at least its patent expert, Dr. Chu, who had been preparing for the Foundation's patent suit and the Blonder Tongue patent counterclaim III for over a year; and its customer witnesses in connection with the unfair competition and antitrust counterclaims I and II, none of which Blonder Tongue was able to produce at the postponed time of trial. A list of the intended witnesses delivered to opposing counsel March 27, 1967, identifying Dr. Chu and two customers.

The Foundation says that there is "nothing before this Court to indicate" that if those witnesses had been present, the trial court would have decided differently. It is elementary, however, that in a patent case, one function of the expert is to provide evidence regarding the prior art (of which there was considerable identified in the List of Exhibits delivered to opposing counsel March 27, 1967), and the issue of obviousness or nonobviousness of the invention—the precise question relied upon by the District Court both for sustaining the Foundation's patents and for summarily discarding the Blonder-Tongue patent.

Blonder-Tongue, during the Foundation's case (which was commenced when even Mr. Blonder could not be located due to a rush business trip to the West Coast and Canada), had to try to elicit what it could by cross-examination of the Foundation's witnesses, and was without a single intended witness of its own. In addition, Blonder-Tongue was erroneously and prejudicially restricted in that endeavor as well (main brief, p. 8).

It is significant that the Foundation does not dispute in the slightest Blonder-Tongue's assertion that the District Court heaped

"abuse . . . upon both Boston and local counsel"

Suhom

and supplemented this

"initial outburst (App. 75) . . . by similar episodes throughout the trial . . ." (pp. 6 and 7 of main brief).

#### 2. The JFD Position.

JFD, at pp. 5 and 6 of its brief, says that if Blonder-Tongue had no expert,

"only it is to blame"

and it could have used Mr. Blonder himself as the expert in a pinch.

No authority is cited for this novel proposition that a partisan litigant (Mr. Blonder is Chairman of the Board of Blonder-Tongue), even if he had sufficient technical qualifications—which JFD disputed at the trial (App. 507-8)—is the equivalent of an impartial, world-renowned professorial expert. Mr. Blonder would have had to try to master overnight the numerous prior art references and related material to whatever limited degree he could.

As for the two very material and specific instances of prejudicial deprival of proof (main brief, pp. 7, 8), JFD tries to show the propriety of such exclusion, apparently conceding its serious prejudicial effect upon the Blonder-Tongue proofs. With regard to admissions in the JFD advertisements and publications which were improperly excluded (App. 534, 538, 540), JFD says that these were properly excluded (p. 8) since the exhibit was "dated prior to the issuance of B-T's own patent".

But this evidence was offered solely for the unfair competition and antitrust counterclaim and not in connection with the Blonder-Tongue patent counterclaim; and the record shows that Blonder-Tongue was selling its antennas long before its patent issued and at the very period when these advertisements, with false claims, false patent markings and deprecations of competitors' antennas, including Blonder-Tongue, were issued, reproduced and circulated throughout the trade.

This certainly was an improper and highly prejudicial exclusion.

JFD argues that the restriction of the examination of Dr. Mayes was proper and that Dr. Mayes shouldn't be asked anything about his own patent because "the document speaks for itself". No complicated patent, of course, "speaks for itself" in patent litigation without technical explanation to the Court, as this Court has often reiterated. (Technograph Printed Circuits v. Methode Electronics, Inc., 356 F. 2d 442, 448 (C. A. 7, 1966.)

Similarly, JFD says it was proper for the District Court to exclude questions that would show the adverse or hostile character of the witness to enable cross-examination, because to show "Prof. Mayes" own financial interest was to impeach him" (JFD Brief, p. 9).

How else does one show the adverse nature of a witness called by the interrogating party?

Dastly, JFD excuses the exclusion of questioning as to "The JFD Mayes relationship" since it was supposedly "irrelevant to the patent infringement issue". Since JFD actually had the equitable title in the patents, being the Foundation's exclusive licensee, it is hard to see what could be more relevant; particularly in establishing the adverse nature of the witness.

JFD, like the Foundation, does not dispute the abusive manner in which Blonder-Tongue's counsel was treated throughout the trial. The only comment is that, at times (p. 7), the Judge also "expressed annoyance at actions of counsel for both the Foundation and JFD".

In fact, JFD appears to concede that at least insofar as the Foundation's patent suit is concerned:

"Any possibly reversible errors . . . all related to the

- to establish

X

claim by the Foundation against BT for patent infringement, and none concerned the BT Counterclaim against JFD and the Foundation" (p. 10):

JFD thus argues for a severance.

But, as above shown, the same errors apply to the BT patent counterclaim (which also required expert testimony) and to the unfair competition and antitrust counterclaims (which required customer witnesses and the opportunity to put into evidence advertisements and other admissions of JFD, as above discussed).

Neither the Foundation nor JFD has offered any authority that excuses forcing a litigant, through no fault of its own, to go to trial without witnesses; and certainly not to undertake a complicated patent trial without its patent expert, or an unfair competition and antitrust trial without its customer witnesses or the right to put in perfectly proper documentary evidence.

## II. THE FOUNDATION'S PATENTS.

## A. Isbell 3,210,767.

We agree with the Foundation that it is not the function of the Court of Appeals to overrule "findings of the lower court . . . supported by substantial evidence" (with the exception of those instances where such findings are grossly and shockingly against the weight of the evidence).

It is "the conclusions of law of the District Court" that we are asking this Court to overrule (main brief, p. 9).

Should this Court not agree that the conclusions of law, based on the District Court's findings from the incomplete record, are erroneous, particularly in light of the undisputed or admitted facts, then we maintain the case should be remanded (p. 9) to enable Blonder-Tongue to have a full and fair trial.

Turning to item 1 (the effect of the publication of Quarteterly Engineering Report No. 2), the Foundation agrees on page 7 that the law set forth on pages 11-13 of the Blonder-Tongue main brief, i.e., that when a report is

"'received' by a library",

or is

"filed' in a library"

or is

"made accessible to the public",

is determinative of publication.

The Foundation also agrees that librarian Miss Johnson testified (p. 12, main brief) that more than a year before the Isbell patent application filing date, Quarterly Engineering Report No. 2 had been "received" and was "available...either as a library reference or as an extra copy" to anyone who "requested" the same (D. Ex. 22 p. 201).

Contrary to the Foundation's statement at the top of page 7, Mr. Lawler did not contradict Miss Johnson at App. 465-466 or anywhere else, with regard to the facts as to what was done with Quarterly Engineering Report No. 2 in this particular case.

In fact, Mr. Lawler conceded that Miss Johnson knew more about what was actually done with this report than he:

"Q. Who, Mr. Lawler, had more detailed information with regard to the availability of and dates of publication of the Quarterly Reports, Defendant's Exhibits 7 and 8, you or Miss Marjorie Johnson?

"A. She would probably have more detailed information on them, yes."

There is no fact dispute; only the issue of law.

Whether anyone did request a copy of the report before the Isbell application filing date does not affect its "publication". Rather,

"intent that the fruits of research be available to the

Insert

Insert - page 6 - paragraph following line 16:

The stipulated testimony of Miss Johnson regarding the availability of publications in general and of Quarterly Report No. 2, in particular, from the local library of the Engineering Research Laboratory, Department of Electrical Engineering, is reproduced in the Addendum at the end of this brief.

Insert - page 7 - paragraph following line 7:

The decision of the District Court that the availability of Quarterly Report No. 2 was not sufficiently public to constitute a publication admits that if the document had been available in "even a very small or a highly specialized library" (App. 829), it would have been published. This assumption that the facility in the Electrical Engineering Research Laboratory was not a library ignores the contemporary designation of "Local Library" by the University itself. See the distribution list (D. Ex. H-4) for copies of reports under Air Force contract 6079 (the very contract under which Quarterly Report No. 2 was prepared) part of the stipulated testimony of Miss Johnson, D.Ex. 22 reproduced a in the Addendum hereto.

public is determinative of publication under the statute'. The Hamilton Laboratories, Inc. v. Massengill, 111 F. 2d 584 (6 Cir. 1940).

There is no question but that this report was "printed", "received", "filed" and "available [to the public]" more than a year before the filing of the Isbell patent application in contravention of 35 USC 102b.

As to items 2 and 3 (obviousness-predictability-the *Winegard* decision), the Foundation makes four assertions but without giving any support therefor in the record.

Lest it be interpreted that Blonder-Tongue has conceded such items as the significance of Dr. DuHamel's alleged activities, the pertinence of the prior art references, the alleged unsolved need, failures of others and so-called commercial success, it should be pointed out that Blonder-Tongue has not had its day in court to present evidence as to these issues through its patent expert.

All that Blonder-Tongue has argued at pp. 13-15 of its main brief is a single issue of law on the matter of whether "predictability" is synonymous with the statutory test of "obviousness". If Blonder-Tongue and the Court of Appeals for the 8th Circuit in the Winegard case correctly understand the law, the District Court in this case has misapplied the same.

We also pointed out (p. 14) contemporaneous statements at the late date in log periodic antenna development that Isbell started to make his "thin linear elements" (p. 2 of Report No. 1, D. Ex. 7) that "multielement log periodic antennas" were by that time "found to be predictable".

But the Foundation says we lifted this "out of context", an erroneous assertion as this Court can readily see from inspection of the document.

More important, the Foundation implies that there is some magical difference between "sheet metal" antenna

Insert-

elements (as to which it at least) admits there was "predictability" at the time Isbell started work) and the "thin linear elements" used by Isbell.

But the Foundation's own witness, Mr. Harris, admitted that the sheet metal dipole antenna element and the thin linear dipole antenna element, both well known before Isbell, had precisely the same kind of operation and performance (App. 157-161, 200-202, D. Ex. 1):

"Q. Would it be a fair statement that all of those dipoles operate to receive, for example, radio energy in substantially the same way, but they differ by their impedance characteristics?

"A. Yes, that is basically true." (App. 202)

Which brings us to the question of law.

Is it patentable to substitute one well known type of antenna element for another in accordance with precisely the same old log-periodic dimensioning arrangement and operation? Can as many patents be granted as there are well known similar elements to substitute?

We think the answer, as a matter of law, is quite definitely in the negative.

This certainly raises an entirely different factual situation than that which gave rise to the *Tomlinson* case cited on page 9 of the Foundation's brief, and falls, rather, within the well-established doctrine of the *Winegard* and similar cases (p. 14, main brief).

The Foundation's theory regarding "predictability" was rejected by the Court of Customs and Patent Appeals in In re Moreton, 288 F. 2d 940, 943 (1961):

"What this amounts to is an argument that if one slavishly following the prior art, albeit with a little educated imagination, will sometimes succeed and sometimes fail, then he is always entitled to a patent in case of success. That is not the intention of 35 U.S.C. 103. Obviousness does not require absolute

Insert, page 9, glar line 4.

Further contributing to the District Court's misunderstanding of the matter of unpredictability is its reliance upon hearsay as proof of the unpredictability. Referring to the DuHamel and Ore article, the District Court stated:

"but the paper, by its own statement, proves that 'no theory has been established which even predicts the types of structures which will give frequency independent operation.'" (Emphasis added)

The mere fact of publication does not prove the truth of The meller anything which it stated. It is pure hearsay, and the language used by the District Court demonstrates that it accepted such hearsay as establishing its next conclusion:

"It cannot be said that this article taught a method of designing log-periodic antennas which would predictably operate with frequency independence. . . "

le's]

In the same sentence, the District Court concluded that "the Isbell patent was not obvious after its [the article's] publication." No clearer case of an error of law by relying upon hearsay evidence in deciding the ultimate question of obviousness can be imagined.

predictability. Where, as here, the knowledge of the art clearly suggests \* \* \*, the mere possibility of failure does not render their successful use 'unobvious'."

Insert

JFD, though the exclusive licensee, has declined comment on the Isbell patent.

### B. Mayes and Carrel Re. 25,740.

The Foundation does not (and can not) dispute that Mr. Turner gave Dr. Mayes not only the teaching of inclining the Isbell dipole antennas into V's, but taught Mayes the precise angle to use—the very V-angle used by Blonder-Tongue in its allegedly infringing Color Ranger antenna and called for in the claims of the Mayes et al. patent in suit.

Instead, on pages 10 and 11, the Foundation sets forth a story (without any reference to testimony in the record) that this resulted in an "unsuccessful" device and "an abandoned experiment", and it remained for Mayes et al. to take some magical "last step".

Assuming, arguendo, that this story had been proven, the claims of the Mayes et al. patent set forth no more than Isbell's antenna, with the precise V-angle suggested by Turner—nothing more. The claims are either invalid as representing an inoperative device, or they were invented by Turner.

The District Court itself found that the Ving is "the only structural difference between his (Mayes and Carrel) patent and the Isbell patent" (App. 830).

As for the fraud issue, it is significant that the Foundation has not denied the facts discussed in Blonder-Tongue's main brief (pp. 19-23) as to the conduct in the Patent Office.

It thus remains for this Court to decide the applicable

law. Is it the law of the Wen Products case (which deals with the situation of normal patent prosecution and the lack of requirement of a patent applicant to volunteer all the prior art he knows about); or the law of the Flick-Reedy, Hazel-Atlas Glass and Precision Instrument cases (main brief, p. 21) dealing with situations where a deliberate act was made, as an affidavit voluntarily filed, to

induce the Patent Office to withdraw its rejection and allow a patent. An affidavit under Rule 131 certainly requires complete candor with regard to earlier publications of the prior art known to applicant and his attorney.

A recently reported decision condemned the failure of an applicant to make a full disclosure to the Patent Examiner:

"Pfizer and Cyanamid, like all other applicants, stood before the Patent Office in a confidential relationship and owed the obligation of frank and truthful disclosure." Charles Pfizer & Co. v. F. T. C., 401 F. 2d 574, 579 (CA 6, 1968).

JFD has remained silent, other than to disclaim all association with the charge of fraud in the Patent Office.

## III. NONINFRINGEMENT OF THE ISBELL AND MAYES ET AL PATENTS.

The Foundation's argument on pages 12 and 13 seems to be that *any* separation of the antennas at all is "substantially coplanar" within the meaning of the Isbell and Mayes et al. patents.

The Foundation does not dispute the Blonder-Tongue showing, pages 23-25 of its main brief, that the Blonder-Tongue separation of the antenna planes is "deliberate" and is "about twenty times the substantially touching or coplanar (0.003 wavelength) relation of Isbell", as taught in the Isbell and Mayes et al. patent specifications and as testified to by JFD witness Heslin.

dipole

Nor does the Foundation dispute that the Patent Office granted the Blonder-Schenfeld patent for this "radically different construction", among other features.

Clearly, if Isbell had been entitled to a claim covering any separation, none of its skilled attorneys, the applicant, or the Patent Office would have permitted or required a limitation in the claims to "substantially coplanar".

And the final proof of noninfringement was admitted by Dr. Mayes himself (quoted main brief, p. 25). If the Blonder-Tongue antenna booms were "moved together so that they are substantially in the same plane", the antennas would no longer operate properly. This was not in any way disputed by the Foundation—and could not be.

It is elementary that a device that cannot work in accordance with a patent claim cannot possibly be an infringement thereof (see citations at p. 25 of main brief).

JFD appears to have shown agreement with Blonder-Tongue that the Blonder-Tongue antennas are *not* constructed to operate in substantially the same plane as taught by Isbell and Mayes et al., but require a deliberate "vertical distance between booms" (p. 40).

## IV. THE UNFAIR COMPETITION AND ANTITRUST COUNTERCLAIMS I AND II.

The Foundation considers that it had no part in any of the activities complained of, except the "purported fraud in the Patent Office and improper news releases" (p. 14).

The fraud has been discussed above; and it is not disputed that, without the filing of the affidavit,

"the Examiner clearly would not have allowed the Mayes et al. patent! (see rejection, D. Ex. 12, p. 30)"

The news releases will be discussed in treating with JFD's position, as will the involvement of the Foundation in other aspects of the counterclaims.

JFD does not take issue with the Blonder-Tongue showing, pp. 29 and 30, that the law recognizes that a "pattern of such a series of acts can be unfair competition (and also antitrust violation), even if the acts individually by themselves were nonactionable."

Nor does JFD dispute that the District Court did not treat with this important doctrine of law.

Instead, JFD follows the tack of the District Court and argues merely, p. 11, that

"none of the *separate* and unrelated activities of JFD was wrongful". (Emphasis added.)

It is, of course, for this Court to decide whether these acts are "unrelated"; and to decide the correctness of Blonder-Tongue's contention that these were related and, as a pattern, were illegal.

That damage resulted to Blonder-Tongue as a result of these acts has been amply proven (see, for example, pages 36, bottom page 38, center page 40 of Blonder-Tongue's main brief).

As for the individual or separate acts themselves, we shall now treat with JFD's arguments under two caveats:

First, it should be borne in mind that Blonder-Tongue did not have its full day in court, with the improper exclusion of critical evidence and proffered testimony relating thereto (bottom p. 7 and p. 8, main brief) and the inability to remarshal its customer witnesses in time for the reset trial. Thus, in its main brief, Blonder-Tongue has had to argue only on the basis of the District Court's findings as supplemented by whatever undisputed additional facts are in this *incomplete record*.

Second, the JFD brief abounds with statements unsupported even by attempted reference to the record, and certainly unsupported by the record itself. These are too

numerous to counter except for the most glaring matters. It is respectfully requested that before this Court accepts such unsupported statements or interpretations of testimony or exhibits, not in the District Court's decision, they be checked in the record.

#### Tie-In Sales.

JFD conceded that there was other undisputed evidence besides that which led the District Court to find that there was at least *some* "evidence... which tends to support the argument of 'tie-in' sales."

Specifically, JFD concedes that in addition to Mr. Finkel's testimony, there was hearsay testimony in the deposition of General Manager Gilbert of coercion and tie-in activities (App. 675), and testimony in Marketing Director Helhoski's deposition of instances of "implied" coercion by JFD (App. 687).

There is no contrary evidence in the record.

As before pointed out, not only was Blonder-Tongue deprived by the District Court of a postponement to reassemble its customer witnesses, but it was JFD's own deliberate actions that inhibited other modes of proof and interfered with the very processes of the court:

1. The District Court found that "some records dealing with customers were found to be missing" (App. 835) when one employee (Balash), who had been "assigned . . . to personally investigate" the threats of JFD to customers, to reply to this suit (App. 511-2; 694-5), was "subsequently hired by JFD" (App. 835).

2. JFD hired away Just before the trial Blonder-Tongue's West Coast sales representative, Graham Sisson—the West Coast being one of the places where there had been specific distributor customer coercion (see literature sent by JFD to Sacramento Electronics, D. Ex. 43).

How can JFD now be heard to complain, p. 13, that "No BT salesman produced evidence as to the alleged customer coercion"?

Even without its full day in court, Blonder-Tongue succeeded at least in convincing the District Court that there was *some* evidence "which tends to support this argument" (App. 836).

We question the conclusion of law, therefore, that because this is what the District Court called "a normal business practice", it is proper to use a line of allegedly patented antennas as a club to force the purchase of unpatented related converter and booster equipment.

Admittedly the proofs aren't the strongest or most complete (thanks, in part, to the actions of JFD); but, as the District Court itself had to conclude, there was some evidence and nothing to rebut the same on the other side.

#### The Raiding.

While JFD says that the people hired away were not "key" people, this does not make it so, particularly in the face of the uncontradicted testimony (main brief, pages 33-35).

Is the test of "raiding" a numbers game as JFD and the District Court have asserted? We think not.

No matter how dissatisfied an employee may be with an employer, has an adverse litigant the right—during preparation for trial—to hire away such employee who possesses confidential and intimate information vital to the proofs of the employer?

Certainly JFD knew that Schenfeld was the co-inventor of the patent upon which JFD was sued in the counterclaim by Blonder-Tongue; and certainly JFD knew Mr.: Balash's involvement and that of Mr. Sisson, as well!

We think the authorities support us that this conduct is improper.

### Mismarking and False Patent Legends and Claims.

JFD concedes (pp. 18-21) that it did mismark; but it seeks the shield of the District Court's protective "minimal" effect doctrine.

We have shown deliberate action as part of a conspiracy to restrain lawful competition; and we believe that the decisions in the *Kobe*, *Perfection Mfg. Co.*, *Angel Research*, *Inc.*, *Channel Master* and *White Motor Co.* cases clearly show the error of the District Court's conclusion (main brief, pp. 37-39).

### The Circularizing of the Trade.

Again JFD tries to consider the issue of improper venue and the like out of its true context and setting in the scheme of advertising and circularizing the trade to dissuade doing business with Blonder-Tongue.

Such dissection begs the point, we believe.

JFD states fact situation that it considers are controlled by the *Panay*, *Maytag*, *Gerosa* and *Robbins* cases (p. 27). We submit that the uncontradicted record establishes those precise kinds of facts (main brief, pp. 39-41).

### The False Advertising.

JFD says it was only "puffing" (p. 25).

It also criticizes the evidence that Blonder-Tongue was able to muster as to the wildly false performance claims in JFD advertising. But coinventor Schenfeld, who had tested the JFD antennas for evidence in this suit, was hired away by JFD before the trial, App. 504-5.

JFD has failed to produce (because it could not) one

whith of evidence that any of its antennas have anything even resembling these wild "35 db" performance claims (pp. 43-4, main brief)—claims deliberately made under color of the name and prestige of the University of Illinois!\*

JFD, indeed, tries to excuse this by its gratuitous hope that:

"It is unlikely . . . that many customers came across or were influenced by these passages".

And it tries to avoid the effect of the Foundation's belated criticism of JFD's false advertising (pp. 43, 44, main brief) by asserting,

"statements it makes are not binding upon JFD" (JFD brief, p. 294)

The damage that was caused Blonder-Tongue by this false advertising, coupled with raiding, patent mismarking, coercion and trying of litigation in the papers and press releases, was clearly shown (e.g., pages 36, 38, 40, 44, main brief).

### Summary as to Unfair Competition and Antitrust Counts.

We do not understand how this Court can accept JFD's explanation at p. 29, that if the complained of

"acts were improper, none of them was intentionally so."

Everything that could be done to restrain Blonder-Tongue's antenna sales program was done in every available medium. The assertion that no damage was shown is equally not understandable. The clear testimony sum-

\*Lately concocted arguments—not supported by any testimony or proofs of alleged exaggerated claims of Blonder-Tongue (p. 28 JFD brief)—do not even relate to or bear resemblance to the kind of deliberate false performance numbers spread through JFD's—Foundation-approved advertisements to the trade.

to

marized in our main brief illustrates the damage. Furthermore, there is a public interest in unclean hands, misuse and per se antitrust violations (involved in the fraud, mismarking and extension of patents to unpatented items).

### V. THE BLONDER SCHENFELD PATENT COUNTERCLAIM,

JFD, p. 30, concedes that the District Court "might have made additional findings of fact"

as required by the Supreme Court in the Graham case and this Court in the U.S.Gypsum Co. case (p. 45, main brief).

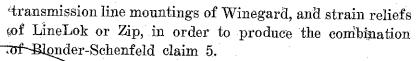
JFD tries to modify and supply the deficiencies in the District Court's decision as to prior-art references (pp. 34-37), file wrapper estoppel (pp. 37-39), lack of invention (pp. 39-40), inoperativeness (p. 40), and indefiniteness (pp. 41-2). It also purports to deny infringement (pp. 44-49).

Clearly, the attempt by JFD in its brief to interpret the pertinence of complicated technical publications and patents and to push off on this Court the job of

"interretation of documents, if this Court wants findings",

is contrary to the policy that technical explanation required in complex patent cases must be done in the District Court (supra). This, JFD failed to do at the trial.

But even if we were to accept what JFD says the prior art shows (which it does not), it is clear that JFD concedes that no reference teaches the claimed invention. It is allegedly only the question of "obviousness" in combining the elements said to be individually associated with antennas of a Technical Report No. 52, Mayes or Heslin antennas, with rigid insulators of Gross, dipole-half spacing of Valach, impedance adjustments of Kane and Wickersham, standoff mountings of Callaghan, parallel



We submit, as a matter of law, this necessary use of many references to anticipate the cooperating elements of an antenna (not an aggregation as in the Lincoln Engineering Co. case) on its face shows unobviousness as a matter of law, Minneapolis-Honeywell Regulator Company v. Midwestern Instruments Inc., 298 F. 2d 36, 38 (C. A. 7, 1962) (main brief, p. 47).

Similarly, as a matter of law, we are relying on claim 5 as it issued in the patent, and not any broader or narrower claims discussed on pp. 37-40 of the JFD brief so that there is no estoppel.

Lastly, neither the Patent Office, Mr. Blonder, Dr. Mayes, nor the District Court had difficulty in finding a meaning for claim 5, supported by the disclosure of the patent. In fact, Mr. Blonder applied the claim to the Blonder-Tongue antenna (Addendum, main brief). This Court can readily follow the identification of the cooperative elements of the novel-combination of claim 5 by referring to the Addendum.

As a matter of law, we feel the presumption of validity has not been rebutted. The patents cited by the Examiner during prosecution of the application (all relied on by the District Court) are of the same nature as the other citations (App. 838). No new type of art not considered by the Patent Office is involved.

Where it is necessary to rely on many references (one report, 2 antennas, 12 patents) to build up an alleged anticipation—as the District Court and JFD have tried to do—this is evidence of invention.

This leaves the issue of infringement. While denying the legal conclusion of infringement, JFD has failed to point out a single element that it does not have which is specified in the actual language of claim 5. JFD's interpretation requires non-existent limitations in the claim, such as "integral" strain reliefs and reliefs that cannot be "flexible"—concepts having nothing to do with the clear language of the claim or with the invention,

JFD has not demonstrated any error in Mr. Blonder's application of the claim to the JFD structure (App. 500-2) (Addendum, col. 3); nor has JFD denied that its antenna operates in the manner of the log periodic antenna of the Blonder-Schenfeld patent.

Thus, while disputing the conclusion of *law* as to infringement, JFD does not actually dispute the *facts*. We believe the conclusion of law as to infringement inexorably follows.

The Foundation has cooperated in the advertising program of JFD, with responsibility in its license to approve the ads (App. 745), has assisted in the advertising for sale of the JFD antennas that infringe the Blonder-Schenfeld patent, and has contributed its name in the ads to effect persuasion of such sales. Inducing infringement by selling and offering for sale is, of course, an act of infringement by the Foundation.

#### CONCLUSION.

We submit that the Isbell and Mayes et al. patents are invalid, not infringed and unenforceable for unclean hands and misuse, as a matter of law, even on the incomplete record of this case.

We further submit that both the over-all pattern or scheme of innumerable acts (found by the District Court and admitted in uncontroverted evidence) and the several acts themselves, directed toward dissuading competition with Blonder-Tongue, constitute unfair competition and violation of the antitrust laws.

Lastly, we submit as a matter of law that the legal conclusion of validity and infringement of the Blonder-Schenfeld patent should be drawn, even if JFD's arguments be considered, arguendo, as supplementary to the District Court's erroneous legal conclusion.

Should, however, this Court of Appeals disagree with Blonder-Tongue as to application of the law in both or either of the Foundation suit and the Blonder-Tongue counterclaims, then justice requires due process for Blonder-Tongue by way of a new and proper trial.

### Respectfully submitted,

ROBERT H. RINES, No. Ten Post Office Square, Boston, Massachusetts 02109,

John Rex Allen,
Richard S. Phillips,
William R. McNair,
20 North Wacker Drive,
Chicago, Illinois 60606,
Attorneys for Appellant.

#### Of Counsel:

RINES AND RINES,

No. Ten Post Office Square, Boston, Massachusetts 02109),

Hofgren, Wegner, Allen, Stellman and McCord,
20 North Wacker Drive,
Chicago, Illinois 60606.

ADDENDUM. J- 11 and caps

Marjorie

Testimony of Miss/Johnson regarding publication

of reports:

"Q (By Mr. Kulie) Did you frequently receive requests from persons within the University and by others for copies of these reports?

9/2

"A. Yes.

"Q. And were these requests responded to by delivery of copies of reports to the extent they were available?

"A As long as we were fairly sure that it was a responsible party making the request, yes.

"Q If I were to have come to your office and asked for the report, would there be any restriction on delivery of the report to me?

"A Probably not, if you identified yourself as an attorney for a company, but we did not, of course, allow them for undergraduate students, who really wanted nothing more than scratch paper." (D. Ex. 22, p. 201)

\* \* \* \* \*

"Q And you previously indicated that when materials were delivered from the printer to your office, they were available for distribution on the date they were delivered to your office?

"A Yes.

"Q With the extra copies of this material that you had printed, and I specifically refer to Quarterly Report No. 2, would it have been available to in your office for distribution upon request on the date it was delivered in your office?

"A Yes.

"Q If I had come to your office on April 30th, the date indicated on that requisition document, and requested a copy of Report No. 2, would I have been likely to have been delivered a copy?

"A Very likely.

"Q Would you say then, Miss Johnson, that Quarterly Engineering Report No. 2 was available in your office on April 30th, 1959 to the same extent as any other publication or report was available in your office either as a library reference or as an extra copy?

"A To my knowledge, yes.

"Q So that, to this extent, you would not distinguish the availability of this Report No. 2 from any other similar report then in your office?

"A No." (D. Ex. 22, pp. 216-217)

\* \* \* \* \*

"Q Now, Miss Johnson, having seen that document, H-11, I again ask you whether in your opinion quarterly engineering report No. 2 was available in your office on April 30, 1959 to the same extent as any other publication or report was available in your office, either as a library reference or as an extra copy?

"A In my opinion, yes.

"Q This report, you wouldn't distinguish it then as to the availability of this report No. 2 from any other similar report then in your office?

"A No, I wouldn't." (D. Ex. 22, p. 240)

\* \* \* \* \*

"Q Miss Johnson, whether these documents were in brown wrappers, on the desk, on a shelf, on the floor, were they available as a library reference on the date that they were received in your office?

"A Yes." (D. Ex. 22, p. 243)

5338

#### LOCAL LIST

:		JIMI CUL	Progress	
/:	P. Mayes	9	9	
	Dr. E. C. Jordan, E. E. Bldg.	1	1	
	Dean-Wendell-Miller, 145-E. E. Bldg.	1	_1_)-	A Section of the Sect
1	Engineering Library, 103 Civil Eng. Hall	2	2	
	Local Library, E.E.R.L.	1	1	
	C. H. Tang (box)	1	1	
	Raj Mittra, F.E. College box	1		
:				]

Exhibit from Stipulated Testimony of Miss-Marjorie Johnson, D. Ex. 22

app

DX H-4

## EXHIBIT FROM STIPULATED TESTIMONY OF MISS MARJORIE JOHNSON, D. EX. 22.

AF 33 (616)-6079

Distribution Total

### Local List

	Technical	Progress
P. Mayes	9	9
Dr. E. C. Jordan, E. E. Bldg.	1	1
Dean Wendell Miller, 145 E. E. Bidg.	<b>±</b>	# 4
Engineering Library, 106 Civil Eng. Hall	2	2
Local Library, E. E. R. L.	1	1
C. H. Tang (box)	1	1
Raj Mittra, E. E. College box	1	1

#### LOCAL LIST

5338

- 이름 화가 등 등 등이 보고를 하실 하는 것 같다. 그런 하다 다. 	Technical	Progress
P. Mayes	9	9
Dr. E. C. Jordan, E. E. Bleg.		1
Dean-Wendell-Miller, 145-EE. Bldg.		
Engineering Library, 106 Civil Eng. Hall	2	2
Local Library, E.E.R.L.	1	1
C. H. Tang (box)		
Raj Mittra, E.E. College box		



Please examine it carefully for Arrangement and Spacing as well as for Typographical Errors. We will not be responsible for any errors after you have OKd this proof. Mark corrections in margins. Mark proof OK or OK with corrections with your name and return with original copy. PHILLIPS 63-812 Jerry 12-30 Cover In the

### United States Court of Appeals

For the Seventh Circuit

No. 17153

UNIVERSITY OF ILLINOIS FOUNDATION,

Plaintiff and Counterclaim Defendant, Appellee,

BLONDER-TONGUE LABORATORIES, INC.,

Defendant and Counterclaimant, Appellant,

JFD ELECTRONICS CORPORATION,

Counterclaim Defendant, Appellee. Appeal from the United States District Court for the Northern District of Illinois, Eastern Division.

> Honorable Julius J. Hoffman, Judge Presiding.

### BRIEF FOR DEFENDANT AND COUNTERCLAIMANT APPELLANT.

ROBERT H. RINES, No. Ten Post Office Square, Boston, Massachusetts 02109, JOHN REX ALLEN, RICHARD S. PHILLIPS, WILLIAM R. MCNAIR, 20 North Wacker Drive, Chicago, Illinois 60606, Attorneys for Appellant.

Of Counsel:

15

RINES AND RINES. No. Ten Post Office Square, Boston, Massachusetts 02109, - Hofgren, Wegner, Allen, Stellman AND McCORD, 20 North Wacker Drive, Chicago, Illinois 60606.

FILE

Since 1894

blidlige 30.8.

REPLY BRIEF FOR DEFENDANT AND J-11 antcaps
COUNTERCLAIMANT-APPELLANT.

THE ISSUE AS TO DUE PROCESS. J- 10 ant caps

The Foundation's Position |- 11 auto

In its brief, the Foundation argues that Blonder-Tongue has conceded that the record

"contains a sufficient recital of the facts to permit this court to come to a conclusion on the issues."

"A conclusion"?

Only one conclusion, namely, that even on the basis of the present, incomplete record, as a matter of law, the District Court should be reversed.

But if this Court finds that the District Court's legal conclusions are not wrong, Blonder-Tongue maintains it is entitled to make a complete record with the aid of at least its patent expert, Dr. Chu, who had been preparing for the Foundation's patent suit and the Blonder-Tongue patent counterclaim III for over a year; and its customer witnesses in connection with the unfair competition and antitrust counterclaims I and II, none of which Blonder-Tonque was able to produce at the postponed time of trial. A list of the intended witnesses delivered to opposing counsel March 27, 1967, identifying Dr. Chu and two customers.

The Foundation says that there is "nothing before had been this Court to indicate" that if those witnesses WEKE present, the trial court would have decided differently.

It appears elementary, however, that in a patent case, one function of the expert is to provide evidence regarding the prior art (of which there was considerable identified in the List of Exhibits delivered to opposing counsel March 27, 1967), and the issue of obviousness or

nonobviousness to one skilled in the art at the time of the invention -- the precise question relied upon by the District Court both for sustaining the Foundation's patents and for summarily discarding the Blonder-Tongue patent.

Blonder-Tongue, during the Foundation's case (which even was commenced when Mr. Blonder could not be located due to a rush business trip to the West Coast and Canada), had to try to elicit what it could by cross-examination of the Foundation's witnesses, and was without a single intended witness of its own. In addition, Blonder-Tongue was erroneously and prejudicially restricted in that endeavor as well (main brief, p. 8).

It is significant that the Foundation does <u>not</u> dispute in the slightest Blonder-Tongue's assertion that the District Court heaped

"abuse...upon both Boston and local counsel"

"initial outburst (App. 75)...by similar episodes throughout the trial..." (pp. 6 and 7 of main brief).

### 2. The JFD Position. I 11 and cle

JFD, at pp. 5 and 6 of its brief, saysthat if Blonder-Tongue had no expert,

"only it is to blame" and it could have used Mr. Blonder himself as the expert in a pinch.

No authority is cited for this novel proposition of law that a partisan litigant (Mr. Blonder is Chairman of the Board of Blonder-Tongue), even if he had sufficient technical qualifications -- which JFD disputed at the trial (App. 507-8) -- is the equivalent of an impartial, world-renowned professorial expert. Mr. Blonder would have had to try to master

overnight the numerous prior art references and related material to whatever limited degree he could.

As for the two very material and specific instances of prejudicial deprival of proof of evidence set forth on (2,7,8)

pages 7 and 8 of Blonder Tongue's (main brief, JFD tries to A show the propriety of such exclusion, apparently conceding its serious prejudicial effect upon the Blonder-Tongue proofs.

With regard to admissions in the JFD advertisements and publications which were improperly excluded (App. 534, 538, 540), JFD says that these were properly excluded (p. 8) since the exhibit was "dated prior to the issuance of B-T's own patent".

But this evidence was offered solely for the <u>unfair</u> competition and <u>antitrust counterclaim</u> and <u>not</u> in connection with the Blonder-Tongue patent counterclaim; and the record shows that Blonder-Tongue was selling its antennas <u>long</u> before its patent issued and at the very period when these advertisements, with false claims, false patent markings and deprecations of competitors' antennas, including Blonder-Tongue, were issued, reproduced and circulated throughout the trade.

This certainly was an improper and highly prejudicial exclusion.

As for the examination of Dr. Mayes, JFD argues that of the examination of Dr. Mayes. this restriction on examination by the District Court was also proper and that Dr. Mayes shouldn't be asked anything about his own patent because "the document speaks for itself". No complicated patent, of course, "speaks for itself" in patent litigation without technical explanation to the Court, as this Court has often reiterated. (Technograph Printed Circuits v. Methode Electronics, Inc., 356 F.2d 442, 448 (CA 7, 1966).

Similarly, JFD says it was proper for the District
Court to exclude questions that would show the adverse or
hostile character of the witness to enable cross-examination,

because to show "Prof. Mayes' own financial interest was to impeach him" (JFD Brief, p. 9).

How else does one show the adverse nature of a witness called by the interrogating party?

Lastly, JFD excuses the exclusion of questioning as to "The JFD-Mayes relationship" since it was supposedly "irrelevant to the patent infringement issue". Since JFD actually had the equitable title in the patents, being the Foundation's exclusive licensee, it is hard to see what could be more relevant; particularly in establishing the adverse nature of the witness.

JFD, like the Foundation, does not dispute the abusive manner in which Blonder-Tongue's counsel was treated throughout the trial. The only comment is that, at times (p. 7), the Judge also "expressed annoyance at actions of counsel for both the Foundation and JFD".

In fact, JFD appears to concede that at least insofar as the Foundation's patent suit is concerned:

- =

"Any possibly reversible errors. all related to the claim by the Foundation against BT for patent infringement, and none concerned the BT Counterclaim against JFD and the Foundation" (p. 10).

JFD thus argues for a severance.

But, as above shown, the same errors apply to the BT patent counderclaim (which also required expert testimony) and to the unfair competition and antitrust counterclaims (which required customer witnesses and the opportunity to put into evidence advertisements and other admissions of JFD, as above discussed).

Neither the Foundation nor JFD has offered any authority that excuses forcing a litigant, through no fault of its own, to go to trial without witnesses; and certainly not to undertake a complicated patent trial without its patent

expert, or an unfair competition and antitrust trial without its customer witnesses or the right to put in perfectly proper documentary evidence.

# A. Isbell 3,210,767. J. I aut cle

We agree with the Foundation that it is not the function of the Court of Appeals to overrule "findings of the lower court. . .supported by substantial evidence" (with the exception of those instances where such findings are grossly and shockingly against the weight of the evidence).

It is "the conclusions of law of the District Court" that we are asking this Court to overrule (main brief, p. 9).

Should this Court not agree that the conclusions of law, based on the District Court's findings from the incomplete record, are erroneous, particularly inlight of the undisputed or admitted facts, then we maintain the case should be remanded (p. 9) to enable Blonder-Tongue to have a full and fair trial.

Turning to item 1 (the effect of the publication of Quarterly Engineering Report No. 2), the Foundation agrees on page 7 that the law set forth on pages 11-13 of the Blonder-when Tongue main brief, i.e., that a report is

"'received' by a library",

"'filed' in a library",

or is

or is

"made accessible to the public",

is determinative of publication, under the established decisions.

The Foundation also agrees that librarian Miss

Johnson testified as quoted on page 12 of the Blonder-Tongue

main brief, that more than a year before the Isbell patent

application filing date, Quarterly Engineering Report No. 2

5

had b

had been "received" and was "available. . .either as a library reference or as an extra copy" to anyone who "requested" the same (D. Ex. 22, p. 201).

Contrary to the Foundation's statement at the top of page 7, Mr. Lawler did <u>not</u> contradict Miss Johnson at App. 465-466 or anywhere else, with regard to the facts <u>as to what was done with this particular Quarterly Engineering Report No. 2 in this particular case.</u>

In fact, Mr. Lawler conceded that Miss Johnson knew more about what was actually done with this report than he:

3/2

"Q. Who, Mr. Lawler, had more detailed information with regard to the availability of and dates of publication of the Quarterly Reports, Defendant's Exhibits 7 and 8, you or Miss Marjorie Johnson?

"A. She would probably have more detailed information on them, yes."

There is no fact dispute; only the issue of law.

Whether anyone did request a copy of the report before the Isbell application filing date does not affect its "publication". Rather,

三

"intent that the fruits of research be available to the public is determinative of publication under the statute". The Hamilton Laboratories, Inc. v. Massengill, 111 F.2d 584 (6 Cir. 1940).

There is no question but that this report was "printed",

"received", "filed" and "available to the public more than
a year before the filing of the Isbell patent application in
contravention of 35 USC 102b.

As to items 2 and 3 (obviousness-predictabilitythe <u>Winegard</u> decision), the Foundation makes four assertions but without giving any support therefor in the record.

Lest it be interpreted that Blonder-Tongue has conceded such items as the significance of Dr. DuHamel's alleged activities, the pertinence of the prior art references and the alleged unsolved needs, failures or others and so-called commercial success, it should be pointed out that Blonder-

Children (8)

Charles and

Tongue has not had its day in court to present evidence as to these issues through its patent expert.

All that Blonder-Tongue has argued at pp. 13-15 of its main brief is a single issue of law on the matter of whether "predictability" (found-by the District Court) is synonymous with the statutory test of "obviousness". If Blonder-Tongue and the Court of Appeals for the 8th Circuit in the Winegard case correctly understand the law, the District Court in this case has misapplied the same.



We also pointed out (p. 14) contemporaneous statements at the late date in log periodic antenna development that Isbell started to make his "thin linear elements" (p. 2 of Report No. 1, D. Ex. 7) - evidence in this suit, irrespective of the 8th Circuit Winegard case -- that "multielement log periodic antennas" were by that time "found to be predictable".

But the Foundation says we lifted this "out of context", an erroneous assertion as this Court can readily see from inspection of the document.

More important, the Foundation implies that there is some magical difference between "sheet metal" antenna elements (as to which it at least admits there was "predictability" at the time Isbell started work on his patent in suit, as reflected by Report No. 1) and the "thin linear elements" used by Isbell.

But the Foundation's own witness, Mr. Harris, admitted that the sheet metal dipole antenna element and the thin linear dipole antenna element, both well known before

Isbell, had precisely the same kind of operation and performance

(App. 157-161, 200-202, D. Ex. 1):

3/2

"Q. Would it be a fair statement that all of those dipoles operate to receive, for example, radio energy in substantially the same way, but they differ by their impedance characteristics?

"A. Yes, that is basically true." (App. 202)

Which brings us to the question of law.

Is it patentable to substitute one well known type of antenna element for another in accordance with precisely the same old log-periodic dimensioning arrangement and operation? Can as many patents be granted as there are well known similar elements to substitute?

We think the answer, as a matter of law, is quite definitely in the negative.

This certainly raises an entirely different factual situation than that which gave rise to the <u>Tomlinson</u> case cited on page 9 of the Foundation's brief, and falls, rather, within the well-established doctrine of the <u>Winegard</u> and similar cases (p. 14, main brief).

The Foundation's theory regarding "predictability" was related by the Court of Customs and Patent Appeals in In re Moreton, 288 F.2d 940, 943 (1961):

3/2

"What this amounts to is an argument that if one slavishly following the prior art, albeit with a little educated imagination, will sometimes succeed and sometimes fail, then he is always entitled to a patent in case of success. That is not the intention of 35 U.S.C. 103. Obviousness does not require absolute predictability. Where, as here, the knowledge of the art clearly suggests \* \* \*, the mere possibility of failure does not render their successful use 'unobvious',"

JFD, though the exclusive licensee, has declined comment on the Isbell patent.

## B. Mayes and Carrel Re. 25,740. J. / autch

8

The Foundation does not (and can not) dispute that Mr. Turner gave Dr. Mayes not only the teaching of inclining the Isbell dipole antennas into V's, but taught Mayes the precise angle to use -- the very V-angle used by Blonder-

Tongue in its allegedly infringing Color Ranger antenna and called for in the claims of the Mayes et al patent in suit.

Instead, on pages 10 and 11, the Foundation sets forth a story (without any reference to testimony in the record) that this resulted in an "unsuccessful" device and "an abandoned experiment", and it remained for Mayes et al to take some magical "last step".

Assuming, arguendo, that this story had been proven in the resort was not), the claims of the Mayes et al patent set forth no more than Isbell's antenna, with the precise V-angle suggested by Turner -- nothing more. The claims are either invalid as representing an inoperative device, or they were invented by Turner.

The District Court itself found that the V'ing is "the only structural difference between his (Mayes and Carrel) patent and the Isbell patent" (App. 830).

As for the fraud issue, it is significant that the Foundation has not denied the facts discussed in Blonder-Tongue's main brief (pp. 19-23) as to the conduct in the Patent Office.

It thus remains for this Court to decide the applicable law. Is it the law of the Wen Products case (which deals with the situation of normal patent prosecution and the lack of requirement of a patent applicant to volunteer all the prior art he knows about); or the law of the Flick-Reedy, Hazel-Atlas Glass and Precision Instrument cases (main brief, p. 21) dealing with situations where a deliberate act was made, as an affidavit voluntarily filed, to induce the Patent Office to withdraw its rejection and allow a patent. An affidavit under Rule 131 certainly requires complete candor with regard to earlier publications of the prior art known to applicant and his attorney.

A recently reported decision of the Sixth Circuit

Court of Appeals condemned the failure of an applicant to

make a full disclosure to the Patent Examiner:

7/2

"Pfizer and Cyanamid, like all other applicants, stood before the Patent Office in a confidential relationship and owed the obligation of frank and truthful disclosure." Charles Pfizer & Co. v. F.T.C., 401 F.2d 574, 579 (1968)

JFD has remained silent, other than to disclose all association with the charge of fraud in the Patent Office.

## III. NONINFRINGEMENT OF THE ISBELL \_\_ 10 and caps AND MAYES ET AL PATENTS

The Foundation's argument on pages 12 and 13 seems to be that <u>any</u> separation of the antennas at all is "sub - stantially coplanar" within the meaning of the Isbell and Mayes et al patents.

The Foundation does not dispute the Blonder-Tongue showing, pages 23-25 of its main brief, that the Blonder-Tongue separation of the antenna planes is "deliberate" and is "about twenty times the substantially touching or coplanar (0.003 wavelength) relation of Isbell", as taught in the Isbell and Mayes et al patent specifications and as testified to by JFD witness Heslin.

Nor does the Foundation dispute that the Patent
Office granted the Blonder-Schenfeld patent for this
"radically different construction", among other features.

Clearly, if Isbell had been entitled to a claim covering any separation, none of its skilled attorneys, the applicant, or the Patent Office would have permitted or required a limitation in the claims to "substantially coplanar".

And the final proof of noninfringement was admitted by Dr. Mayes himself(quoted main brief, p. 25). If the Blonder-Tongue antenna booms were "moved together so that they are <u>substantially in the same plane</u>", the antennas would no longer operate properly. This was not in any way disputed by the Foundation -- and could not be.

It is elementary that a device that cannot work in accordance with a patent claim cannot possibly be an infringement thereof (see citations at p. 25 of main brief).

JFD appears to have shown agreement with Blonder-Tongue that the Blonder-Tongue antennas are declaredly not constructed to operate in substantially the same plane as taught by Isbell and Mayes et al, but require a deliberate "vertical distance between booms" (p. 40).

## IV. THE UNFAIR COMPETITION AND ANTITRUST COUNTERCLAIMS I AND II. Jerosape

The Foundation considers that it had no part in any of the activities complained of, except the "purported fraud in the Batent Office and improper news releases" (p.14).

The fraud has been discussed above; and it is not disputed, as stated on p. 22 of Blonder-Tongue's main brief that without the filing of the affidavit,

"the Examiner clearly would not have allowed the Mayes et al patent! (see rejection, D. Ex. 12, p. 30)"

The news releases will be discussed in treating with JFD's position, as will the involvement of the Foundation in other aspects of the counterclaims.

JFD does not take issue with the Blonder-Tongue showing, p. 29 and 30, that the law recognizes that a "pattern of such a series of acts can be unfair competition (and also antitrust violation), even if the acts individually by themselves were nonactionable."

Nor does JFD dispute that the District Court did not treat with this important doctrine of law.

Instead, JFD follows the tack of the District Court and argues merely, p.11, that

"none of the <u>separate</u> and unrelated activities of JFD was wrongful". (emphasis added)

It is, of course, for this Court to decide whether these acts are "unrelated"; and to decide the correctness of Blonder-Tongue's contention that these were related and, as a pattern, were illegal.

That damage resulted to Blonder-Tongue as a result of these acts has been amply proven (see, for example, pages 36, bottom page 38, center page 40 of Blonder-Tongue's main

Philys

(8) brief). 4

As for the individual or separate acts themselves, we shall now treat with JFD's arguments under two caveats:

Tongue did not have its full day in court, with the improper exclusion of critical evidence and proferred testimony relating thereto (bottom p. 7 and p. 8 of Blonder-Tongue man, brief) and the inability to remarshall its customer witnesses in time for the reset trial. Thus, in its main brief, Blonder-Tongue has had to argue only on the basis of the District Court's findings as supplemented by whatever undisputed additional facts are in this incomplete record.

Second, the JFD brief abounds with statements unsupported even by attempted reference to the record, and certainly unsupported by the record itself. These are too numerous to counter except for the most glaring matter. It is respectfully requested that before this Honorable Court accepts and such unsupported statements or interpretations of testimony or exhibits, not in the District Court's decision, they be checked in the record.

### Tie-In Sales, J. 11 aut cle

JFD conceded that there was other undisputed evidence besides that which led the District Court to find that there was at least some "evidence...which tends to support the argument of "tie-in" sales.

Specifically, JFD concedes that in addition to Mr Finkel's testimony, there was hearsay testimony (net excluded) in the deposition of General Manager Gilbert of coercion and tie-in activities (App. 675), and testimony (also not excluded) in Marketing Director Helhoski's deposition of instances of "implied" coercion by JFD (App. 687).

There is no contrary evidence in the record.

As before pointed out, not only was Blonder-Tongue deprived by the District Court of a postponement to reassemble its customer witnesses, but it was JFD's own deliberate actions that resulted in inhibiting other modes of proof and interfering with the very processes of the court:

- 1. The District Court found that "some records dealing with customers were found to be missing" (App. 835) when one employee (Balash), who had been "assigned...to personally investigate" the threats of JFD to customers, to reply to this suit (App. 511-2; 694-5), was "subsequently hired by JFD" (App. 835).
- 2. JFD hired away just before the trial Blonder-Tongue's West Coast sales representative, Graham Sisson -- the West Coast being one of the places where there had been specific distributor customer coercion (see literature sent by JFD to Sacramento Electronics, D.Ex. 43).

How can JFD now be heard to complain, p. 13, that "No BT salesman produced evidence as to the alleged customer coercion."?

Even without its full day in court, Blonder-Tongue succeeded at least in convincing the District Court that there was some evidence "which tends to support this argument" (App. 836).

We question the conclusion of law, therefore, that because this is what the District Court called "a normal business practice", it is proper to use a line of allegedly patented antennas as a club to force the purchase of unpatented related converter and booster equipment.

Admittedly the proofs aren't the strongest or most complete (thanks, in part, to the actions of JFD); but, as the District Court itself had to conclude, there was some evidence and nothing to rebut the same on the other side.

t (ka vald) e belg y · 医阿尔斯氏病 医二甲基基苯甲氏结肠 중심하게 많은 이 없는 한 경험을 잃었는데 그는 그들은 가는데 기간을 살으는 그들을 것

### The Raiding J 11 aut cle

While JFD says that the people hired away were <u>not</u> "key" people, this does not make it so, particularly in the face of the uncontradicted testimony (see amount main brief, pages 33-35).

Is the test of "raiding" a numbers game as JFD and the District Court have asserted? We think not.

No matter how dissatisfied an employee may be with an employer, has an adverse litigant the right -- during preparation for trial -- the hire away such employee who possesses confidential and intimate information vital to the proofs of the employer?

Certainly JFD knew that Schenfeld was the coinventor of the patent upon which JFD was sued in the
counterclaim by Blonder-Tongue; and certainly JFD knew Mr.
Balash's involvement and that of Mr. Sisson, as well!

We think the authorities support us that this conduct is \sixxxxxx improper.

Mismarking and False Patent Legends and Claims, I / autole

JFD concedes (p. 18-21), despite excuses, that it did mismark; but it seeks the shield of the District Court's protective "minimal" effect doctrine.

We have shown deliberate action as part of a conspiracy to restrain lawful competition; and we believe that the decisions in the Kobe, Perfection Mfg. Co., Angel

Research, Inc., Channel Master and White Motor Co. cases clearly show the error of the District Court's conclusion (main brief, p. 37-39).

The Type of Circularizing of the Trade J / ant cle Re Litigation That Is Here Involved

Again JFD tries to consider the issue of improper venue and the like out of its true context and setting in the scheme of advertising and circularizing the trade to

dissuade doing business with Blonder-Tongue.

Such dissection begs the point, we believe.

JFD states (JFD brief, p. 27) fact situations that it considers are controlled by the Panay, Maytag, Gerosa and Robbins cases. We submit that the uncontradicted record establishes those precise kinds of facts (main brief, p. 39-41).

The False Advertising. J-11 and cle

JFD says it was only "puffing" (p. 25).

It also criticizes the evidence that Blonder-Tongue was able to muster as to the wildly false performance claims in JFD advertising. But coxinventor Schenfeld, who had tested the JFD antennas for testifying in this suit, was hired away by JFD just before the trial, App. 504-5.

JFD has failed to produce (because it could not) one whit of evidence that <u>any</u> of its antennas have anything even resembling these wild "35 db" performance claims (p. 43-4, main brief) -- claims deliberately made under color of the name and prestige of the University of Illinois!\*

JFD, indeed, tries to excuse this by its gratituous hope that:

"is unlikely. . . that many customers came across or were influenced by these passages".

And it tries to avoid the effect of the Foundation's belated criticism of JFD's false advertising (p. 43, 44, main brief) by asserting,

"statements it makes are not binding upon JFD" (JFD brief, p. 29).

The damage that was caused Blonder-Tongue by this false advertising, coupled with raiding, patent mismarking,

1100/11

<sup>\*</sup> Lately concocted arguments -- not supported by any testimony or proofs, of alleged exaggerated claims of Blonder-Tongue (p. 28 of JFD brief) -- do not even relate to or bear resemblance to the kind of deliberate false performance numbers spread through JFD's Foundation-approved advertisements to the trade.

coercion and trying of litigation in the papers and press releases, was clearly shown (e.g., page 36, 38, 40, 44, main brief).

Summary as to Unfair Competition J\_/1 autile
and Antitrust Counts.

We do not understand how this Court can accept JFD's explanation at p. 29, that if the complained of

"acts were improper, none of them was intentionally so."

Tongue's antenna sales program was done in every available medium. The assertion that no damage was shown is equally not understandable. Not only is there a public interest in unclean hands, misuse and per se antitrust violations (involved in the fraud, mismarking and extension of patents to unpatented items) at the clear testimony summarized in our main brief regarding damage.

## V. THE BLONDER-SCHENFELD PATENT COUNTERCLAIM. ] 10 aut caps


JFD, p. 30, concedes that the District Court

"might have=made additional findings of fact"

as required by the Supreme Court in the <a href="Graham">Graham</a> case and this Court in the <a href="U.S.Gypsum">U.S.Gypsum</a> Co. case (p. 45, main brief).

JFD tries to modify and supply the deficiencies in the District Court's decision as to prior-art references (p. 34-37), file wrapper estoppel (p. 37-39), lack of invention (p. 39-40), inoperativeness (p. 40), and indefiniteness (p. 41-2). It also purports to deny infringement (p. 44-49).

Clearly, the attempt by JFD <u>in its brief</u> to interpret the pertinence of complicated technical publications and patents and to push off on this Court the job of



"interpretation of documents, if this Court wants findings",

is contrary to the policy that technical explanation required in complex patent cases must be done in the District Court (supra). This, JFD failed to do at the trial.

But even if we were, arguence to accept what JFD says the prior art shows (which it does not), it is clear that JFD concedes that no reference teaches the claimed invention. It is allegedly only the question of "obviousness" in combining the elements said to be individually associated with antennas of a Technical Report No. 52, Mayes or Hesling with rigid insulators of Gross, dipole-half spacing of Valach, impedance adjustments of Kane and Wickersham, standoff mountings of Callaghan, parallel transmission line mountings of Winegard, and strain reliefs of LineLok or Zip, in order to produce the combination of Blonder-Schenfeld claim 5.

We submit, as a matter of law, this necessary use of many references to anticipate the cooperating elements of an antenna (not an aggregation as in the Lincoln Engineering Co. case), on its face shows unobviousness as a matter of law, Minneapolis-Honeywell Regulator Company v. Midwestern Instruments Inc., 298 F.2d 36, 38 (CA 7, 1962) (main brief, p. 47).

Similarly, as a matter of law, we are relying on claim 5 as it issued in the patent, and not any broader or narrower claims discussed on p. 37-40 of the JFD brief so that there is no possible legal estoppel.

Lastly, neither the Patent Office, Mr. Blonder, Dr. Mayes, nor the District Court had difficulty in finding a meaning for claim 5, supported by the disclosure of the patent. In fact, Mr. Blonder applied the claim to the Blonder-Tongue antenna (Addendum, main brief).

PHILIPS Set 7

This Court can readily follow the identification of the cooperative elements of the noval combination of claim 5 by referring to the Addendum.

As a matter of law, we feel the presumption of validity has not been rebutted. The patents cited by the during prosecution of the application Examiner/(all relied on by the District Court), are of the same nature as the other citations (App. 838). No new type of art not considered by the Patent Office is involved.

We feel, also, that where it is necessary to rely on many references (one report, 2 antennas, 12 patents) to build up an alleged anticipation -- as both the District Court and JFD have tried to do -- this is evidence of invention.

This leaves the issue of infringement. While denying the <u>legal conclusion</u> of infringement, JFD has failed to point out a single element that it does not have which is specified in the <u>actual language</u> of claim 5. JFD's interpretation requires non-existent limitations in the claim, such as "integral" strain reliefs and reliefs that cannot be "flexible" -- concepts having nothing to do with the clear language of the claim or the invention.

JFD has not demonstrated any error in Mr. Blonder's application of the claim to the JFD structure (App. 500-2) (Addendum, col. 3); nor has JFD denied that its antenna operates in the manner of the log periodic antenna of the Blonder-Schenfeld patent.

Thus, while disputing the conclusion of <a href="law">law</a> as to infringement, JFD does not actually dispute the <a href="facts">facts</a>. We believe the conclusion of law as to infringement inexorably follows.

The Foundation has engaged in the advertising program of JFD with responsibility in its license to approve

the ads (App. 745), has assisted in the advertising for sale of the JFD antennas that infringe the Blonder-Schenfeld patent, and has contributed its name in the ads to effect persuasion of such sales. Inducing infringement by selling and offering for sale is, of course, an act of infringement by the Foundation.

### CONCLUSION J 10 ant caps

We submit that the Isbell and Mayes et al patents are invalid, not infringed and unenforceable for unclean hands and misuse, as a matter of law, even on the incomplete record of this case.

We further submit that both the over-all pattern or scheme of innumerable acts (found by the District Court and admitted in uncontraverted evidence) and the several acts themselves, directed toward dissuading competition with Blonder-Tongue, constitute unfair competition and violation of the antitrust laws.

Lastly, we submit so as a matter of faw, the legal conclusion of validity and infringement of the Blonder-Schenfeld patent should be drawn, even if JFD's arguments be considered, arguendo, as supplementary to the District Court's erroneous legal conclusion.

Should, however, this Court of Appeals disagree with Blonder-Tongue as to application of the law in both or either of the Foundation suit and the Blonder-Tongue counter-claims, then justice requires due process for Blonder-Tongue by way of a new and proper trial that it was deprived of in-

this case...

Respectfully submitted,
(Sigs as on cover)

Q De Maria

The Foundationis theory was repoled by the Court of Custom and Palent Appeal in In re 188521940, 945 (1961) Moreton copy quote - p 10 - Um good bing

White Shirt In Market Jon W. Phillips

from News & Mines

# REPLY BRIEF FOR DEFENDANT AND COUNTERCLAIMANT - APPELLANT

#### THE ISSUE AS TO DUE PROCESS

The Foundation's Position

In its brief, the Foundation (p. 3-5) argues that Blonder-Tongue has conceded that the record

contains a sufficient record of the facts to permit this court to come to a conclusion on the issues."(1) 3)

6 conclusion (? (is more of many)

No.

Only one conclusion, but not the converse; namely, that even on the basis of the present incomplete record, as a matter of law, the District Court, can be reversed on an issue of law.

legal conclusions are not wrong, Blonder-Tong maintains it is entitled to make a complete record to show different facts with the aid of at least its patent expert, who had been preparing for this complicated case for over a year (in connection with the Foundation's patent suit and the Blonder-Tongue patent counterclaim III) and its customer witness. Ein connection with the Blonder-Tongue unfair competition and antitrust counterclaims I and II), none of which Blonder-Tongue was able to produce in the postponed time of trial. A list of the intended customer witnesses was filed with the court at

identopping Pr. Chu, out two lastomers. Dick:

he filed a paper serving those varies before this

The Foundation says that there is "nothing" before this Court to indicate" that if those witnesses were present, the trial court would have decided differently.

It appears elementary, however, that in a patent case,

one
the function of the expert famong other things is to provide

evidence, of the pertinence or importanence of the cited prior art of the cited prio

Tongue at ), and the issue of obviousness or non-

obviousness to one skilled in the art at the time of the invention ---

the Foundation's patents and summarily discarding the Blonder-Tongue

the ground relied upon by the District Court both for sustaining

patent. The Blonder-Tongue answer in this suit for infringement of

its own patent sets forth these issues of pertinence of prior art

to the Foundation's patents. Specific references are cited in the

pretrial proceedings, and the matter of obviousness of the alleged

"inventions" was raised.

(which was even commenced when Mr. Blonder Bigshessephia establed as the design a rush

Blonder-Tongue, Xduring the Foundation's case, indeed,

had to try to elicit what it could by cross-examination of the

Foundations' witnesses, and without a single witness of its own, & Rodelton Plands Tayour

and, at that, as explained on page 8 of its main brief, was erroneously

Switzer of the state of the sta

(main sign 8)

and prejudicially restricted in that endeavor, as well.

It is significant that the Foundation does <u>not</u> dispute in the slightest. Blonder-Tongue's assertion that the District Court heaped

"abuse...upon both Boston and local counsel"

and supplemented this

"initial outburst (App. 75)
...by similar episodes throughout
the trial..." (p. 6 and 7 of
main brief).

### 2. The JFD Position

J F D, at p. 5 and 6 of its brief, says that if Blonder-Tongue had no expert,

"only it is to blame"

and it could have used Mr. Blonder himself as the expert in a pinch.

No authority is cited for this (brand) new proposition of law, however, that a partisan litigant (Mr. Blonder is Chairman of the Board of Blonder-Tongue), even if he had sufficient technical qualifications—which, Indeed, JFD, disputed at the trial (App. 5778)—is the equivalent of an impartial, world-renowned professorial expert. This is altogether apart from the fact that Professor Chu

Divi Wermanyularus

en working

on this case for over a year in preparation for trial" (App. )

whereas Mr. Blonder would suddenly have to try to master overnight

the numerous prior-art references and related material to whatever

limited degree he could.

As for the two very material and specific instances of prejudicial deprival of proof of evidence set forth on pages 7 and 8 of Blonder-Tongue's main brief, J F D tries to show the propriety of such exclusion, apparently conceding its services prejudicial effect upon Blonder-Tongue proofs.

With regard to admissions in the JFD advertisements and publications which were improperly excluded (App. 534-538-540), JFD says that these were properly excluded (p. 6) since an exhibit was "dated prior to the issuance of BT's own patent".

But this evidence was offered solely for the unfair

competition and antitrust counterclaim and not in connection with

the Blonder-Tongue patent counterclaim; and the record shows that

Blonder Tongue was selling its antennas long before its patent

issued and at the very period that these advertisements, with false

claims, false patent markings and deprecations of competitors'

antennas, including Blonder-Tongue, were issued, reproduced and circulated throughout the trade.

This certainly was an improper and highly prejudicial exclusion.

As for the examination of Dr. Mayer, whom Blonder Torque had to try the dangerous tack of calling as its own witness, despite the fact that the percord showed it was one of his patents that was asserted in the Foundation's suit, JFD argues that this restriction on examination by the District Court was also proper and that Dr. Mayes shouldn't be asked anything about his own patent because "the document speaks for itself".

No complicated patent, of course, "speaks for itself" in pate nt litigation as this Court has often regiterated, without

technical explanation to the Courty (city joh). <

Similarly, JFD says it was proper for the District Court to exclude questions that would show the adverse or hostile characters of the witness to enable cross examination, because to show "Prof. TFD buy

Mayes' own financial interest was to impeach him" (p. 9).

How else does one show the adverse nature of a witness-even

D (Technograph Painted Circuits v. M. Hode Electronics, Inc.)

Lastly, JFD excuses the exclusion of questioning as to "The JFD-Mayes relationship" since it was supposedly "irrelevant to the patent infringement issue." Since JFD actually had the equitable title in the patents, being the Foundation's exclusive licensee, it is hard to see what could be more relevant; particularly in establishing the adverse nature of the witness.

manner in which Blonder-Tongue's counsel was treated throughout the trial. The only comment is that, at times (p. 9), the Judge also "expressed arregames at actions of counsel for both the Foundation and J F D".

In fact JFD appears to concede that at least insofar as the Foundation's patent suit is concerned,

hod floor

"Any possibly reversible errors...all related to the claim by the Foundation against BT for patent infringement, and none conceived the BT Counterclaim against J F D and the Foundation" (p. 10).

Gucenned

J F D thus argues for a severance.

But, as above shown, the same errors apply to the BT

patent counterclaim (which also required expert testimony) and

to the unfair competition and antitrust counterclaims, as well

(which required customer witnesses and the opportunity to put into

dis

evidence advertisements and other admissions of JFD, as above /cussed.

## 3. Conclusion As To Due Process

Neither the Foundation nor JFD has offered any legal or other authority that excuses forcing a litigant, through no fault of tak its own, to go to trial without witnesses; and certainly not to go to such such complicated trials patent trial without its patent expert, or unfair competition and antitrust trials without its customer witnesses or the right to put in perfectly proper documentary evidence.

## THE FOUNDATION'S ISBELL PATENT

#### 1. The Foundation Position

the function of the Court of Appeals to overrule "findings of the lower court...supported by substantial evidence."

With this We, of course, agree (with the exception of those instances where such findings are grossly and shockingly against the weight of the evidence).

As pointed out in the Blonder-Tongue main brief, (p. 9),

it is "the conclusions of law of the District Court", even based on a record where Blonder-Tongue has been deprived of its day in court, this that we are asking the Court to overrule.

Should this Court not are agree that the conclusions

from the
of law, based on the District Court's findings in this incomplete

record, are erroneous, particularly in (the) kg light of further

undsputed and admitted facts, then we maintain the case should be

remanded (p. 9) to enable Blonder-Tongue to have a fair trial at
which strongly to establish the fact situation pleaded in its answer

and counterclaim which would even more clearly warrant opposite

conclusions of law.

Turning to item I (the effect of the publication of Quarterly Engineering Report No. 2), the Foundation agrees on p. 7 with the law set forth on pages II-I3 of the Blonder-Tongue main brief that the fact alone that a report is

"'received' by a library",

or is

"'filed' in a libeary",

or is

"made accessible to the public"

is determinative of publication under the established decisions.

The Foundation also agrees that librarian Miss Johnson testified, as quoted on page 12 of the Blonder-Tonge main brief, that more than a year before the Isbell patent application filing date, Quarterly Engineering Report No. 2 had been "received" and was "available...either as a library reference or as an extra copy"

(DEX TIPRO)

to anyone who "requested" the same.

Contrary to the Foundation's statement at top of page 7,

Mr. Lawler did not contradict Miss Johnson at App. 465-466 or

anywhere else, with regard to the facts as to what was done with this

particular Quarterly Engineering Report No. 2 in this particular case.

This Court can readily so ascertain from the record.

In fact, Mr. Lawler conceded that Miss Johnson knew more about what was actually done with this report than he: quotes.

Thus, there is no fact dispute;

Only the issue of law.

We maintain that the mere fact that no one did request a copy of the report before the Isbell application filing date does not, as the District Court appears to have held, detract from its "publication". As quoted from The Hamilton Laboratories, Inc. v.

Massengill case on page 11 of the Blonder-Tongue main brief, it is the

"intent that the fruits of research be available to the public (that) is determinative of publication under the statute" / /// F<sup>23</sup> (b) (c)

"received", "filed" and "available", to the public more than a year before the filing of the Isbell patent application in contravention of 35 USC 102 b.

As to items 2 and 3 (obviousness-predictability-the
Winegard decision) the Foundation makes four assertions, but without
giving any support therefor in the record.

Lest it be interpreted that Blonder-Tongue has conceded such items as the significance of Dr. Dullamel's alleged activities, the pertinence of the prior-art references and the alleged unsolved needs, failures of others and so-called commercial success, it should be pointed out that Blonder-Tongue has not had its day in court to present the evidence it was prepared to present through its patent expert.

All that is has argued at p. 13-15 of its main brief, is a single issue of law on the matter of whether "predictability"

(found by the District Court) is synonymous with the statutory test of "obviousness". If Blonder-Tongue and the Court of Appeals for metallic correctly understand the law, the District Court in this case is misapplied, the same.

From Prom

We also pointed out (p. 14) contemporaneous statements at the late date in log periodic antenna development that Isbell seek started to make his "thin linear elements" (p. 2 of Report No. 1, D. Ex. 7), -- evidence in this suit, irrespective of the 8th Circuit Minegard case-- that "multilinear log periodic antenna" were by

that time "found to be predictable".

But the Foundation says we lifted this "out of context",

an assertion which this Court can readily see to be erroneous from

inspection of the document.

More important, however, the Foundation implies that there is some magical difference between "sheet metal" antenna elements

(as to which at least admits there was "predictability" at the time Isbell started work on his patent in suit, as reflected by Report No. 1) and the "thin linear elements" used by Isbell.

But the Foundation's own witness, Mr. Harris, admitted

April

that the sheet metal antenna element and the thin linear element

had precisely the same kaz kind of operation and performance (App.

157-161, 200-202 D. Ex.

) and were both well-known before Isbell (App.

Which brings us to the question of law.

antenna element for another in accordance with precisely the same old and proteon
log-periodic dimensioning and arrangement? Can as many patents be

Auxilian
granted as there are well-knowm elements to substitute?

Is it patentable to substitute one well-known type of

We think the answer, as a matter of law, is quite in the negative.


This certainly raises an entirely different admitted

factual situation than that which gave rise to the Tomlinson case

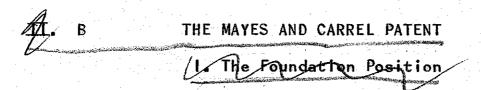
cited on page 9 of the Foundation brief, and falls, rather, within

the well-established doctrine of the Winegard and other cases

(p. 14 of the Blonder-Tongue main brief).



J F D, through the exclusive licensee, has declined comment on the Isbell patent.



The Foundation does not (and cannot) dispute that

Mr. Turner gave to Dr. Mayes not only the teaching of inclining

the Isbell dipole antennas into V's, but taught Mayes the precise

angle to use--as used by Blonder-Tongue in its allegedly infringing

ealloof for

XX Color Ranger antenna and as set forms in the claims of the Mayes

et al patent in suit.

Instead, on pages 10 and 11, the Foundation sets forth a story (without any references whatsoever to testimony in the record) that this resulted in "an abandoned experiment", and it remained by Mayes et al to take some magical "last step".

Assuming, arguendo, that this story had been pigners

proven in the record (which it has not), the claims of the Mayes

et all patent on the face set forth no more than Isbell's teaching

with the XXXXX V-ing suggested by Turner and the precise V angle

suggested by Turner-nothing more. These claims thus are either

invalid as representing less than imperative, or they were

invented by Turner.

The District Court itself found, indeed, that the V'ing is "the only structural difference between his (Mayes and Carrel) patent and the Isbell patent" (App. 830).

As for the fraud item, it is significant that the the facts

Foundation has not denied a single one of frame facts | through 4

| Lucy | 19-23 |
| set forth on pages 19 and 20 and thereafter as to the conduct

in the Patent Office.

It thus remains for this Court to decide the applicable law. Is it the law of the <u>Wen Products</u> case (which deals with the

Pfor 195 de the recently applications A recent seport decision of the Swith Crent Court of Aprea & Con Lemme of the faile appears to make a feel déclosure le 16 Part Examere. 401 F Quelo p 579"

lack of requirement of a patent applicant to volunteer all the prior art it knows about); or the law of the Flick-Reedy, Hazel
Atlas Glass and Precision Instrument cases cited at the top of page of the Blonder-longue main brief Edealing with citations where a deliberate act was made an affidavit voluntarily filed to induce the Patent Office to withdraw its rejection and allow a patent of fine a statement under oath).

And under a Rule (Rule 131% that by its very terms involved complete candor in a statement under oath).

The JFD Position On The Mayes at all Patents

Physics as

JFD has remained silent, other than to disclaim all association with the charge of fraud in the Patent Office, stating, p. 18, that these acts were done

"without concept or cooperation with J F D."

III. Non-Infringement of The Isbell and Mayes et al Patents

- The Foundation Position

The Foundation's argument on pages 13 and 13 seems to be that any separation of the antennas at all is "substantially coplanar" within the meaning of the Isbell and Mayes et al patents.

The Foundation does not dispute the Blonder-Tongue showing pages 23-25 of its main brief, that the Blonder-Tongue separation of the antenna planes is "deliberate" and is "about twenty times the substantially touching or coplanar (0.003 wavelength) relation of Isbell", as taught in the Isbell and Mayes et al patent specifications and as testified to by J F D witness Heslin.

Nor does the Foundation dispute that the Patent Office granted the Blonder-Schenfeld patent for this "radically different construction", among other features.

Clearly if Isbell had been entitled to a claim covering

any separation, none of its skilled attorneys, the applicant, of
the Patent Office would have required a limitation in the claims to
"substantially coplanar".

And the final proof of noninfringement was admitted by Dr. Mayes himself (as quoted on page 25) of the Blonder-Tongue main brief). If the Blonder-Tongue antennas were "moved together so that they are substantially in the same plane" (the language of the Isbell and Mayes et al claims), the antennas would no longer operate properly (main brief, p. 25). This was not in any way disputed by the Foundation — and could not be.

operate properly.

That

It is elementary that a device cannot work in accordance with a patent claim, cannot possibly be an infringement thereof (see citations at p. 25 of main brief).

None: Except indirectly J F D appears to have shown

agreement with Blonder-Tongue that into antennas are decidedly not constructed to operate in substantially the same plane, as taught by Isbell and Mayes et al, but require a deliberate "vertical distance between booms" (p. 40).

## THE UNFAIR COMPETITION and ANTITRUST COUNTERCLAIMS I and II

The Foundation Position

The Foundation considers that it had no part in any of the activities complained of, except the fraud in the Patent office and improper news releases" (p. 14).

The fraud has been discussed above; and it is not disputed, as stated on p. 22 of Blonder-Tongue's main brief, that without the filing of the affidavit

"the Examiner clearly would not have allowed the Mayes et al patent! (see rejection, D.Ex. 12, p. 30)"

As for the new releases, this will be discussed in treating with JFD's position, as will the involvement of the Foundation in other actions of all the counterclaims.

2. The F.D. Position

JFD does not take issue with the Blonder-Tongue showing, p. 29 and 30, that the law recognizes that a "pattern of such a series of acts can be unfair competition (and also antitrust violation), even if the acts individually by themselves are non-actionable."

As for the individual or separate acts themselves, we shall now treat with JFD's arguments under two caveats.

Nor does JFD dispute that the District Court did not treat with this important doctrine of law.

instead, \* JFD follows the tack of the District Court and argues merely, p. II, that

"none of the <u>separate</u> and unrelated activities of JFD was wrongful".

(underscoring) added)

It is, of course, for this Court to decide whether these acts are "unrelated"; and to decide the correctness of Blonder-Tongue's contention that these were related and, as a pattern, were illegal.

That damage resulted to Blonder-Tongue as a result of these acts has been amply proven (see, for example, pages 36, bottom page 38, center page 38.

Tongue did not have its full day in court, with the improper exclusion of critical evidence and proferred testimony relating thereto (bottom p. 7 and p. 8% of Blonder-Tongue main brief) and with the inability to remarshall its customer witnesses in time for the reset trial. Thus, in its main brief, Blonder-Tongue has had to argue on the bases of the District Court's findings as supplemented by whatever undisputed additional facts are in this incomplete record on the bases of the District Court's findings as supplemented by

even by reference to the record, and certainly unsupported by the There are record itself, too numerous to counter except for the most glaring matters, so that it is respectfully requested that before this favorable Court accepts any such unsupported statements or interpretations of testimony or exhibits, not in the District Court's decision, that the same be checked in the record.

#### Tie-In Sales

JFD concedes that there was other undisputed evidence besides that which led the District Court to find that there was at the some "evidence...which tends to support this argument" of "tie-in" sales.

Specifically, JFD concedes that in addition to Mr. FAnkel's testimony, there was hear say testimony (not excluded) in the deposition of General Manager Gilbert of coercion and tie-in activities (App 675), and testimony (also not excluded) in marketing director Helhoski's deposition of instances of "implied" coercion by JFD (App. 687).

There is no contrary evidence in the record.

As before pointed out, not only was Blonder-Tongue deprived by the District Court of a postponement to reassemble its customer witnesses specified in , but it was JFD's own deliberate actions that resulted in inhibiting other modes of proof and interfering with the very processes of the court; as follows:

I. The District Court found that "some records dealing with customers were found to be missing" (App. 835) when one envelopment (Balash), who had been "assigned...to personally investigate" the threats of JFD to customers (App. 511-2; 694-5), was "subsequently hired by J F D" (App. 835)

2. JFD hired away, also during this litigation and just before the trial, Blonder-Tongue's West Coast sales representative, Graham Sesson--the West soast being where there had been specific distributor customer coercion (see distributor-

Tarker with

DO WIND

Querosent & JFDE

bulletin to Sacraments, referenced at bottom of page 39 of main brief).

How can JFD now be heard to complain, p. 13, that "No BT salesman produced evidence as to alleged customer coercion." 3

Even without its full day in court, Blonder-Tongue succeed ed at least in convincing the District Court that there was some evidence "which tends to support this argument" (App. 836).

We question the conclusion of law that because this is what the District Court called normal business practice", it is legal to use a line of allegedly patented antennas as a club to force the purchase of unpatented related converter and booster equipments.

Admittedly the proofs aren't the strongest or complete (thanks, in part, to the above actions of JFD) but, as the District to the strongest or complete or complete (thanks, in part, to the above actions of JFD) but, as the District to the strongest or complete or complete (thanks, in part, to the above actions of JFD) but, as the District to the strongest or complete or complete or complete (thanks, in part, to the above actions of JFD) but, as the District to the strongest or complete or comp

#### The Raiding

While JFD says that the people hired away during this trial were not "key" people, this does not make it so, particularly in the face of the uncontradicted testimony referenced on pages.

33-35 of Blonder Tongue's main brief.

Is the numbers game the test of "raiding" as JFD and the District Court have asserted? We think not.

employer, has another employee the right-during litigation and preparation for trial with the first employer -- to hire away such employee who is known, or should have been known, to possess confidential and intimate information vital to the proofs of the trial by the first employer?

Certainly JFD knew or should have known that Schenfeld was the co-inventor of the patent upon which JFD was sued in the counterclaim by Blonder-Tongue; and certainly JFD knew Mr. Balash's involvement and that of Mr. Sesson, as well!

We think the authorities support us (p. 35) that this conduct is of the improper.

#### Mismarking and False Patent Legends and Claims

JFD concedes, (p. 18-21), despite excuses, that it did mismark; but it runs to the shield of the District Court's protective "minimal" effect doctrine.

West of the second

part o lawful that th

We have shown deliberate action (including action as part of the conspiracys involved in all of these acts to restrain lawful competition) at p. 37 of our main brief; and we believe that the decisions in the Kobe, Perfection Mfg., Angel Research, Channel Master, and White Motor, cases quoted on pages 37-39 thereof clearly show the error of the District legal conclusion.

# The Type of Circularizing of the Trade Re Litigation, Hereinvolved That Is

Again JFD tries to consider the issue of improper venue and the like out of its true context and setting in the scheme of advertising and circularizing the trade to dissuade doing business with Blonder-Tongue.

Such dissection begs the point, we believe.

At the bottom of page 23. JFD states that it considers the (JFD big, p 27) BT by Controlled to Panay, Maytag, Gerosa and Robbins cases equoted and cited at p. 41 of our main brief to relate to , We submit that the uncontradicted record referenced on pages 39-41 pestablish those precise kinds of (main brief, p 39-41) facts.

#### The False Advertising

JFD says it was only "puffing" (p. 25).

It also cricises the evidence that Blonder-Tongue was able to muster as to wildly false performance claims in JFD

Carlot of the second of ?

advertising, despite # Losing its to-inventor Schenfeld who had

By

been charged with testing the JFD antennas for testifying in this

suit, but who was hired away by JFD just before the trial, App. 504-5.

evidence that any of its antennas produced anything even resembling these wild "35 db" performance claims (p. 43-4 of our main brief)--

Illinois!\*

JFD, indeed, tries to excuse this by its gratituous hope that it

"is unlikely...that many customers came across or were influenced by these passages".

And it tries to evercome the effect of the Foundation's belated criticism of JFD's false advertising (queted on p. 43, and 44 of our main brief) by asserting, pr 29

A "the Foundation statements it makes are not binding upon JFD (JFD bush p 29)

The damage that was caused Blonder-Tongue by this false advertising, coupled with the patent mismarking, coercion trying of litigation in the papers and press releases, and raiding, was clearly shown (see, for example, the center of page 36, bottom

of 38, center of 40, 44 of our main brief).

<sup>\*</sup> Lately concocted arguments--not supported by any testimony or proofs, of alleged exaggerated claims of Blonder-Tongue (p.28 of JFD brief)--do not even relate to or bear upon the same services was by kind of deliberate false performance numbers spread through JFD's Foundation-approved advertisements to the trade.

## Summary as to Unfair Competition and AntiTrust Counts

We do not understand how this Court can accept JFD's explanation at p. 29, that if the complained of "acts were improper, none of them was intentionally so."

Everything that could be done to restrain Blonder-Tongue's antenna sales program was done and the in every available medium.

and the assertion that no damage was shown is equally not understandable. Not only because of the public interest in unclean hands, misuse and per se antitrust violations (involved in the fraud, mismarking and extension of patents to unpatented items), but the clear summarizes at testimony (referenced on pages 36, 38, 40 and 44 of our main brief as

to actual damage.

## THE BLONDER-SCHENFELD PATENT COUNTERCLAIM

JFD, p. 30, concedes that the District Court

"might have made additional findings of fact"

as required by the Supreme Court in the Graham case and, this Court in the U.S. Gypsum Co. case (p. 45 of our main brief).

JFD tries to modify and supply the deficiencies in the District Court's decision as to prior art references (p. 34-37), file wrapper estoppel (p. 37-39), lack of invention (p. 39-40), inoperatives ness (p. 40), and indefiniteness (p. 41-2). It also purports to deny infringement (p. 44-49).

Clearly, the attempt by JFD <u>in its brief</u> to interpret the page pertinence of complicated technical publications and patents and to push off on this Court the job of

"interpretation of the documents, if this Court wants findings", is contrary to the policy that technical explanation is required in complex patent cases and this must be done in the (spea)

District Court. This, JFD failed to do at the trial.

But even if we were, arguendo, to accept what JFD says

JFD 34-7) the prior art shows (which it does not), it is clear that NK

JFD concedes that no reference teaches the claimed invention. It is allegedly only the question of obviousness in combining the elements said to be individually associated with antennas of a technical (mayor and hadin).

Report No. 52 with rigid insulators of Gross, dipole-half spacing of Valach, impedance adjustment of Kane and Wickersham, standoff mountings of Callaghan, parallel transmission line mountings of Winegard and strain relief constructions of LineLok or Zip, to produce they combination taught by Blonder-Schenfeld claim 5.

We submit, as a matter of law, this necessary \*\*\* of the construction of the construction of the construction of the construction of the many references to anticipate a cooperative working antenna (not an aggregation as in the Male Engineering Co. case), on its face shows unobviousness as a matter of law Minneapolis Honeywell Regulator Company v. Midwestern Instruments Inc. 298 F. 2d 36, 38

(17) (7 Cir., 1962), quoted at p.47 of our (main brief.

Similarly, as a matter of law, we are relying on claim 5

as it issued in the patent, and not any broader or narrower claims

discussed on p. 37-40 of the JFD brief, so that there is no possible \*\*

legal estoppel.

Lastly, none of the Patent Office, Mr. Blonder, Dr. Mayes, or the District Court had differently difficulty in finding a meaning for claim 5 that rendered it entirely and properly descriptive of an operative combination and most clear and definite and supported by the disclosure of the patent, An fact, Mr. Blonder applied the same to the highly operative Blonder-Tongue antenna.

App. 500-2 and earlier, as reproduced in the Addendum, p. 51 of our main brief).

This Court can readily follow this identification of the cooperative elements of the novel combination of claim 5 by referring to this Addendum, and column 2 thereof, which refers to the numbers in the patent itself.

As a matter of law, thus, we feel the presumption of validity has not been rebutted, particularly since the District

Count also found it necessary to include all of the patents cited (allulation by the District Count)

by the Examiner during the prosecution of the application, as of the

why the first

(AM. 838).

same nature as the other citations

(Quote - gitation from earlier draft of lat boinf)

No readly new type of art not considered by the Patent Office is thus readly involved.

We feel, also, that the doctrine of law as to b velidity

is clear that where it is necessary to rely on many many references

( report 2 on leuras, /2 palents)

to build up an alleged anticipation--as both the District Court

and JFD have here tried to do -this is, rather, evidence of invention.

This is as distinguished from reading in non-existent

reliefs that cannot be "flexible" -- concepts having nothing to do with the clear language of the claim and the form the factors.

This leaves the issue of infringement. As to this,

JED Macfaille denying the legal conclusion of infringement, most pointed out

a single element that it does not have that is as specified in the

actual language of claim 5, this is as distinguished from readingin non-existent limitations in the claim, such as "integral" strain

reliefs and reliefs that cannot be "flexible"—concepts having

nothing to do with the clear language of the claim and specification.

De la constant de la

JFD has in no sense at p. 44-49 or elsewhere, demonstrated any error in Mr. Blonder's application of the claim to the JFD structure (App. 500-2, as reproduced in column 3 of the (Addendum on p. 51 of our main brief; (and) JFD (certainly has not) denied in any sense that its antenna operates in the manner of the log periodic antenna of the Blonder-Schenfeld patent.

Thus, while disputeing the conclusion of <u>law</u> JFD does not actually dispute the <u>facts</u> of Addendum I. We believe the conclusion of law as to infringement inexorably follows.

The Foundation, having engaged in the advertising program

of JFD, with responsibility in its license to approve the ads,

App.,745
(reference) has assisted in the advertising for sale of the LPV

VII 8 and other JFD antennas that infrings the Blonder-Schenfeld

when within its name used in the ads to effect persuasion of such

by selling and offering for sale

sales (reference to ad2). Inducing infringement/is, of course,

an act of infringement by the Foundation.

#### Conclusion

We accordingly submit that the Isbell and Mayes et al patents are invalid, not infringed and unenforceable for unclean hands and misuse, as a matter of law, even on the incomplete record of the this case.

fuller

Similarly, we submit that both the overall pattern or a scheme of innumerable acts, found (even on this incomplete record)

other evidence, directed toward dissuading competition with Blonder-

to have existed by the District Court and admitted in uncontraverted

Tongue, and the several acts in and of themselves, santainate constitute unfair competition and violation of the antitrust laws.

Lastly, we submit that, as a matter of law, the legal conclusion of validity and infringement of the Blonder-Schenfeld patent should be drawn, even if JFD's arguments be considered, arguendo, as supplementary to the District Court's erroneous legal conclusion.

Should, however, this Court of Appeals disagree with Wheeler Tongue and the law in both the appealant as to improper application of the law in both the Foundation patent suit and the Blonder-Tongue unfair competition, antitrust and patent counter claims, then justice requires due process for the Appellant to establish a stronger and new record by how and way of approper trial, that it was deprived of in this case.

bith